

Chipsmall Limited consists of a professional team with an average of over 10 year of expertise in the distribution of electronic components. Based in Hongkong, we have already established firm and mutual-benefit business relationships with customers from, Europe, America and south Asia, supplying obsolete and hard-to-find components to meet their specific needs.

With the principle of "Quality Parts, Customers Priority, Honest Operation, and Considerate Service", our business mainly focus on the distribution of electronic components. Line cards we deal with include Microchip, ALPS, ROHM, Xilinx, Pulse, ON, Everlight and Freescale. Main products comprise IC, Modules, Potentiometer, IC Socket, Relay, Connector. Our parts cover such applications as commercial, industrial, and automotives areas.

We are looking forward to setting up business relationship with you and hope to provide you with the best service and solution. Let us make a better world for our industry!



## Contact us

Tel: +86-755-8981 8866 Fax: +86-755-8427 6832

Email & Skype: info@chipsmall.com Web: www.chipsmall.com

Address: A1208, Overseas Decoration Building, #122 Zhenhua RD., Futian, Shenzhen, China














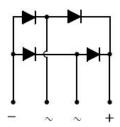
# KBP3005G THRU KBP310G SINGLE PHASE 3.0AMP GLASS PASSIVATED BRIDGE RECTIFIER



#### **Features**

- Glass passivated die construction
- Low forward voltage drop
- High current capability
- High surge current capability
- Plastic material-UL flammability 94V-0
- This is a Pb Free Device
- All SMC parts are traceable to the wafer lot
- · Additional testing can be offered upon request

## **Circuit Diagram**



#### **Mechanical Data**

- Case: KBP, molded plastic
- Terminals: plated leads solderable per MIL-STD-202,
  - Method 208
- Polarity: as marked on case
- Mounting position: Any
- Weight: 1.4gram
- Lead Free: For RoHS / Lead Free Version

#### Maximum Ratings: @T<sub>A</sub>=25°C unless otherwise specified

Single Phase, half wave, 60Hz, resistive or inductive load. For capacitive load, derate current by 20%.

Type number	Symbol	KBP 3005G	KBP 301G	KBP 302G	KBP 304G	KBP 306G	KBP 308G	KBP 310G	Units
Peak Repetitive Reverse Voltage Working Peak Reverse Voltage DC Blocking Voltage	$V_{RRM}$	50	100	200	400	600	800	1000	٧
RMS Reverse Voltage	V <sub>RMS</sub>	35	70	140	280	420	560	700	V
Average Rectified Output Current @ $T_A$ =50 $^{\circ}$ C	Io	I <sub>o</sub> 3.0					А		
Peak forward surge current 8.3ms single half sine-wave superimposed on rated load (JEDEC Method)	I <sub>FSM</sub>	80					Α		

- China Germany Korea Singapore United States
  - http://www.smc-diodes.com sales@ smc-diodes.com •







#### Electrical Characteristics:@TA=25°C unless otherwise specified

Type Number	Symbol	KBP 3005G	KBP 301G	KBP 302G	KBP 304G	KBP 306G	KBP 308G	KBP 310G	Units
Forward Voltage per element * @I <sub>F</sub> =3.0A	VF	1.1				V			
Peak Reverse Current * @T <sub>A</sub> =25°C At Rated DC Blocking Voltage @T <sub>A</sub> =125°C	I <sub>R</sub>	5.0 500					μА		

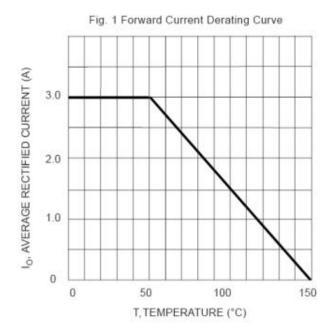
 $<sup>^*</sup>$  Pulse width < 300  $\mu$ s, duty cycle < 2%

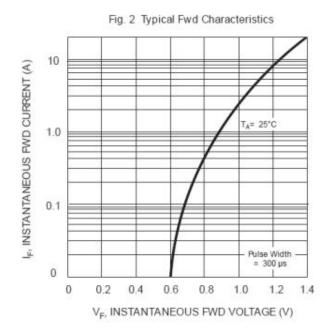
### Thermal-Mechanical Specifications:@TA=25°C unless otherwise specified

Type Number	Symbol	KBP 3005G	KBP 301G	KBP 302G	KBP 304G	KBP 306G	KBP 308G	KBP 310G	Units
Typical Thermal Resistance Junction to Ambient (Note 1)	$R_{\theta JA}$	30						°C/W	
Typical Thermal Resistance Junction to Lead (Note 1)	$R_{ heta JL}$	11							
Junction Temperature	TJ	T <sub>J</sub> -55 to +150					°C		
Storage Temperature Range	T <sub>STG</sub> -55 to +150					°C			

Note: 1. Mounted on glass epoxy PC board with 1.3mm<sup>2</sup> solder pad.

### **Ratings and Characteristics Curves**





- China Germany Korea Singapore United States
  - http://www.smc-diodes.com sales@ smc-diodes.com •







100

Fig. 3 Max Non-Repetitive Peak Fwd Surge Current

Single Half Sine-Wave Pulse Width = 8.3ms (JEDEC Method)

80

70

0

10

10

NUMBER OF CYCLES AT 60 Hz

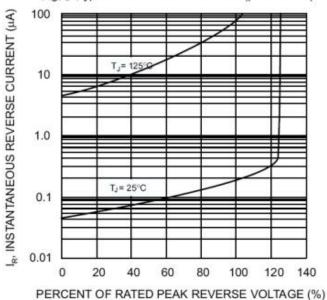
Fig. 4 Typical Junction Capacitance

10

VR, REVERSE VOLTAGE (V)

0

Fig. 5 T ypical Reverse Characteristics (per element)



## **Ordering Information**

Device	Package	Plating	Shipping
KBP3005G THRU KBP310G	KBP(Pb-Free)	Pure Sn	35pcs / tube

For information on tape and reel specifications, including part orientation and tape sizes, please refer to our tape and reel packaging specification.

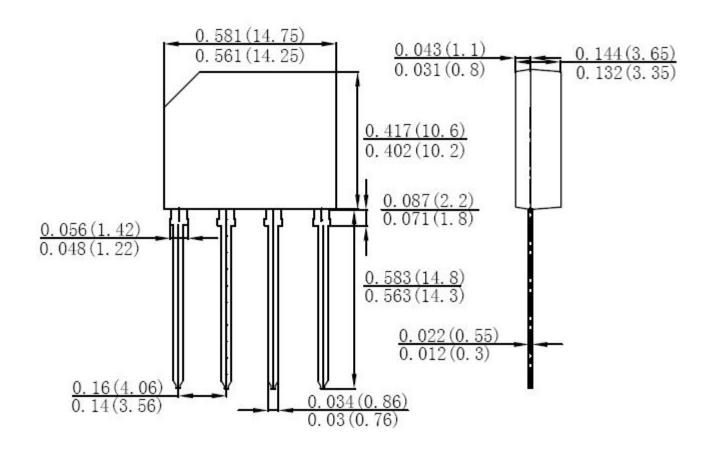
- China Germany Korea Singapore United States
  - http://www.smc-diodes.com sales@ smc-diodes.com •



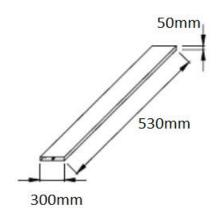




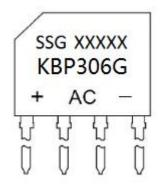
#### **Mechanical Dimensions KBP (Inches/Millimeters)**



## **Tube Specification**



## **Marking Diagram**



Where XXXXX is YYWWL

 SSG
 = SSG

 YY
 = Year

 WW
 = Week

 L
 = Lot Number

 KBP306G
 = Type Number

**Cautions:** Molding resin Epoxy resin UL:94V-0

- China Germany Korea Singapore United States
  - http://www.smc-diodes.com sales@ smc-diodes.com •









#### DISCLAIMER:

- 1- The information given herein, including the specifications and dimensions, is subject to change without prior notice to improve product characteristics. Before ordering, purchasers are advised to contact the SMC Diode Solutions sales department for the latest version of the datasheet(s).
- 2- In cases where extremely high reliability is required (such as use in nuclear power control, aerospace and aviation, traffic equipment, medical equipment, and safety equipment), safety should be ensured by using semiconductor devices that feature assured safety or by means of users' fail-safe precautions or other arrangement.
- 3- In no event shall SMC Diode Solutions be liable for any damages that may result from an accident or any other cause during operation of the user's units according to the datasheet(s). SMC Diode Solution assumes no responsibility for any intellectual property claims or any other problems that may result from applications of information, products or circuits described in the datasheets.
- 4- In no event shall SMC Diode Solutions be liable for any failure in a semiconductor device or any secondary damage resulting from use at a value exceeding the absolute maximum rating.
- 5- No license is granted by the datasheet(s) under any patents or other rights of any third party or SMC Diode Solutions.
- 6- The datasheet(s) may not be reproduced or duplicated, in any form, in whole or part, without the expressed written permission of SMC Diode Solutions.
- 7- The products (technologies) described in the datasheet(s) are not to be provided to any party whose purpose in their application will hinder maintenance of international peace and safety nor are they to be applied to that purpose by their direct purchasers or any third party. When exporting these products (technologies), the necessary procedures are to be taken in accordance with related laws and regulations.