

Chipsmall Limited consists of a professional team with an average of over 10 year of expertise in the distribution of electronic components. Based in Hongkong, we have already established firm and mutual-benefit business relationships with customers from, Europe, America and south Asia, supplying obsolete and hard-to-find components to meet their specific needs.

With the principle of "Quality Parts, Customers Priority, Honest Operation, and Considerate Service", our business mainly focus on the distribution of electronic components. Line cards we deal with include Microchip, ALPS, ROHM, Xilinx, Pulse, ON, Everlight and Freescale. Main products comprise IC, Modules, Potentiometer, IC Socket, Relay, Connector. Our parts cover such applications as commercial, industrial, and automotives areas.

We are looking forward to setting up business relationship with you and hope to provide you with the best service and solution. Let us make a better world for our industry!



# Contact us

Tel: +86-755-8981 8866 Fax: +86-755-8427 6832

Email & Skype: info@chipsmall.com Web: www.chipsmall.com

Address: A1208, Overseas Decoration Building, #122 Zhenhua RD., Futian, Shenzhen, China









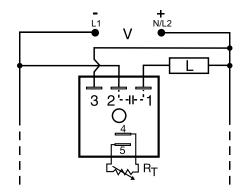
## KSD3 SERIES

### Recycling Flasher





### **Wiring Diagram**



$$\begin{split} V &= Voltage \\ L &= Load \\ R_T &\text{ is used when} \\ external adjustment} &\text{ is ordered.} \end{split}$$

### **Description**

The KSD3 Series Digi-Timer is a cost effective approach for ON/OFF recycling applications. The on time is equal to the off time. An adjustment of the  $\rm R_T$  will change the time delays of both on and off times. This series is designed for general purpose commercial and industrial applications where a small, cost effective, reliable, solid-state timer is required. The factory calibration for fixed time delays is within 5% of the target time delay. The repeat accuracy, under stable conditions, is 0.5% of the selected time delay. This series is designed for popular AC and DC voltages. Time delays of 0.1 seconds to 1000 minutes are available in 6 ranges. The output is rated 1A steady and 10A inrush. The modules are totally solid state and encapsulated to protect the electronic circuitry.

#### Operation (Recycling Flasher - ON Time First)

Upon application of input voltage, the output energizes and the T1, ON time begins. At the end of the ON time, the output de-energizes and the T2 OFF time begins. At the end of the OFF time, the output energizes and the cycle repeats as long as input voltage is applied.

Reset: Removing input voltage resets the output and time delays, and returns the sequence to the ON time.

### Operation (Recycling Flasher - OFF Time First)

Upon application of input voltage, the T2 OFF time begins. At the end of the OFF time, the T1 ON time begins and the load energizes. At the end of the ON time the load de-energizes, and the cycle repeats until input voltage is removed.

Reset: Removing input voltage resets the output and time delays and the sequence to the OFF time.

### **Features & Benefits**

| FEATURES                                 | BENEFITS   |  |  |
|--|--|--|--|
| Microcontroller based                    | Repeat Accuracy + / - 0.5%,<br>+ / -5% time delay accuracy   |  |  |
| Compact, low cost design                 | Allows flexiblility for OEM applications   |  |  |
| 1A Steady solid-state output, 10A inrush | Provides 100 million operations in typical conditions.   |  |  |
| Totally solid state and encapsulated     | No moving parts to arc and wear out over time and encapsulated to protect against shock, vibration, and humidity |  |  |

### **Ordering Information**

| MODEL       | INPUT<br>VOLTAGE | ADJUSTMENT | TIME DELAY | OPERATING<br>SEQUENCE |
|-------------|------------------|------------|------------|-----------------------|
| KSD3120A    | 12VDC            | External   | 0.1 - 10s  | ON time first         |
| KSD3310.1SA | 24VDC            | Fixed      | 0.1s       | ON time first         |
| KSD3415MA   | 120VAC           | Fixed      | 5m         | ON time first         |
| KSD3432A    | 120VAC           | Onboard    | 10 - 1000s | ON time first         |

If you don't find the part you need, call us for a custom product 800-843-8848

#### **Accessories**



### P1004-95, P1004-95-X Versa-Pot

Panel mountable, industrial potentiometer recommended for remote time delay adjustment.



#### P1023-6 Mounting bracket

The 90° orientation of mounting slots makes installation/removal of modules quick and easy.



#### P0700-7 Versa-Knob

Designed for 0.25 in (6.35 mm) shaft of Versa-Pot. Semi-gloss industrial black finish.

### KSD3 SERIES

### **Accessories**



#### P1015-64 (AWG 14/16) **Female Quick Connect**

These 0.25 in. (6.35 mm) female terminals are constructed with an insulator barrel to provide strain relief.



### P1015-18 Quick Connect to Screw Adapter

Screw adapter terminal designed for use with all modules with 0.25 in. (6.35 mm) male quick connect terminals.



#### C103PM (AL) DIN Rail

35 mm aluminum DIN rail available in a 36 in. (91.4 cm) length.

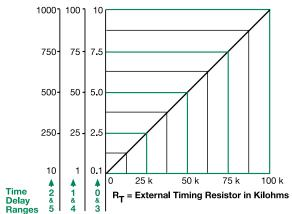


#### P1023-20 DIN Rail Adapter

Allows module to be mounted on a 35 mm DIN type rail with two #10 screws.

### **External Resistance vs. Time Delay**

#### In Secs. or Mins.



#### This chart applies to externally adjustable part numbers.

The time delay is adjustable over the time delay range selected by varying the resistance across the R<sub>T</sub> terminals; as the resistance increases the tie delay increases.

When selecting an external R<sub>T</sub>, add the tolerances of the timer and the R<sub>T</sub> for the full time range adjustment.

**Examples:** 1 to 50 S adjustable time delay, select time delay range 1 and a 50 K ohn  $R_T$ . For 1 to 100 S use a 100 K ohm  $R_T$ .

### **Specifications**

#### **Time Delay**

Range 0.1s - 1000m in 6 adjustable ranges or fixed **Repeat Accuracy** ±0.5% or 20ms, whichever is greater

Solid state

Encapsulated

 $\geq 100~M\Omega$ 

1A steady state, 10A inrush at 60°C

≥ 2000V RMS terminals to mounting surface

DC units are reverse polarity protected

AC ≈ 5mA @ 230VAC; DC ≈ 1mA

 $AC \approx 2.5V @ 1A; DC \approx 1V @ 1A$ 

Negative switching only

Tolerance ( **Factory Calibration**)

 $\leq \pm 5\%$ **Reset Time** ≤ 150ms

Time Delay vs. Temperature ≤ ±10%

& Voltage Input

Voltage 24 or 120VAC; 12 or 24VDC

**Tolerance** +20% AC Line Frequency 50/60 Hz

 $AC \le 2VA$ ;  $DC \le 1W$ **Power Consumption** 

Output

Type **Maximum Load Current** 

**OFF State Leakage Current** 

**Voltage Drop DC** Operation **Protection** 

Circuitry

Dielectric Breakdown

**Insulation Resistance** 

**Polarity** Mechanical

Mounting Surface mount with one #10 (M5 x 0.8) screw

**Dimensions H** 50.8 mm (2"); **W** 50.8 mm (2");

**D** 30.7 mm (1.21")

**Termination** 0.25 in. (6.35 mm) male quick connect

terminals

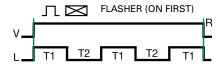
### **Environmental**

Operating/Storage

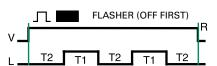
**Temperature**  $-40^{\circ}$  to  $60^{\circ}$ C /  $-40^{\circ}$  to  $85^{\circ}$ C Humidity 95% relative, non-condensing

Weight  $\approx 2.4 \text{ oz } (68 \text{ g})$ 

### **Function Diagrams**



ON time plus OFF time equals one complete flash.



V = Voltage L = Load T1 = ONTime T2 = OFFTime T1 ≅T2 R = Reset