

Chipsmall Limited consists of a professional team with an average of over 10 year of expertise in the distribution of electronic components. Based in Hongkong, we have already established firm and mutual-benefit business relationships with customers from, Europe, America and south Asia, supplying obsolete and hard-to-find components to meet their specific needs.

With the principle of "Quality Parts, Customers Priority, Honest Operation, and Considerate Service", our business mainly focus on the distribution of electronic components. Line cards we deal with include Microchip, ALPS, ROHM, Xilinx, Pulse, ON, Everlight and Freescale. Main products comprise IC, Modules, Potentiometer, IC Socket, Relay, Connector. Our parts cover such applications as commercial, industrial, and automotives areas.

We are looking forward to setting up business relationship with you and hope to provide you with the best service and solution. Let us make a better world for our industry!



# Contact us

Tel: +86-755-8981 8866 Fax: +86-755-8427 6832

Email & Skype: info@chipsmall.com Web: www.chipsmall.com

Address: A1208, Overseas Decoration Building, #122 Zhenhua RD., Futian, Shenzhen, China







# Ambient Light Sensor, Linear Current Output, with Standby Function

# Overview

The LA0152CS is a photo IC for ultra-small package ambient light sensor which has the characteristics of spectral response similar to that of human eyes. It is suitable for applications like mobile phone, laptop computer, PDA, DSC and Camcorder.

#### **Features**

- Smallest OD-CSP package in the world (1.01mm x 1.01mm x thickness: 0.6mm)
- Low variation and Optical Output Current in low temperature fluctuation.
- Integrated Sleep function.
- Low current consumption.

### **Typical Applications**

- Mobile phones and tablets
- Digital still cameras
- Security camera

#### **SPECIFICATION**

#### **ABSOLUTE MAXIMUM RATINGS** at $Ta = 25^{\circ}C$ (Note 1)

Parameter	Symbol	Conditions	Ratings	Unit
Maximum supply voltage	V <sub>CC</sub>		6	V
Operating temperature	Topr		-30 to +85	°C
Storage temperature	Tstg		-40 to +100	°C
1. Stranger expending those listed in the Absolute Maximum Bating table may deman the device. If				

Stresses exceeding those listed in the Absolute Maximum Rating table may damage the device. If any of these limits are exceeded, device functionality should not be assumed, damage may occur and reliability may be affected.

# RECOMMENED OPERATING CONDITIONS AND

**OPERATING VOLTAGE RANGE** at  $Ta = 25^{\circ}C$  (Note 2)

Parameter	Symbol Cond	0 - 1717	Ratings			11-4
		Conditions	min	typ	max	Unit
SW pin low voltage	VI	Sleep mode	0		0.4	V
SW pin high voltage	Vh	Active mode	1.4		V <sub>CC</sub>	٧
SW pin high voltage				O	V <sub>CC</sub>	<u> </u>

Functional operation above the stresses listed in the Recommended Operating Ranges is not implied. Extended exposure to stresses beyond the Recommended Operating Ranges limits may affect device reliability.



ON Semiconductor® www.onsemi.com





ODCSP4 1.01 mm x 1.01 mm

#### **ORDERING INFORMATION**

Ordering Code: LA0152CS-TLM-H

Package ODCSP4 (Pb-Free / Halogen Free)

Shipping (Qty / packing) 5000 / Tape & Reel

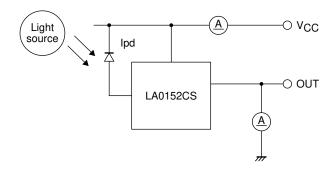
† For information on tape and reel specifications, including part orientation and tape sizes, please refer to our Tape and Reel Packaging Specifications Brochure, BRD8011/D. http://www.onsemi.com/pub\_link/Collateral/BRD8011-D.PDF

# **ELECTRICAL AND OPTICAL CHARACTERISTICS** at Ta = 25 °C, $V_{CC} = 3.3V$ (Note 3)

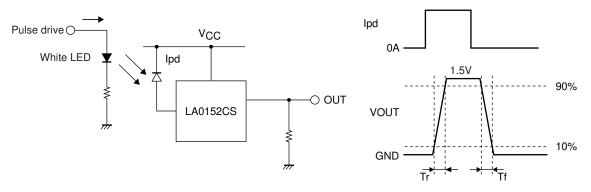
Parameter	Symbol Conditions	O and distance	Ratings			11.2
		min	typ	max	Unit	
Recommended Supply Voltage	V <sub>CC</sub>		2.2	3.3	5.5	V
Current dissipation (Note 4, 6)	Icc	Ev = 1000 lux, $R_L = 5k\Omega$	90	150	210	μΑ
Sleep Current(1) (Note 6)	I <sub>SL</sub> 1	Ev= 0 lux			0.1	μА
Sleep Current(1) (Note 6)	I <sub>SL</sub> 2	Ev= 1000 lux			0.3	μА
Output current (2) (Note 4,6)	I <sub>O</sub> 1	Ev = 100 lx	6	8	10	μА
Output current (2) (Note 4,6)	I <sub>O</sub> 2	Ev = 1000 lx	60	80	100	μА
Dark current (Note 6)	lleak	Ev = 0 lx			0.1	μА
Temperature coefficient (Note 5)	Itc	Ev = 100 lx		0.34		%/°C
Rise time (Note 7)	Tr	Ev = 1000 lx, $R_L = 5k\Omega$		15	40	μS
Fall time (Note 7)	Tf	Ev = 1000 lx, $R_L = 5k\Omega$		150	500	μS
Peak sensitivity wave length (Note 5)	λр			550		nm
Saturation output voltage (Note 4,6)	VO	Ev = 1000 lx, $R_L$ = 150kΩ	3.0	3.2		V

<sup>3.</sup> Product parametric performance is indicated in the Electrical Characteristics for the listed test conditions, unless otherwise noted. Product performance may not be indicated by the Electrical Characteristics if operated under different conditions.

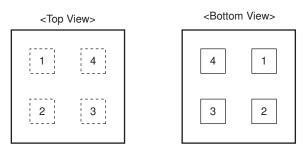
- 4. Measured with the standard light source A. White LED is used instead in the mass production line.
- 5. Design guaranteed item
- 6. Test circuit for measuring current dissipation and output current



7. Measuring method of rise time (Tr) and fall time (Tf)



### **PAD LAYOUT**



Pin No.	Pin Name	Function
1	V <sub>CC</sub>	Power supply
2	EN	Enable
3	GND	Ground
4	OUT	Output

Ball pitch : 0.5mm, Ball size : 0.18mm □

## PAD LAYOUT (Photos)


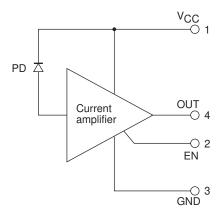


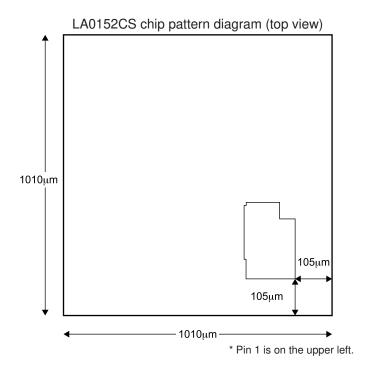
Photo diode. Only this part looks dark on the product.

### **INTRNAL BLOCK DIAGRAM**

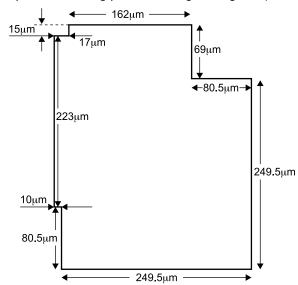


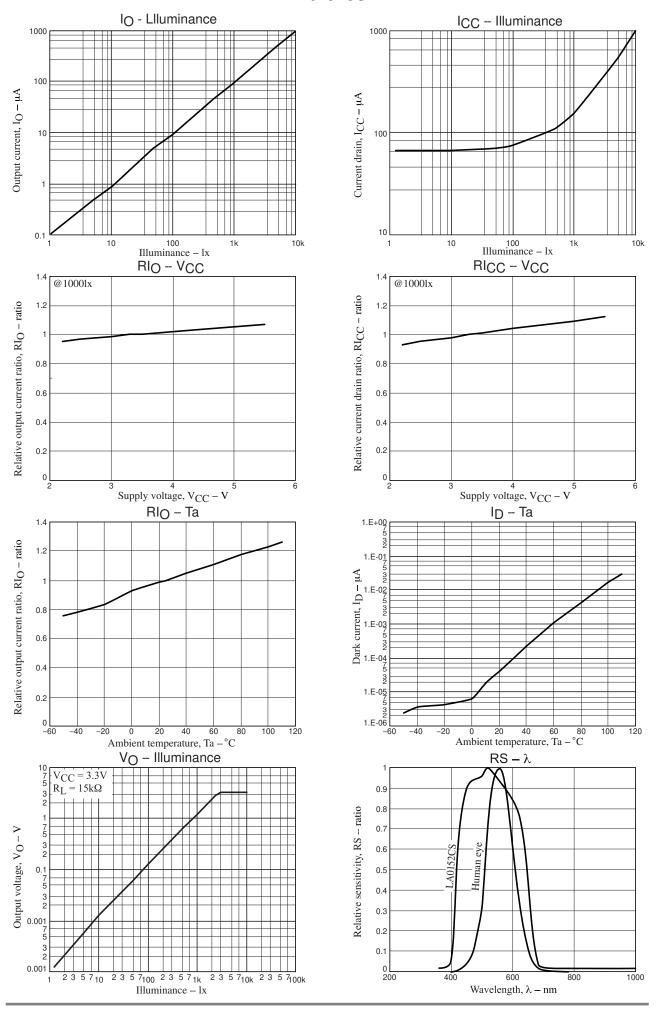
<sup>\*</sup> The photo diode is located in pin 3. Be careful not to mistake the pin 1 mark for the photo diode.

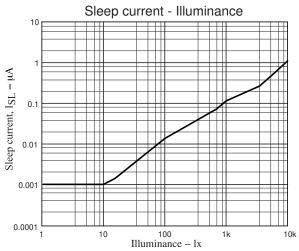
## CHIP PATTERN AND PHOTO-RECEIVING PATTERN DIAGRAMS

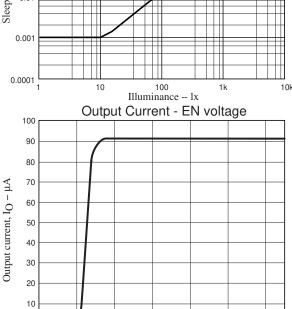


LA0152CS photo-receiving pattern enlarged diagram (effective area)







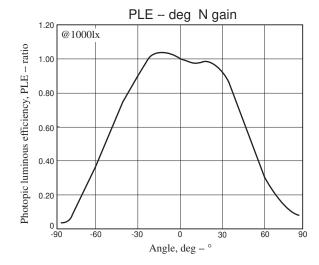


1.5 2 EN voltage , - V 2.5

3

0

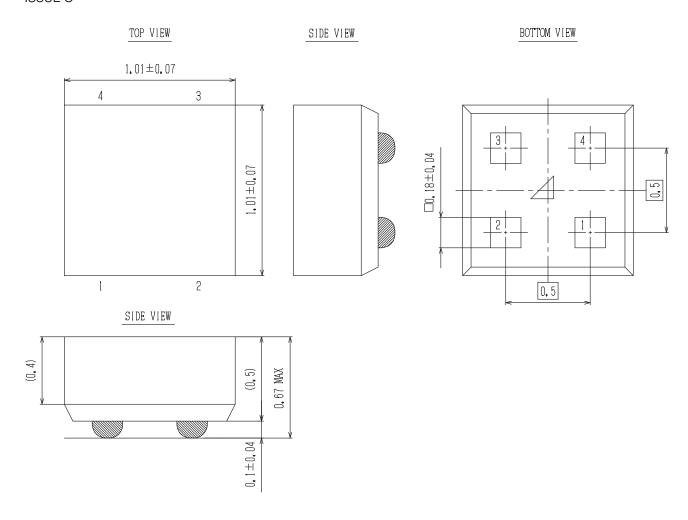
0.5



#### **PACKAGE DIMENSIONS**

unit: mm

ODCSP4 1.01x1.01 CASE 570AC ISSUE O



ON Semiconductor and the ON logo are registered trademarks of Semiconductor Components Industries, LLC (SCILLC) or its subsidiaries in the United States and/or other countries. SCILLC owns the rights to a number of patents, trademarks, copyrights, trade secrets, and other intellectual property. A listing of SCILLC's product/patent coverage may be accessed at www.onsemi.com/site/pdf/Patent-Marking.pdf. SCILLC reserves the right to make changes without further notice to any products herein. SCILLC makes no warranty, representation or guarantee regarding the suitability of its products for any particular purpose, nor does SCILLC assume any liability arising out of the application or use of any product or circuit, and specifically disclaims any and all liability, including without limitation special, consequential or incidental damages. "Typical" parameters which may be provided in SCILLC data sheets and/or specifications can and do vary in different applications and actual performance may vary over time. All operating parameters, including "Typicals" must be validated for each customer application by customer's technical experts. SCILLC does not convey any license under its patent rights nor the rights of others. SCILLC products are not designed, intended, or authorized for use as components in systems intended for surgical implant into the body, or other applications intended to support or sustain life, or for any other application in which the failure of the SCILLC product could create a situation where personal injury or death may occur. Should Buyer purchase or use SCILLC products for any such unintended or unauthorized application, Buyer shall indemnify and hold SCILLC and its officers, employees, subsidiaries, affiliates, and distributors harmless against all claims, costs, damages, and expenses, and reasonable attorney fees arising out of, directly or indirectly, any claim of personal injury or death associated with such unintended or unauthorized use, even if such claim alleges that SCILLC was negligent re