imall

Chipsmall Limited consists of a professional team with an average of over 10 year of expertise in the distribution of electronic components. Based in Hongkong, we have already established firm and mutual-benefit business relationships with customers from, Europe, America and south Asia, supplying obsolete and hard-to-find components to meet their specific needs.

With the principle of "Quality Parts, Customers Priority, Honest Operation, and Considerate Service", our business mainly focus on the distribution of electronic components. Line cards we deal with include Microchip, ALPS, ROHM, Xilinx, Pulse, ON, Everlight and Freescale. Main products comprise IC, Modules, Potentiometer, IC Socket, Relay, Connector. Our parts cover such applications as commercial, industrial, and automotives areas.

We are looking forward to setting up business relationship with you and hope to provide you with the best service and solution. Let us make a better world for our industry!



Contact us

Tel: +86-755-8981 8866 Fax: +86-755-8427 6832 Email & Skype: info@chipsmall.com Web: www.chipsmall.com Address: A1208, Overseas Decoration Building, #122 Zhenhua RD., Futian, Shenzhen, China



LB1205

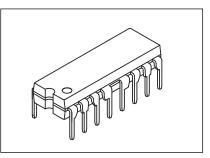
Monolithic Digital IC High-Voltage, Large-Current Darlington Driver



The LB1205 is a 4-unit, high withstand voltage (65V), large-current (1.5A) Darlington driver array with input low active configuration and sync output.

Features

- 4-unit, high withstand voltage design (65V), large-current (1.5A) Darlington driver.
- PNP input type (low active).
- On-chip spark killer diodes.
- On-chip input protection diodes.
- Capable of being driven directly from 5V operated CMOS, TTL.



DIP16F(300mil)

Specifications

Absolute Maximum Ratings at Ta = 25°C

Parameter	Symbol	Conditions	Ratings	Unit
Maximum supply voltage	V _{DD} max		7.0	V
	V _{CC} max		62	V
Output supply voltage	V _O max		65	V
Input supply voltage	V _{IN} max	$V_{IN} \ge GND$	V _{DD} -7.0 to V _{DD} -10.0	V
Output current	I _O max		1.5	А
Spark killer diode forward current	IFS		1.5	А
Allowable power dissipation	Pd max	Independent IC	1.9	W
		Mounted on the recommended PCB	2.6	W
Operating temperature	Topr		-20 to +75	°C
Storage temperature	Tstg		-55 to +150	°C

Stresses exceeding those listed in the Maximum Ratings table may damage the device. If any of these limits are exceeded, device functionality should not be assumed, damage may occur and reliability may be affected.

Allowable Operating Conditions at Ta = 25°C

Parameter	Symbol	Conditions	Ratings	Unit
Supply voltage range	V _{DD}		3.5 to 7.0	V
Input "ON" level voltage	V _{IN} on	$V_{IN} \ge GND, I_O = 1.0A$	V _{DD} -7.0 to V _{DD} -2.6	V
Input "OFF" level voltage	V _{IN} off	$I_O \leq 30 \mu A$	V _{DD} -0.3 to V _{DD} +10.0	V

Functional operation above the stresses listed in the Recommended Operating Ranges is not implied. Extended exposure to stresses beyond the Recommended Operating Ranges limits may affect device reliability.

ORDERING INFORMATION

See detailed ordering and shipping information on page 4 of this data sheet.



Electrical C	Characteristics	at $Ta = 25$	$^{\circ}C, V_{DD} = 5V$
---------------------	-----------------	--------------	--------------------------

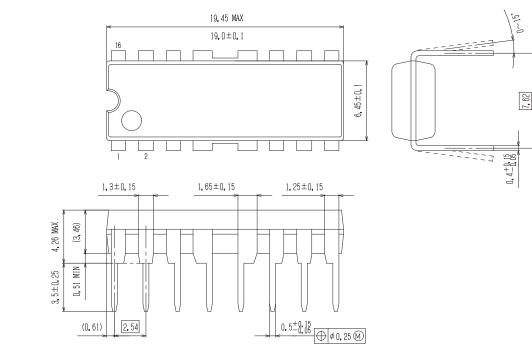
Parameter	Symbol	Conditions		Ratings		
			min	typ	max	Unit
Output saturation voltage	V _O sat1	$V_{IN} = V_{DD}$ -5.0V, I _O = 0.5A			1.2	V
	V _O sat2	$V_{IN} = V_{DD}$ -5.0V, $I_{O} = 1.0A$			1.5	V
	V _O sat3	$V_{IN} = V_{DD}$ -5.0V, I _O = 1.5A			2.0	V
Output sustain voltage	V _O sus	I _O = 100mA	65			V
Input current	I _{IN}	$V_{DD} = 7.0V, V_{IN} = V_{DD} - 7.0V$			1.0	mA
Spark killer diode forward voltage	V _{FS}	I _{FS} = 1.5A			3.0	V
Spark killer diode reverse current	I _{RS}	$V_{CC} = 62V, V_O = 0V$			30	μA

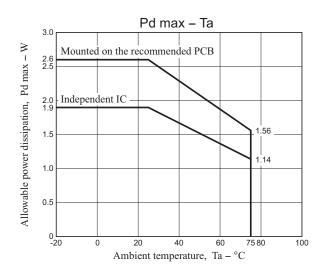
Product parametric performance is indicated in the Electrical Characteristics for the listed test conditions, unless otherwise noted. Product performance may not be indicated by the Electrical Characteristics if operated under different conditions.

Package Dimensions

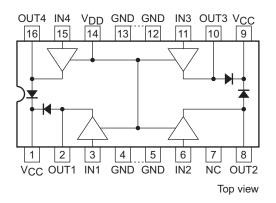
unit : mm





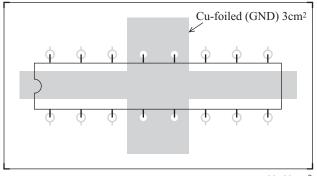


Pin Assignment



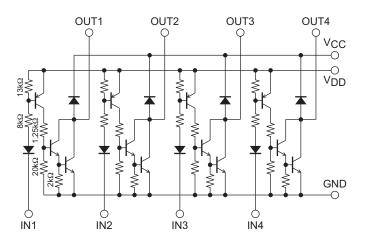
Note: V_{CC} (pins 1 and 9) is shorted internally.

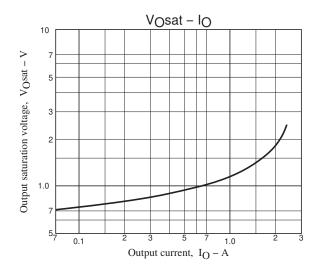
Recommended PCB





Equivalent Circuit





ORDERING INFORMATION

Device	Package	Shipping (Qty / Packing)
LB1205-E	DIP16F(300mil) (Pb-Free / Halogen Free)	25 / Fan-Fold
LB1205-L-E	DIP16F(300mil) (Pb-Free / Halogen Free)	25 / Fan-Fold
LB1205L-E	DIP16F(300mil) (Pb-Free / Halogen Free)	25 / Fan-Fold
LB1205Z-E	DIP16F(300mil) (Pb-Free / Halogen Free)	25 / Fan-Fold

ON Semiconductor and the ON logo are registered trademarks of Semiconductor Components Industries, LLC (SCILLC). SCILLC owns the rights to a number of patents, trademarks, copyrights, trade secrets, and other intellectual property. A listing of SCILLC's product/patent coverage may be accessed at www.onsemi.com/site/pdf/Patent-Marking.pdf. SCILLC reserves the right to make changes without further notice to any products herein. SCILLC makes no warranty, representation or guarantee regarding the suitability of its products for any particular purpose, nor does SCILLC assume any liability arising out of the application or use of any product or circuit, and specifically disclaims any and all liability, including without limitation special, consequential or incidental damages. "Typical" parameters which may be provided in SCILLC data sheets and/or specifications can and do vary in different applications and actual performance may vary over time. All operating parameters, including "Typicals" must be validated for each customer application by customer's technical experts. SCILLC does not convey any license under its patent rights nor the rights of others. SCILLC products are not designed, intended, or authorized for use as components in systems intended for surgical implant into the body, or other applications intended to support or sustain life, or for any other application in which the failure of the SCILLC product create a situation where personal injury or death may occur. Should Buyer purchase or use SCILLC products for any such unintended or unauthorized application, Buyer shall indemnify and hold SCILLC and its officers, employees, subsidiaries, affiliates, and distributors harmless against all claims, costs, damages, and expenses, and reasonable attorney fees arising out of, directly or indirectly, any claim of personal injury or deatth associated with such unintended or unauthorized use, even if such claim alleges that SCILLC was negligent regarding the design or manufacture of the part. SCILLC is an Equal Opp