

Chipsmall Limited consists of a professional team with an average of over 10 year of expertise in the distribution of electronic components. Based in Hongkong, we have already established firm and mutual-benefit business relationships with customers from, Europe, America and south Asia, supplying obsolete and hard-to-find components to meet their specific needs.

With the principle of "Quality Parts, Customers Priority, Honest Operation, and Considerate Service", our business mainly focus on the distribution of electronic components. Line cards we deal with include Microchip, ALPS, ROHM, Xilinx, Pulse, ON, Everlight and Freescale. Main products comprise IC, Modules, Potentiometer, IC Socket, Relay, Connector. Our parts cover such applications as commercial, industrial, and automotives areas.

We are looking forward to setting up business relationship with you and hope to provide you with the best service and solution. Let us make a better world for our industry!



Contact us

Tel: +86-755-8981 8866 Fax: +86-755-8427 6832

Email & Skype: info@chipsmall.com Web: www.chipsmall.com

Address: A1208, Overseas Decoration Building, #122 Zhenhua RD., Futian, Shenzhen, China







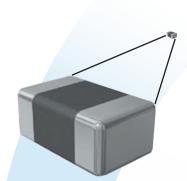




Innovative **Technology** for a **Connected** World



Ferrite Chip Beads



Laird Technologies has broadened its Ferrite Chip Bead product offering by adding the smaller EIA 0201 (Metric 0603) version to the existing EIA 0402 \sim 3312 (Metric 1005 \sim 8531) product family. The smaller foot-print makes this chip bead ideal for miniature and portable electronic system devices. The new LI0201 series is an ultra-compact, monolithic EMI suppression chip designed for digital signal lines. It offers space efficiency with superior EMI noise filtering over a wide frequency range of low to several hundred MHz for broad-band signal interfaces, up to GHz ranges for high-frequency signal lines.

FEATURES

- Rugged monolithic construction
- Smaller foot-print: 0.6 mm x 0.3 mm x 0.3 mm
- Superior impedance vs. frequency characteristics with low DCR
- EMI noise suppression for high frequency and broad-band signal lines
- Lead free and RoHS compliant

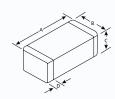
MARKETS

- Advanced hand-held devices
- Cellular phones
- Bluetooth headsets
- PDAs
- GPS
- MP3 players
- Digital camcorders and cameras

ELECTRICAL PROPERTIES

			IMPEDA	NCE (Ω)		PEAK IMI	PEDANCE		
Part Number	Metric Package Size	25 MHz	100 MHz	500 MHz	1 GHz	Frequency Impedance (MHz) (Ω)		DCR Max (Ω)	Current Rating (mA)
LI0201C330R-10	0603	7	33	113	153	1646	171	0.5	300
LI0201C560R-10	0603	11	56	186	252	1347	268	0.6	300
LI0201B800R-10	0603	31	80	195	224	978	225	0.8	200
LI0201C800R-10	0603	18	80	335	428	903	434	0.6	300
LI0201E800R-10	0603	41	80	119	116	605	120	0.5	500
LI0201B121R-10	0603	39	120	247	269	800	275	0.8	200
LI0201C121R-10	0603	59	120	189	182	630	190	0.7	300
LI0201B241R-10	0603	81	240	586	321	390	619	1	200

MECHANICAL DIMENSIONS



Metric (EIA) Pkg Size	A mm (inch)	B mm (inch)	C mm (inch)	D mm (inch)
0603	0.60	0.30	0.30	0.15
(0201)	(.024)	(.012)	(.012)	(.006)



G	H	L
mm	mm	mm
(inch)	(inch)	(inch)
0.25	0.32	0.69
(.010)	(.013)	(.027)

global solutions: local support ™

Americas: +1 800 634.2673

+1 423 308.1690

Europe: +49 8031.2460.0 Asia: +86 755.2714.1166

www.lairdtech.com





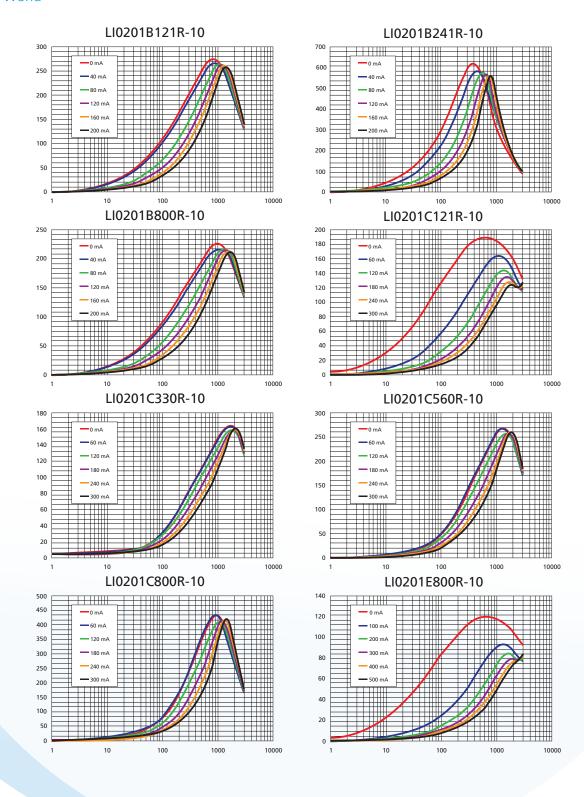




Innovative **Technology** for a **Connected** World

LI0201

Ferrite Chip Beads













LI0201 Ferrite Chip Beads Competitor Cross-Reference

COMPETITORS			LAIRD TECHNOLOGIES		IMPEDANCE (Ω)			PEAK IM			
Murata	TDK	Taiyo Yuden	Part Number	25MHz	100MHz	500MHz	1GHz	Frequency (MHz)	Impedance (Ω)	DCR Max	Current Rating
BLM03PG330SN1	MMZ0603D330C	BK0603HS330 BK0603LL330	LI0201C330R-10	7	33	113	153	1646	171	0.5	300
	MMZ0603D560C	BK0603LL560	LI0201C560R-10	11	56	186	252	1347	268	0.6	300
		MZ0603S800C MZ0603D800C BK0603HS800	LI0201B800R-10	31	80	195	224	978	225	0.8	200
BLM03AG800SN1			LI0201C800R-10	18	80	335	428	903	434	0.6	300
	WIIWIZOOOSDOOGC		LI0201E800R-10	41	80	119	116	605	120	0.5	500
BLM03BB121SN1	MMZ0603S121C	BK0603HS121	LI0201B121R-10	39	120	247	269	800	275	0.8	200
BLM03BD121SN1 BLM03AG121SN1		BK0603HM121 BK0603LL121	LI0201C121R-10	59	120	189	182	630	190	0.7	300
BLM03BD241SN1 BLM03AG241SN1	MMZ0603S241C MMZ0603Y241C	BK0603HS241 BK0603HM241	LI0201B241R-10	81	240	586	321	390	619	1	200









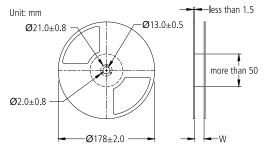


Innovative **Technology** for a **Connected** World

LI0201 Ferrite Chip Beads

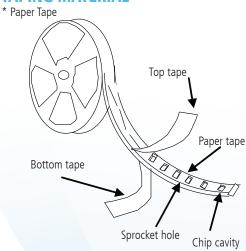
Packaging Specifications

REEL DIMENSION



Туре	W [mm]
0201	9.0 ±0.3

TAPING MATERIAL

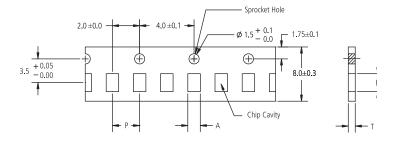


STANDARD QUANTITY

Type	QTY (PCS)
0201	15,000

TAPING DIMENSION 8mm wide

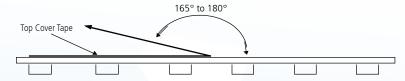
* Paper Tape unit:mm



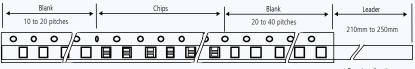
Product	Product Type		В	Р	T(max.)	
Chip Bead	0201	0.38 ±0.02	0.68 ± 0.02	2.0 ±0.05	0.44	

TOP TAPE STRENGTH

* The force for tearing off top tape is 20 to 70 grams in the arrow direction.



LEADER AND BLANK PORTION



Drawing direction

global solutions: local support ™

Americas: +1 800 634.2673

+1 423 308.1690

Europe: +49 8031.2460.0 Asia: +86 755.2714.1166

www.lairdtech.com

SIP-SPEC-0201 1008

Any information furnished by Laird Technologies and its agents is believed to be accurate and reliable. Responsibility for the use and application of Laird Technologies materials rests with the end user since Laird Technologies and its agents cannot be aware of all potential uses. Laird Technologies makes no warranties as to the fitness, merchantability or suitability of any Laird Technologies that products or products for any specific or opereal uses. Laird Technologies makes no warranties as to the fitness, quential damages of any kind. All Laird Technologies by the control of the products are sold pursuant to the Laird Technologies domestic terms and conditions of sale in effect from time to time, a copy of which will be furnished upon request. For further information please visit our website at vwww.lairdtech.com Alternatively contact; sales@lairdtech.com. Bluetooth' is trademark owned by Bluetooth SIG, Inc., USA and licensed to Laird Technologies.

® 2008 All Rights Reserved. Laird Technologies is a registered trademark of Laird Technologies, Inc.





^{*} The pitch holes shift within ± 0.3 mm for cumulative 10 pitches