imall

Chipsmall Limited consists of a professional team with an average of over 10 year of expertise in the distribution of electronic components. Based in Hongkong, we have already established firm and mutual-benefit business relationships with customers from, Europe, America and south Asia, supplying obsolete and hard-to-find components to meet their specific needs.

With the principle of "Quality Parts, Customers Priority, Honest Operation, and Considerate Service", our business mainly focus on the distribution of electronic components. Line cards we deal with include Microchip, ALPS, ROHM, Xilinx, Pulse, ON, Everlight and Freescale. Main products comprise IC, Modules, Potentiometer, IC Socket, Relay, Connector. Our parts cover such applications as commercial, industrial, and automotives areas.

We are looking forward to setting up business relationship with you and hope to provide you with the best service and solution. Let us make a better world for our industry!



Contact us

Tel: +86-755-8981 8866 Fax: +86-755-8427 6832 Email & Skype: info@chipsmall.com Web: www.chipsmall.com Address: A1208, Overseas Decoration Building, #122 Zhenhua RD., Futian, Shenzhen, China





Surge Protection Module LED Lighting Surge Protection Module > LSP05G

LSP05G Module Series



Agency Approvals				
Agency	Standard	Agency File Number		
c AL 'us	UL1449+ for 120V, 240V, 277V Only	E320116		
IECEE Sõneme	IEC 61643-11++	NL-37684 and NL-40516		

+ = For 120V, 240V and 277V

++ = For 240V and 277V, respectively

Applications

- Outdoor and Commercial LED Lighting
- Roadway lighting
- Traffic lighting
- Digital signage
- Wall wash lighting

Additional Information







Parking garage lighting

Flood lighting

Tunnel lighting

Street lighting

Samples

Description

Littelfuse's LSP05G thermally protected Surge Protective Device is a self-protected device specially designed to be used in outdoor and commercial LED lighting fixtures for transient overvoltage protection. It has been developed with Littelfuse's thermally protected varistor technology. Its built-in thermal disconnect function provides additional protection to prevent catastrophic failure and fire hazard even under extreme circumstances of varistor end-of-life or sustaining over voltage conditions. It also provides high line-to-earth/ ground resistance, facilitating faster production line testing.

LSP05G series connected option allows clear indication of thermal fault protection by disconnecting power to luminaire, thereby signaling SPD module replacement. The LSP05G Surge Protective Device facilitates customer's product compliance to IEEE C62.41.2 Location Category C Low ANSI C136.2 and US Dept. of Energy MSSLC Model Spec.

Features

- Maximum Discharge Current (I_{max}) 10kA, 8/20µs
- Meets ANSI C136.2 Enhanced Level 10kV/5kA, IEEE C62.41.2 Location Category C Low Exposure and US Dept. of Energy MSSLC Model Spec.
- Thermally Protected
 Varistor technology
- Parallel and Series Connected SPD Options
- IP66 Water-proof and Dust-proof
- UL1449 Recognized (120Vac, 240Vac and 277Vac only)
- Series- connected option for 240V and 277V is IEC 61643-11 Test Class II and EN 61643-11 Type 2 compliant.

 IEC CB Scheme Certificate NL-37684 available for 240V and NL-40516 for 277V

RoHS C FL US CE

- Compact form factor with mounting tabs
- 240Vac and 277Vac are CE compliant and available for Class I and Class II installation based on IEC luminaire protection classes
- Series connected

 Varistor thermal protection indication by removal of power to luminaire
- High line-to-earth/ ground resistance
- RohS compliant

Absolute Maximum Ratings

	LSP05G Series	Units
Continous:		
Max AC Voltage Range (V _{M(AC)RMS})	150 to 510	V
Continuous Current	5	А
Transient:		
Maximum Discharge Current, 8/20µs Waveform (I _{max})	10,000	А
Nominal Discharge Current, 8/20µs Waveform (In)	5,000	А
Operating Ambient Temperature Range (T _A)	-45 to +85	°C
Storage Temperature Range (T _{STG})	-45 to +90	°C
Isolation Voltage Capability (When the thermal disconnect opens)	600	V
Insulation Resistance	>1,000	MΩ

CAUTION: Stresses above those listed in "Absolute Maximum Ratings" may cause permanent damage to the device. This is a stress only rating and operation of the device at these or any other conditions above those indicated in the operational sections of this specification is not implied.



LSP05G Series Device Ratings & Specifications

Part Number	Operating Voltage (VAC)	MCOV/Uc ¹ (VAC)	Maximum Discharge Current ² I _{max} (A)	Nominal Discharge Current ³ I _n (A)	Typical MLV⁴ (V)	Typical U _p ⁵ (V)	Safety Compliance	
							IEC/EN 61643-11 ^{6 & 7}	UL1449
LSP05G120*	120	150	10,000	5,000	L-N:600 L-G:1410 N-G:1410	L-N:700 L-G:1600 N-G:1600		x
LSP05G240*	240	275	10,000	5,000	L-N:970 L-G:1410 N-G:1410	L-N:1100 L-G:1600 N-G:1600	х	x
LSP05G277*	277	320	10,000	5,000	L-N: 1130 L-G: 1410 N-G:1410	L-N: 1200 L-G: 1600 N-G:1600	Х	X
LSP05G347*	347	420	10,000	5,000	L-N: 1530 L-G: 1550 N-G: 1410	L-N: 1600 L-G: 1700 N-G: 1600		
LSP05G480*	480	510	10,000	5,000	L-N: 1800 L-G: 1900 N-G: 1410	L-N: 2100 L-G: 2000 N-G: 1600		
LSP05G480*H [†]	480	510	10,000	5,000	L-N: 1800 L-G: 3090 N-G: 3090	L-N: 2100 L-G: 3700 N-G: 3700		

* = S or P

† with 1500Vac Hi-Pot withstand capability in common mode (L-G and N-G)

Glossary:

1. MCOV/U_c: Maximum Continuous Operating Voltage - maximum r.m.s. voltage that could be continuously applied to the SPD.

2. Maximum Discharge Current I_{max} (A): The maximum discharge current is a measure of the SPDs maximum capability; single impulse of discharge current uses the 8/20µs current waveform.

Nominal Discharge Current In (A): The nominal discharge current is a measure of the SPDs endurance capability; 15 impulses of discharge current uses the 8/20µs current waveform.
 MLV: UL1449 Measured limiting voltage; the highest value of residual voltage measurements during the application of impulses of 8/20µs nominal discharge current (In); an average voltage value of 15 impulses

5. U_p: IEC 61643-11 Voltage protection level; the highest value of residual voltage measurements during the application of impulses of 8/20µs nominal discharge current (I_p); a rounding voltage value of maximum measurement.

6. Series module used in parallel connection for indication circuit connection.

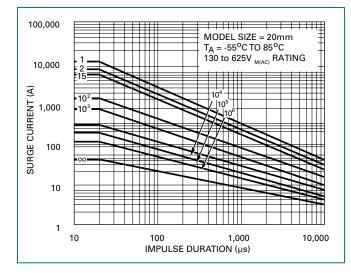
7. LSP05G240S & LSP05G277S are certified by DEKRA with below IEC 61643-11 specifications

LSP05G240S Specification	Parameter	Value	Unit	Condition
Temporary overvoltage TOV	U _T	337	V	LV system fault 255 V x 1.32 at $t_T = 5$ s, TN power grid
Temporary overvoltage TOV	U _T	442	V	LV system fault 255 V x 1.732 at $t_T = 120$ min, TN power grid
Power grids		TN		
Backup fuse		16	A	max., gG fuse
End of life indication		yes		Optical, light ON: SPD is functional Light OFF: SPD has reached end-of-life
Max earth leakage current at Uc		50	μA	Max. rms, to GND
LSP05G277S Specification	Parameter	Value	Unit	Condition
Temporary overvoltage TOV	UT	403	V	LV system fault 305 V x 1.32 at t_{T} = 5 s, TN power grid
Temporary overvoltage TOV	U _T	529	V	LV system fault 305 V x 1.732 at $t_T = 120$ min, TN power grid
Power grids		TN		
Backup fuse		20	А	max., gG fuse
End of life indication		yes		Optical, light ON: SPD is functional Light OFF: SPD has reached end-of-life



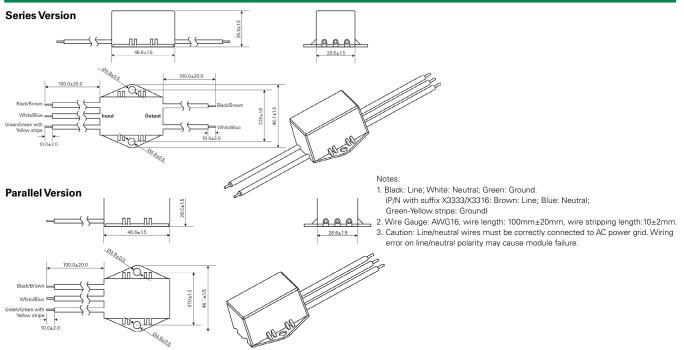
Surge Protection Module LED Lighting Surge Protection Module > LSP05G

Repetitive Surge Capability



Pulse Rating (8x20µSec)			
Strikes	Surge		
1	10,000A		
2	7,000A		
15	5,000A		
100	1,500A		
1,000	700A		

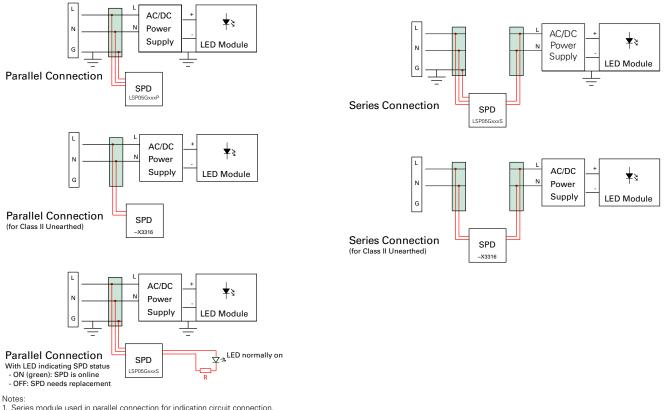
Dimensions





Surge Protection Module LED Lighting Surge Protection Module > LSP05G

Application/Installation Schematic



Series module used in parallel connection for indication circuit connection
 LED indicator and associated circuitry are not included in the module.

Black wire is AC line voltage (hot); white wire is AC neutral voltage.

Black wire is Ac line voltage (not), while wire is Ac neutral Black wire voltage is cut off when SPD needs replacement.

5. R is current limiting resistor; it resistance/wattage is determined by AC line voltage and desired current driving LED. Example: AC line voltage 240V, LED: 1.6mA, resistor:150Kohm/0.5W.

Part Numbering System LSP 05G 120 P N H Xxxxx Littelfuse Surge Protection Module Other Options: X3333: with GND wire connection, available for 240Vac and 277Vac rating with 5kA (Nominal Discharge Current) CE Marking for Class I Wire Color: Line: Brown, Neutral: Blue, Ground/P: Green with yellow stripe **Operating Voltage** P: Parallel connection S: Series connection X3316: without GND wire connection. available for 240Vac and 277Vac rating with CE Marking for Class II Blank: Waterproof IP66 unearthed luminaire installation N: Non-waterproof Wire Color: Line: Brown, Neutral: Blue Blank: No Hi-Pot withstand capability in X3379: Input wire length: common mode H: With 1500Vac Hi-Pot withstand 110mm +/-10mm, output wire length: 210mm+/-10mm capability in common mode (L-G and N-G) Product is CE Marked for Class I earthed Luminaire installation and Class II unearthed Luminaire installation (if earth connection is not utilized).