# imall

Chipsmall Limited consists of a professional team with an average of over 10 year of expertise in the distribution of electronic components. Based in Hongkong, we have already established firm and mutual-benefit business relationships with customers from, Europe, America and south Asia, supplying obsolete and hard-to-find components to meet their specific needs.

With the principle of "Quality Parts, Customers Priority, Honest Operation, and Considerate Service", our business mainly focus on the distribution of electronic components. Line cards we deal with include Microchip, ALPS, ROHM, Xilinx, Pulse, ON, Everlight and Freescale. Main products comprise IC, Modules, Potentiometer, IC Socket, Relay, Connector. Our parts cover such applications as commercial, industrial, and automotives areas.

We are looking forward to setting up business relationship with you and hope to provide you with the best service and solution. Let us make a better world for our industry!




## Contact us

Tel: +86-755-8981 8866 Fax: +86-755-8427 6832 Email & Skype: info@chipsmall.com Web: www.chipsmall.com Address: A1208, Overseas Decoration Building, #122 Zhenhua RD., Futian, Shenzhen, China





#### LSP10GIHP Module Series



#### **Agency Approvals**

Agency	Standard	Agency File Number
c <b>RN</b> us	UL 1449	E320116
	IEC 61643-11+	NL-41291
KEMA	EN 61643-11+	3187362.01

+ = For 120V - 277V Only

Additional Information					

Datasheet

## Resources



#### Description

The Littelfuse LSP10GIHP thermally protected Surge Protective Device is a self-protected device which is specially designed to be used in outdoor and commercial LED lighting fixtures for transient overvoltage protection. It is constructed with Littelfuse thermally protected varistor technology. Its built-in thermal disconnect function provides additional protection to prevent catastrophic failure and fire hazard even under the extreme circumstances of varistor end-of-life or sustaining over voltage conditions.

Rohs CANUS KEWA 🔤

The LSP10GIHP provides coordinated surge protection with more LED drivers than other SPDs due to its exceptionally low Measured Limiting Voltage (MLV) and Voltage Protection Level (U<sub>p</sub>). This lower clamping voltage can also help to extend the life-time of the luminaire. It also features a built-in LED indicator that notifies when replacement of the module is needed.

#### **Features**

- Suitable for use in luminaire with Class I or Class II installations\*
- Low MLV and  $U_{p}$
- Built-in LED Indication, saves maintenance time by identifying replacement need
- Thermally Protected
- Double insulation cable wire •
- 20kA Maximum Discharge Current (I<sub>max</sub>), 8/20µs •
- Meets ANSI C82.77-5-2015: Location C High
- Meets ANSI C136.2-2015: Extreme Level
- Meets IEEE C62.41.2: Location Category C High
- Meets US Dept. of Energy MSSSLC Model Spec.
- High line-to-earth/ground resistance
- IP66 Dust-tight and water resistant
- Series connected
- UL 1449 and IEC 61643-11/EN 61643-11 recognized\*
- **RoHS** compliant
- See Part Numbering System for exact details of voltages available for Class I and Class II installations and Device Ratings and Specification table for voltage specific approvals.

#### Applications

- Outdoor and Commercial LED Lighting ٠
- Roadway lighting
- Traffic lighting
- Digital signage •
- Wall wash lighting
- Parking garage/lot lighting
- Flood lighting
- **Tunnel lighting**
- Street lighting



#### **Absolute Maximum Ratings**

For ratings of individual members of a series, see Device Ratings and Specifications chart				
	LSP10GIHP Series	Units		
Continuous:				
Steady State Applied Voltage:				
Max AC Voltage Range (V <sub>MIACIRMS</sub> )	150 to 510	V		
Continuous Current	5	A		
Transient:				
Maximum Discharge Current, 8/20µs Waveform (I <sub>max</sub> )	20,000	A		
Nominal Discharge Current, 8/20µs Waveform (In)	10,000	A		
Operating Ambient Temperature Range (T <sub>A</sub> )	-45 to +75	°C		
Storage Temperature Range (T <sub>STG</sub> )	-45 to +85	°C		
Isolation Voltage Capability (When the thermal disconnect opens)	600	V		
Insulation Resistance	>1,000	MΩ		

CAUTION: Stresses above those listed in 'Absolute Maximum Ratings' may cause permanent damage to the device. This is a stress only rating and operation of the device at these or any other conditions above those indicated in the operational sections of this specification is not implied.

#### LSP10GIHP Series Device Ratings and Specifications

	Operating		Maximum	Nominal Discharge		Up ⁵ (V)	Safety Compliance	
Part Number	Voltage (VAC)	MCOV/Uc <sup>1</sup> (VAC)	Discharge Current <sup>2</sup> I <sub>max</sub> (A)	Current <sup>3</sup> I <sub>n</sub> (A)	MLV 4 (V)		IEC/EN 61643-11	UL1449
LSP10GIHP277S	120-277	320	20,000	10,000	L-N: 810 L-G: 1560 N-G: 1570	L-N: 1000 L-G/PE: 3800 N-G/PE: 2900	х	x
LSP10GIHP480S	347-480	510	20,000	10,000	L-N: 1400 L-G: 1560 N-G: 1570		_	x

#### Glossary:

1. MCOV/U<sub>c</sub>: Maximum Continuous Operating Voltage - maximum r.m.s. voltage that could be continuously applied to the SPD.

2. Maximum Discharge Current I<sub>max</sub> (A): The maximum discharge current is a measure of the SPDs maximum capability; single impulse of discharge current uses the 8/20µs current waveform. All Devices pass maximum discharge current with possible, safe opening of thermal disconnect.

3. Nominal Discharge Current In (A): The nominal discharge current is a measure of the SPDs endurance capability; 15 impulses of discharge current uses the 8/20µs current waveform. 4. MLV: UL1449 Measured limiting voltage; the highest value of residual voltage measurements during the application of impulses of 8/20µs nominal discharge current (In);

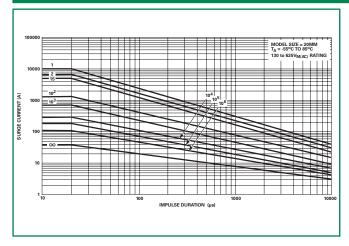
4. MLV: OL 1449 Measured limiting voltage, the highest value of residual voltage measurements during the application of impulses of 8/20ps nominal discharge current (m); an average voltage value of 15 impulses.

5. Up: IEC 61643-11 Voltage protection level; the highest value of residual voltage measurements during the application of impulses of 8/20µs nominal discharge current (In); a rounding voltage value of maximum measurement.

Specification	Value	Condition		
	120-277V			
Temporary Overvoltage (V) TOV UT @ $t_{T} = 5 s$	403	LV System Fault for TN Power Grid		
Temporary Overvoltage (V) TOV UT @ $t_T = 120$ min	529	LV System Fault for TN Power Grid		
Power grids	TN			
Backup fuse (A)	21	Maximum gG Fuse		
End of life indication	Yes	Optical Light ON: SPD is functional Light OFF: SPD has reached end-of-life		
Max earth leakage current at Uc (µA)	50			
IEC 61643-11 Test Classification	Test Class II and III			
EN 61643-11 Type Classification	Type 2 and 3			
UL 1449 Type	4CA			



#### **Repetitive Surge Capability**

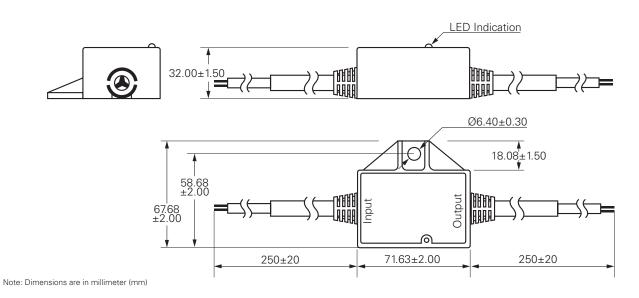


Pulse Rating (8x20µSec)				
Strikes	Surge			
1	20,000A			
2	15,000A			
15	10,000A			
100	3,000A			
1,000	1,600A			
1,0000	650A			
1,00,000	400A			
1,000,000	240A			

#### LSP10GIHP Series Wire Specification

Part Number Extension	Length	Diameter	Double Insulation	Installation Class	Color
X3333	250mm ± 20mm	1mm <sup>2</sup>	Yes	I	L - Brown N - Blue G/PE - Green with Yellow stripe
X3316	250mm ± 20mm	1mm <sup>2</sup>	Yes		L - Brown N - Blue
None	250mm ± 20mm	16AWG	Yes		L - Black N - White G - Green

#### Dimensions

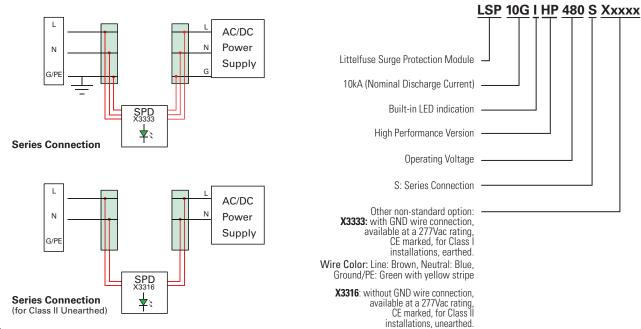




**Application/Installation Schematic** 

#### **Part Numbering System**

Wire Color: Line: Brown, Neutral: Blue



Notes:

1. Green LED light on: SPD is good

2. Green LED light off: SPD needs replacement