

Chipsmall Limited consists of a professional team with an average of over 10 year of expertise in the distribution of electronic components. Based in Hongkong, we have already established firm and mutual-benefit business relationships with customers from, Europe, America and south Asia, supplying obsolete and hard-to-find components to meet their specific needs.

With the principle of "Quality Parts, Customers Priority, Honest Operation, and Considerate Service", our business mainly focus on the distribution of electronic components. Line cards we deal with include Microchip, ALPS, ROHM, Xilinx, Pulse, ON, Everlight and Freescale. Main products comprise IC, Modules, Potentiometer, IC Socket, Relay, Connector. Our parts cover such applications as commercial, industrial, and automotives areas.

We are looking forward to setting up business relationship with you and hope to provide you with the best service and solution. Let us make a better world for our industry!



Contact us

Tel: +86-755-8981 8866 Fax: +86-755-8427 6832

Email & Skype: info@chipsmall.com Web: www.chipsmall.com

Address: A1208, Overseas Decoration Building, #122 Zhenhua RD., Futian, Shenzhen, China







M5100 Heavy Industrial Pressure Transducer





- CE Compliance
- Wide Temperature Range
- Compact
- Variety of Pressure Ports and Electrical Configurations

 ϵ

DESCRIPTION

The M5100 series pressure transducers from the Microfused™ line of MEAS, set a new price performance standard for demanding commercial and heavy industrial applications. This series is suitable for measurement of liquid or gas pressure, even for difficult media such as contaminated water, steam, and mildly corrosive fluids.

The transducer pressure cavity is machined from a solid piece of 17-4 PH stainless steel. The standard version includes a 1/4 NPT pipe thread allowing a leak-proof, all metal sealed system. There are no O-rings, welds or organics exposed to the pressure media. The durability is excellent. The M5100 exceeds the latest heavy industrial CE requirements including surge protection, and is over voltage protected to 16Vdc in both positive and reverse polarity.

This product is geared to the OEM customer who uses medium to high volumes. The standard version is suitable for many applications, but the dedicated design team at our Transducer Engineering Center stands ready to provide a semi-custom design where the volume and application warrants.

FEATURES

- Heavy Industrial CE Approval
- 100 V/m EMI Protection
- Reverse Polarity Protection
- Extended Temperature Range
- 1% Total Error Band
- Compact Outline
- -40°C to +125°C Operating Temperature Range

APPLICATIONS

- Advanced HVAC Systems
- Refrigeration Systems
- Automotive Test Stands
- Industrial Process Control
- Pumps and Compressors
- Hydraulic/Pneumatic Systems
- Agriculture Equipment
- Energy Generation and Management



STANDARD RANGES

Range	psig	Range	Barg
0 to 50	•	0 to 3.5	•
0 to 100	•	0 to 7	•
0 to 200	•	0 to 14	•
0 to 300	•	0 to 20	•
0 to 500	•	0 to 35	•
0 to 1k	•	0 to 70	•
0 to 3k	•	0 to 200	•
0 to 5k	•	0 to 350	•
0 to 10k	•	0 to 700	•

DIN Range	Barg
0 to 4	•
0 to 6	•
0 to 10	•
0 to 16	•
0 to 25	•
0 to 40	•
0 to 60	•
0 to 100	•
0 to 160	•
0 to 250	•
0 to 400	•
0 to 600	•
0 to 1000	•
41.4 11.4	

^{*}Intermediate ranges available upon request.

CONNECTION/ PRESSURE RANGE/ PRESSURE REF				
		PRESSURE RANGE		
		PG/BG PRESS REF		
			<u><</u> 500 PSI	>500 PSI
CODE	CONNECTION		<u><</u> 040BAR	> 040BAR
1	CABLE 2 FEET	DIM A	1.71 [43.5]	1.92 [48.6]
	ALPHA#3243,18AWG	DIM B	2.17 [55.2]	2.38 [60.5]
4	PACKARD CONNECTOR	DIM A	1.71 [43.4]	1.92 [48.6]
-	SUPPLY ON PIN A	DIM B	2.53 [64.3]	2.72 [69.1]
5	BENDIX PTIH-10-6P	DIM A	1.74 [44.2]	1.93 [49.0]
3	CONNECTOR	DIM B	2.17 [55.0]	2.36 [59.8]
_	HIRSCHMANN	DIM A	1.67 [42.3]	1.86 [47.1]
6	CONNECTOR DIN 43650 FORM C	DIM B	2.12 [53.8]	2.31 [58.6]
7	HIRSCHMANN	DIM A	2.12 [53.8]	2.12 [53.8]
/	CONNECTOR DIN 43650 FORM A	DIM B	2.64 [67.1]	2.64 [67.1]
9	PACKARD CONNECTOR	DIM A	1.71 [43.5]	1.92 [48.8]
3	SUPPLY ON PIN B	DIM B	2.53 [64.3]	2.72 [69.1]
D	M12 CONNECTOR	DIM A	1.69 [42.9]	1.90 [48.3]
D		DIM B	2.21 [56.1]	2.41 [61.2]
М	CABLE 1 METER MANHATTAN#M39114,22AWG	DIM A	1.71 [43.5]	1.92 [48.6]
		DIM B	2.17 [55.2]	2.38 [60.5]
Р	CABLE 5 METER MANHATTAN#M39114,22AWG	DIM A	1.71 [43.5]	1.92 [48.6]
		DIM B	2.17 [55.2]	2.38 [60.5]
R	CABLE 10 METER	DIM A	1.71 [43.5]	1.92 [48.6]
	MANHATTAN#M39114,22AWG	DIM B	2.17 [55.2]	2.38 [60.5]

PRESSURE PORT			
CODE	PORT	DIM C	
2	1/4-19 BSPP	0.47 [11.94]	
4	7/16-20UNF MALE SAE J514 STRAIGHT THREAD BOSSE 0-RING BUNA-N 70SH -904 ID8.92mm X W1.83mm	0.45 MAX [11.43]	
5	1/4-18 NPT	0.65 MAX [16.51]	
F	1/4-19 BSPP FEMALE	0.70 [17.78]	
Р	7/16-20UNF FEMALE SAE J514 STRAIGHT THREAD BOSS WITH INTEGRAL VALVE DEPRESSOR	0.43 [10.92]	
Q	M10 X 1.0 mm	0.42 [10.67]	
S	M12 X 1.5 mm	0.53 [13.46]	
U	G1/4 DIN 3852 FORM E GASKET DIN3869-14 NBR	0.47 [12.00]	



M5100 Heavy Industrial Pressure Transducer

PERFORMANCE SPECIFICATIONS

Ambient Temperature: 25°C (unless otherwise specified) PARAMETERS	MIN	TYP	MAX	UNITS	NOTES
Accuracy (combined non linearity, hysteresis, and repeatability)	-0.25		0.25	%F.S.	1
Isolation, Body to any Lead	1			MΩ @ 25Vdc	
Pressure Cycles (Zero to Full Scale)	1.00E+7			FS Cycles	
Proof Pressure	2X			Rated	
Burst Pressure	5X			Rated	
Long Term Stability (1 year)	-0.25		0.25	%Span	
Total Error Band	-1.0		1.0	%F.S.	2
Compensated Temperature	-20		+85	°C	
Operating Temperature	-40		+125	°C	3
Storage Temperature	-40		+125	°C	3
Load Resistance (R _L)	R _L > 100k				4
Bandwidth	DC to 1KHz (T	ypical)			
Shock	50g, 11msec F Condition A	50g, 11msec Half Sine Shock per MIL-STD-202G, Method 213B, Condition A			
Vibration	±20g, MIL-STD-810C, Procedure 514.2, Fig 514.2-2, Curve L				

For custom configurations, consult factory.

Notes

- 1. Best fit straight line at 25°C.
- 2. TEB includes all accuracy errors, thermal errors, span and zero tolerances.
- 3. Cable 105°C max.
- 4. Voltage output.

CE Compliance

IEC 61000-4-2 Electrostatic Discharge Immunity (6kV contact/8kV air)

IEC 61000-4-3 Electromagnetic Field Immunity (30V/m)

IEC 61000-4-4 Electrical Fast Transient Immunity (1kV)

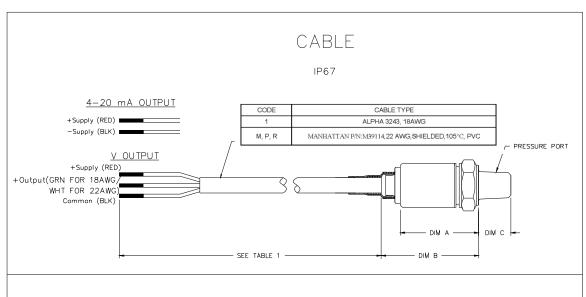
IEC 61000-4-5 Surge Immunity (1kV)

IEC 61000-4-6 Conducted RF Immunity (10V)

IEC 61000-4-9 Magnetic Field Immunity (100A/m)

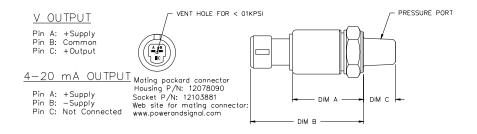


DIMENSIONS



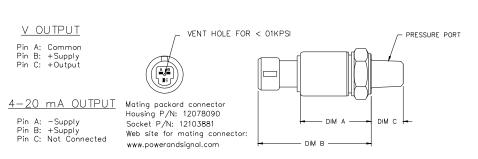
PACKARD CONNECTOR SUPPLY ON PIN A

IP66 FOR SEALED GAUGE OR >=01KPSI(W/O VENT HOLE)



PACKARD CONNECTOR SUPPLY ON PIN B

IP66 FOR SEALED GAUGE OR >=01KPSI(W/O VENT HOLE)





PRESSURE PORT

BENDIX PTIH-10-6P CONNECTOR

IP66 FOR SEALED GAUGE OR >=01KPSI(W/O VENT HOLE)

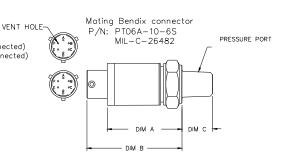
4-20 mA OUTPUT

Positive supply Pin A and B (internally connected) Negative supply Pin C and D (internally connected)
Pin E: Not Connected
Pin F: Vent (Pulled out for < 01KPSI)

V OUTPUT

Pin A: +Supply
Pin B: +Output
Pin C: Common
Pin D: Common
Pin E: Not Connected

Pin F: Vent (Pulled out for < 01KPSI)



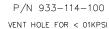
DIM A

DIM B

DIM C

HIRSCHMANN CONNECTOR DIN 43650 FORM C

IP65 FOR SEALED GAUGE OR >=01KPSI(W/O VENT HOLE)



V OUTPUT

Pin 1: +Supply Pin 2: +Output Pin 3: Common

Pin 4: Case Ground

4-20 mA OUTPUT

Pin 1: +Supply Pin 2: -Supply Pin 3: Not Connected

Pin 4: Case Ground

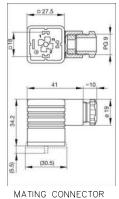
1.38 [35.1] MATING CONNECTOR

1.00 [25.4]

P/N: 933 024-100

GASKET SUPPLIED WITH TRANSDUCER

HIRSCHMANN MATING CONNECTOR DIN 43650 FORM C



HIRSCHMANN CONNECTOR DIN 43650 FORM A

P/N:933 376-100

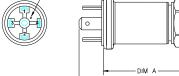
iP65 FOR SEALED GAUGE OR >=01KPSI(W/O VENT HOLE)

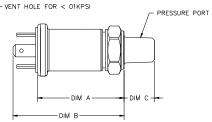
V OUTPUT

Pin 1: +Supply Pin 2: Common
Pin 3: +Output
Pin 4: Case Ground

4-20 mA OUTPUT

Pin 1: +Supply Pin 2: -Supply Pin 3: Not Connected Pin 4: Case Ground





Dim Unit: MM

P/N: 931 969-100

Gasket(NBR) P/N: 730 801-002 Knurled Screw P/N: 732 574-001 HIRSCHMANN MATING CONNECTOR DIN 43650 FORM A



M12 CONNECTOR

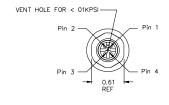
IP67 FOR SEALED GAUGE OR >=01KPSI(W/O VENT HOLE)

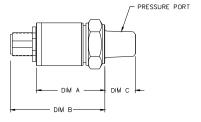
V OUTPUT

Pin 1: +Supply Pin 2: +Output Pin 3: Common Pin 4: Not Connected

4-20 mA OUTPUT

Pin 1: +Supply
Pin 2: Not Connected
Pin 3: -Supply
Pin 4: Not Connected





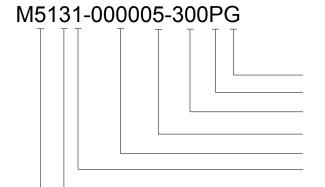


M5100 Heavy Industrial Pressure Transducer

OUTPUT OPTIONS

Code	Output	Supply (V)
3	0.5 – 4.5V (ratiometric)	5 ± 0.25 Ratiometric
4	1 – 5V	8 – 30
5	4 – 20mA	9 – 30
6	0 – 5V	8 – 30
7	0 – 10V	15 – 30
8	1 – 6V	8 – 30

ORDERING INFORMATION



Type (G = Gage)

Units (P = psi, B = Bar)

Pressure Range (See Pressure Range Table)

Pressure Port (See Pressure Port Options Table)

Specials (nnnnn = Custom Drawing)

Connection (See Electrical Connections Table)

Output (See Output Options Table)

Model

NORTH AMERICA

Measurement Specialties 45738 Northport Loop West Fremont, CA 94538 Tel: 1-800-767-1888

Fax: 1-510-498-1578

Sales: pfg.cs.amer@meas-spec.com

EUROPE

Measurement Specialties (Europe), Ltd. 26 Rue des Dames 78340 Les Clayes-sous-Bois, France

Tel: +33 (0) 130 79 33 00 Fax: +33 (0) 134 81 03 59

Sales: pfg.cs.emea@meas-spec.com

ASIA

Measurement Specialties (China), Ltd. No. 26 Langshan Road Shenzhen High-Tech Park (North) Nanshan District, Shenzhen 518057 China

Tel: +86 755 3330 5088 Fax: +86 755 3330 5099

Sales: pfg.cs.asia@meas-spec.com

The information in this sheet has been carefully reviewed and is believed to be accurate; however, no responsibility is assumed for inaccuracies. Furthermore, this information does not convey to the purchaser of such devices any license under the patent rights to the manufacturer. Measurement Specialties, Inc. reserves the right to make changes without further notice to any product herein. Measurement Specialties, Inc. makes no warranty, representation or guarantee regarding the suitability of its product for any particular purpose, nor does Measurement Specialties, Inc. assume any liability arising out of the application or use of any product or circuit and specifically disclaims any and all liability, including without limitation consequential or incidental damages. Typical parameters can and do vary in different applications. All operating parameters must be validated for each customer application by customer's technical experts. Measurement Specialties, Inc. does not convey any license under its patent rights nor the rights of others.