imall

Chipsmall Limited consists of a professional team with an average of over 10 year of expertise in the distribution of electronic components. Based in Hongkong, we have already established firm and mutual-benefit business relationships with customers from, Europe, America and south Asia, supplying obsolete and hard-to-find components to meet their specific needs.

With the principle of "Quality Parts, Customers Priority, Honest Operation, and Considerate Service", our business mainly focus on the distribution of electronic components. Line cards we deal with include Microchip, ALPS, ROHM, Xilinx, Pulse, ON, Everlight and Freescale. Main products comprise IC, Modules, Potentiometer, IC Socket, Relay, Connector. Our parts cover such applications as commercial, industrial, and automotives areas.

We are looking forward to setting up business relationship with you and hope to provide you with the best service and solution. Let us make a better world for our industry!



Contact us

Tel: +86-755-8981 8866 Fax: +86-755-8427 6832 Email & Skype: info@chipsmall.com Web: www.chipsmall.com Address: A1208, Overseas Decoration Building, #122 Zhenhua RD., Futian, Shenzhen, China



Surface Mount Zero Bias Schottky Detector Diodes

Features

- Designed for High Volume, Low Cost Detector Applications
- Available in Single, Series Pair and Unconnected Pair Configurations
- Small Profile Surface Mount Packages
- Tape and Reel Deliverable
- Lead Free (RoHS Compliant) Equivalents Available With 260 Deg. C Reflow Capability

Description and Applications

The MA4E2200 series are Silicon zero bias P-type detector diodes assembled in low cost surface mount plastic packages. They are designed for usage in a wide variety of detector applications.

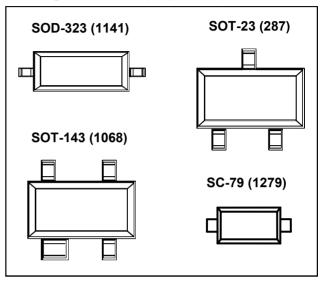
The MA4E2200 series of zero bias detector diodes are available in the SOT-23 (case style 287) in series pair configurations, SOD-323 (case style 1141), SC-79 (1279) in a single configuration, and the SOT-143 (case style 1068) in a reverse unconnected pair configuration.

The part number consists of the base number MA4E2200, followed by the wiring configuration (A, B, D, E), the package style (287, 1068, 1141) and a "T" for tape and reel. The SC-79 part number is MADS-002200-12790T.

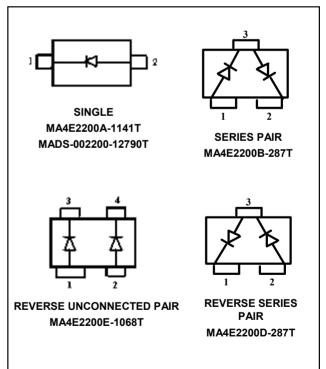
These parts are offered with Sn/Pb plating, as well as with 100 % matte Sn plating on the RoHs compliant part numbers.

The small diode package size and moderate parasitics make these parts attractive for Low Leakage Limiters and RF Temperature Compensated Envelope Detectors for RF ID Tags Applications up to 4 GHz.

Package Outlines (Topviews)



Configurations (Topviews)



M/A-COM Technology Solutions Inc. (MACOM) and its affiliates reserve the right to make changes to the product(s) or information contained herein without notice. Visit www.macom.com for additional data sheets and product information.

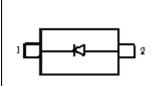
MACOM

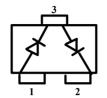
Rev. V5

Surface Mount Zero Bias Schottky Detector Diodes

Rev. V5

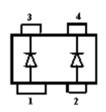
Configurations (Top View)



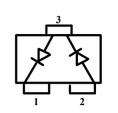


SINGLE MA4E2200A-1141T MADS-002200-12790T

SERIES PAIR MA4E2200B-287T



REVERSE UNCONNECTED PAIR MA4E2200E-1068T



MACOM

REVERSE SERIES PAIR MA4E2200D-287T

Standard Part Numbers and RoHS Equivalents

| Standard Part Number | RoHS Compliant Part Number | Package Style |
|----------------------|----------------------------|---------------|
| MA4E2200A-1141T | MA4E2200A1-1141T | SOD-323 |
| MA4E2200B-287T | MA4E2200B1-287T | SOT-23 |
| MA4E2200D-287T | MA4E2200D1-287T | SOT-23 |
| MA4E2200E-1068T | MA4E2200E1-1068T | SOT-143 |
| N/A | MADS-002200-1279OT | SC-79 |

M/A-COM Technology Solutions Inc. (MACOM) and its affiliates reserve the right to make changes to the product(s) or information contained herein without notice. Visit www.macom.com for additional data sheets and product information.



Surface Mount Zero Bias Schottky Detector Diodes

Rev. V5

Maximum Ratings @ +25 °C (Unless Otherwise Defined) ^{1,2}

| Parameter | Unit | Maximum Ratings |
|---|------|-----------------|
| Operating Temperature | °C | -65 to +125 |
| Storage Temperature | °C | -65 to +150 |
| Junction Temperature | °C | +175 |
| RF Incident Power (CW) | mW | 75 |
| Reverse Voltage @ 25 °C | V | 1.5 V |
| Electrostatic Discharge (ESD) Classification ³ | - | Class 0 |

1. Operation above any one of the above parameters may cause permanent damage.

2. Please refer to Application Note M538 for Surface Mounting Instructions

3. Human Body Model

Electrical Specifications @ +25 °C

| Parameter | Condition | Symbol | Specification |
|---------------------------|-------------------------|-----------------|-----------------------|
| Reverse Voltage Breakdown | I _R = 100 μA | V _b | 1.5 V min. |
| Forward Voltage | I _F = 0.1 mA | V _F | 60 – 120 mV max. |
| Forward Voltage | I _F = 1 mA | VF | 150 - 220 mV max. |
| Total Capacitance | V _R = 0.15 V | Δ _{CT} | .25 pF typical |
| Delta Forward Voltage | I _F = 1 mA | V _F | 10 mV max. |
| Video Resistance | | Rv | 7000 Ω typical |

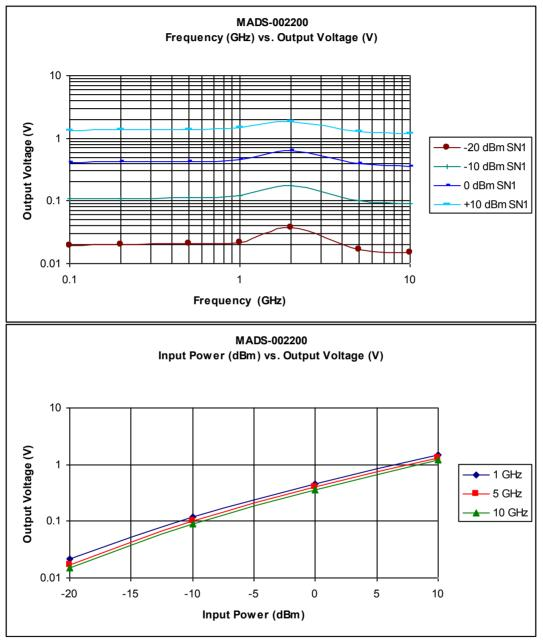
M/A-COM Technology Solutions Inc. (MACOM) and its affiliates reserve the right to make changes to the product(s) or information contained herein without notice. Visit <u>www.macom.com</u> for additional data sheets and product information.



Surface Mount Zero Bias Schottky Detector Diodes

Rev. V5

Applications Section



The MADS-002200 in an SC-79 Package Style was evaluated in a detector circuit in which the Schottky diode terminates a 50 Ohm transmission line on a duroid substrate. The SC-79 packaged diode was attached to the terminal of a 3.5mm connector and the output voltage was measured through a bias tee on a voltmeter. Matching was not attempted.

The voltage peak at 2 GHz is due to a resonance of the SC-79 package inductance with the diode junction capacitance. This condition results in higher RF voltage across the diode junction.

⁴

M/A-COM Technology Solutions Inc. (MACOM) and its affiliates reserve the right to make changes to the product(s) or information contained herein without notice. Visit www.macom.com for additional data sheets and product information.

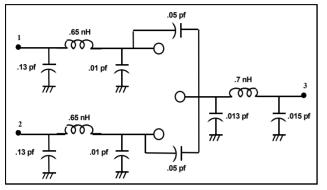
Surface Mount Zero Bias Schottky Detector Diodes

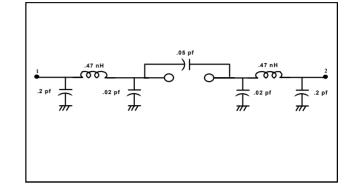
Rev. V5

MACOM

Equivalent Circuit Parasitics

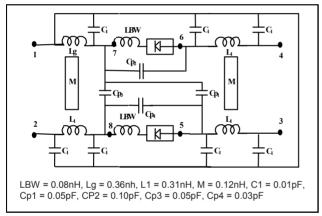
SOT-23





SOD-323

SOT-143



M/A-COM Technology Solutions Inc. (MACOM) and its affiliates reserve the right to make changes to the product(s) or information contained herein without notice. Visit www.macom.com for additional data sheets and product information.

5

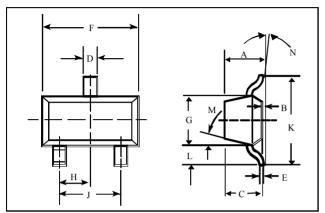


Surface Mount Zero Bias Schottky Detector Diodes

Rev. V5

Case Styles

SOT-23



SOT-23 (Case Style 287)

| | INCHES | | MILLIM | ETERS |
|------|-----------------------|-------|--------|--------|
| DIM. | MIN. | MAX. | MIN. | MAX. |
| А | - | 0.048 | _ | 1.22 |
| В | _ | 0.008 | - | 0.20 |
| С | _ | 0.040 | - | 1.00 |
| D | 0.013 | 0.020 | 0.35 | 0.50 |
| E | 0.003 | 0.006 | 0.08 | 0.15 |
| F | 0.110 | 0.119 | 2.80 | 3.00 |
| G | 0.047 | 0.056 | 1.20 | 1.40 |
| Н | 0.037 typical | | 0.95 t | ypical |
| J | 0.075 typical | | 1.90 t | ypical |
| K | _ | 0.103 | - | 2.60 |
| L | - | 0.024 | - | 0.60 |
| DIM. | GRADIENT | | | |
| М | 10° max. ³ | | | • |
| Ν | 2°30° | | | |

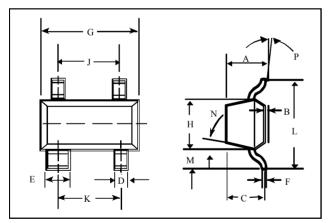
3. Applicable on all sides

SOT-143 (Case Style 1068)

| | INCHES | | MILLIM | ETERS |
|------|---------------|-------|--------|--------|
| DIM. | MIN. | MAX. | MIN. | MAX. |
| A | - | 0.044 | - | 1.10 |
| В | - | 0.004 | - | 0.10 |
| С | - | 0.040 | - | 1.00 |
| D | 0.013 | 0.020 | 0.35 | 0.50 |
| E | 0.030 | 0.035 | 0.75 | 0.90 |
| F | 0.003 | 0.006 | 0.08 | 0.15 |
| G | 0.110 | 0.119 | 2.80 | 3.00 |
| Н | 0.047 | 0.056 | 1.20 | 1.40 |
| J | 0.075 typical | | 1.90 t | ypical |
| K | 0.075 typical | | 1.90 t | ypical |
| L | - | 0.103 | - | 2.6 |
| М | - | 0.024 | - | 0.6 |
| DIM. | GRADIENT | | | |
| N | 10° max. 4 | | | |
| Р | 2° 30° | | | |

4. Applicable on all sides

SOT-143



M/A-COM Technology Solutions Inc. (MACOM) and its affiliates reserve the right to make changes to the product(s) or information contained herein without notice. Visit <u>www.macom.com</u> for additional data sheets and product information.

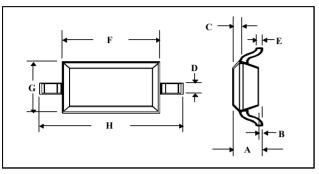


Surface Mount Zero Bias Schottky Detector Diodes

Rev. V5

Case Styles (Cont'd)

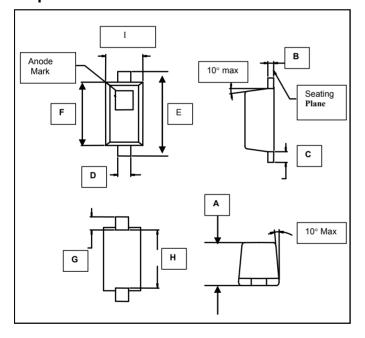
SOD-323



SOD-323 (Case Style 1141)

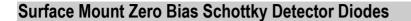
| | INCHES | | MILLIM | ETERS |
|------|--------|-------|--------|-------|
| DIM. | MIN. | MAX. | MIN. | MAX. |
| Α | - | 0.043 | - | 1.1 |
| В | - | 0.004 | - | 0.1 |
| С | - | 0.008 | - | 0.2 |
| D | 0.010 | 0.016 | 0.25 | 0.4 |
| E | 0.003 | 0.006 | 0.08 | 0.15 |
| F | 0.063 | 0.075 | 1.6 | 1.9 |
| G | 0.045 | 0.057 | 1.15 | 1.45 |
| Н | 0.091 | 0.106 | 2.3 | 2.7 |

SC-79 Top View



SC-79 (Case Style 1279)

| | INCHES | | MILLIM | ETERS |
|------|--------|-------|--------|-------|
| DIM. | MIN. | MAX. | MIN. | MAX. |
| А | 0.020 | 0.028 | 0.50 | 0.71 |
| В | 0.003 | 0.008 | 0.08 | 0.20 |
| С | 0.006 | 0.010 | 0.15 | 0.25 |
| D | 0.010 | 0.014 | 0.25 | 0.36 |
| E | 0.059 | 0.067 | 0.08 | 0.15 |
| F | 0.043 | 0.051 | 1.10 | 1.30 |
| G | 0.011 | 0.012 | 0.28 | 0.30 |
| Н | 0.037 | 0.043 | 0.94 | 1.09 |
| I | 0.027 | 0.035 | 0.68 | 0.96 |





Rev. V5

M/A-COM Technology Solutions Inc. All rights reserved.

Information in this document is provided in connection with M/A-COM Technology Solutions Inc ("MACOM") products. These materials are provided by MACOM as a service to its customers and may be used for informational purposes only. Except as provided in MACOM's Terms and Conditions of Sale for such products or in any separate agreement related to this document, MACOM assumes no liability whatsoever. MACOM assumes no responsibility for errors or omissions in these materials. MACOM may make changes to specifications and product descriptions at any time, without notice. MACOM makes no commitment to update the information and shall have no responsibility whatsoever for conflicts or incompatibilities arising from future changes to its specifications and product descriptions. No license, express or implied, by estoppels or otherwise, to any intellectual property rights is granted by this document.

THESE MATERIALS ARE PROVIDED "AS IS" WITHOUT WARRANTY OF ANY KIND, EITHER EXPRESS OR IMPLIED, RELATING TO SALE AND/OR USE OF MACOM PRODUCTS INCLUDING LIABILITY OR WARRANTIES RELATING TO FITNESS FOR A PARTICULAR PURPOSE, CONSEQUENTIAL OR INCIDENTAL DAMAGES, MERCHANTABILITY, OR INFRINGEMENT OF ANY PATENT, COPYRIGHT OR OTHER INTELLECTUAL PROPERTY RIGHT. MACOM FURTHER DOES NOT WARRANT THE ACCURACY OR COMPLETENESS OF THE INFORMATION, TEXT, GRAPHICS OR OTHER ITEMS CONTAINED WITHIN THESE MATERIALS. MACOM SHALL NOT BE LIABLE FOR ANY SPECIAL, INDIRECT, INCIDENTAL, OR CONSEQUENTIAL DAMAGES, INCLUDING WITHOUT LIMITATION, LOST REVENUES OR LOST PROFITS, WHICH MAY RESULT FROM THE USE OF THESE MATERIALS.

MACOM products are not intended for use in medical, lifesaving or life sustaining applications. MACOM customers using or selling MACOM products for use in such applications do so at their own risk and agree to fully indemnify MACOM for any damages resulting from such improper use or sale.

⁸

M/A-COM Technology Solutions Inc. (MACOM) and its affiliates reserve the right to make changes to the product(s) or information contained herein without notice. Visit www.macom.com for additional data sheets and product information.