

Chipsmall Limited consists of a professional team with an average of over 10 year of expertise in the distribution of electronic components. Based in Hongkong, we have already established firm and mutual-benefit business relationships with customers from, Europe, America and south Asia, supplying obsolete and hard-to-find components to meet their specific needs.

With the principle of "Quality Parts, Customers Priority, Honest Operation, and Considerate Service", our business mainly focus on the distribution of electronic components. Line cards we deal with include Microchip, ALPS, ROHM, Xilinx, Pulse, ON, Everlight and Freescale. Main products comprise IC, Modules, Potentiometer, IC Socket, Relay, Connector. Our parts cover such applications as commercial, industrial, and automotives areas.

We are looking forward to setting up business relationship with you and hope to provide you with the best service and solution. Let us make a better world for our industry!



Contact us

Tel: +86-755-8981 8866 Fax: +86-755-8427 6832

Email & Skype: info@chipsmall.com Web: www.chipsmall.com

Address: A1208, Overseas Decoration Building, #122 Zhenhua RD., Futian, Shenzhen, China







MAADSS0009



Digital Attenuator, 30 dB, 4-Bit DC - 2.0 GHz

Rev. V1

Features

- Attenuation 2-dB Steps to 30 dB
- High Accuracy
- Low Intermodulation Product: +50 dBm IP3
- Low DC Power Consumption: 50 μW
- Temperature Stability +/-0.15 dB: -40°C to +85°C
- Lead-Free SOIC-16 Plastic Package
- 100% Matte Tin Plating over Copper
- Halogen-Free "Green" Mold Compound
- 260°C Reflow Compatible
- RoHS* Compliant Version of AT-220

Description

M/A-COM's MAADSS0009 is a 4-bit, 2-dB step GaAs MMIC digital attenuator in a lead-free SOIC 16-lead surface mount plastic package. The MAADSS0009 is ideally suited for use where high accuracy, fast switching, very low power consumption and low intermodulation products are required. Typical applications include radio and cellular equipment, wireless LANs, GPS equipment and other Gain/Level Control circuits.

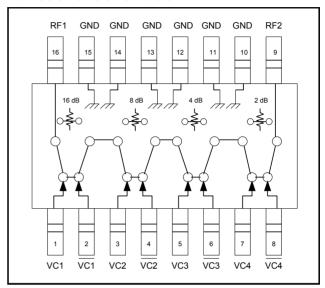
The MAADSS0009 is fabricated with a monolithic GaAs MMIC using a mature 1-micron process. The process features full chip passivation for increased performance and reliability.

Ordering Information¹

Part Number	Package		
MAADSS0009	Lead-Free SOIC 16-Lead		
MAADSS0009TR-3000	3000 piece reel		

1. Reference Application Note M513 for reel size information.

Functional Schematic



Pin Configuration

Pin No.	Function	Pin No.	Function		
1	VC1	9	RF2		
2	VC1	10	GND		
3	VC2	11	GND		
4	VC2	12	GND		
5	VC3	13	GND		
6	VC3	14	GND		
7	VC4	15	GND		
8	VC4	16	RF1		

Absolute Maximum Ratings ^{2,3}

Parameter	Absolute Maximum			
Input Power 50 MHz 500-2000 MHz	+27 dBm +34 dBm			
Control Voltage	$-8.5~V \leq V_C \leq 5V$			
Operating Temperature	-40°C to +85°C			
Storage Temperature	-65°C to +150°C			

- 2. Exceeding any one or combination of these limits may cause permanent damage to this device.
- 3. M/A-COM does not recommend sustained operation near these survivability limits.

1

^{*} Restrictions on Hazardous Substances, European Union Directive 2002/95/EC.



Digital Attenuator, 30 dB, 4-Bit DC - 2.0 GHz

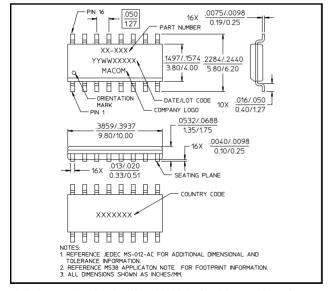
Rev. V1

Electrical Specifications: $T_A = 25^{\circ}C$, $V_C = 0$ V / -5 V, $Z_0 = 50$ Ω

Parameter	Test Conditions	Units	Min.	Тур.	Max.
Insertion Loss (reference state)	DC - 0.5 GHz DC - 1.0 GHz DC - 2.0 GHz	1.5 1.6 1.8	1.7 1.8 2.1		
Attenuation Accuracy 4	DC - 1.0 GHz DC - 2.0 GHz	± (0.15 dB + 3% of Atten Setting in dB) dB ± (0.30 dB + 4% of Atten Setting in dB) dB			
VSWR		Ratio	_	1.2:1	_
Trise, Tfall	10% to 90% RF, 90% to 10% RF	nS	_	12	_
Ton, Toff	Ton, Toff 50% Control to 90% RF, 50% Control to 10% RF nS		_	18	_
Transients	In-Band	mV	_	25	_
1 dB Compression	Input Power, 0.05 GHz Input Power, 0.5 - 2.0 GHz	dBm — dBm —		20 28	_
IP ₂	Measured Relative to Input Power (For two-tone input power up to +5 dBm) 0.05 GHz 0.5 - 2.0 GHz	dBm dBm	_	45 68	_
IP ₃	Measured Relative to Input Power (For two-tone input power up to +5 dBm) 0.05 GHz dBm 0.5 - 2.0 GHz dBm		_	40 50	_
Control Current	V _C = 5 V	μА	_		100

^{4.} Attenuation accuracy specifications apply with negative bias control and low inductance grounding.

Lead-Free SOIC-16[†]



† Reference Application Note M538 for lead-free solder reflow recommendations.

Truth Table 5

Control Inputs								
VC 4	VC 4	VC 3	VC 3	VC 2	VC 2	VC 1	VC 1	Attenution (dB)
1	0	1	0	1	0	1	0	Reference State
0	1	1	0	1	0	1	0	2 dB
1	0	0	1	1	0	1	0	4 dB
1	0	1	0	0	1	1	0	8 dB
1	0	1	0	1	0	0	1	16 dB
0	1	0	1	0	1	0	1	30 dB

^{5.} 0 = -0.2 V to 0 V, 1 = -8 V to -5 V.

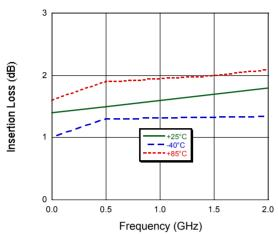


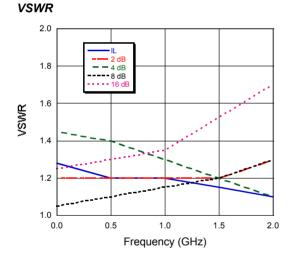
Digital Attenuator, 30 dB, 4-Bit DC - 2.0 GHz

Rev. V1

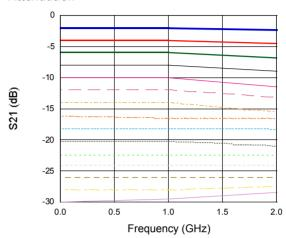
Typical Performance Curves

Insertion Loss

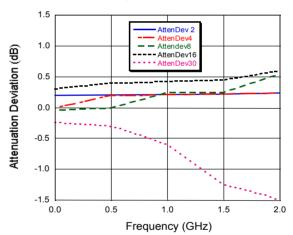




Attenuation



Attenuation Accuracy



MAADSS0009



Digital Attenuator, 30 dB, 4-Bit DC - 2.0 GHz

Rev. V1

M/A-COM Technology Solutions Inc. All rights reserved.

Information in this document is provided in connection with M/A-COM Technology Solutions Inc ("MACOM") products. These materials are provided by MACOM as a service to its customers and may be used for informational purposes only. Except as provided in MACOM's Terms and Conditions of Sale for such products or in any separate agreement related to this document, MACOM assumes no liability whatsoever. MACOM assumes no responsibility for errors or omissions in these materials. MACOM may make changes to specifications and product descriptions at any time, without notice. MACOM makes no commitment to update the information and shall have no responsibility whatsoever for conflicts or incompatibilities arising from future changes to its specifications and product descriptions. No license, express or implied, by estoppels or otherwise, to any intellectual property rights is granted by this document.

THESE MATERIALS ARE PROVIDED "AS IS" WITHOUT WARRANTY OF ANY KIND, EITHER EXPRESS OR IMPLIED, RELATING TO SALE AND/OR USE OF MACOM PRODUCTS INCLUDING LIABILITY OR WARRANTIES RELATING TO FITNESS FOR A PARTICULAR PURPOSE, CONSEQUENTIAL OR INCIDENTAL DAMAGES, MERCHANTABILITY, OR INFRINGEMENT OF ANY PATENT, COPYRIGHT OR OTHER INTELLECTUAL PROPERTY RIGHT. MACOM FURTHER DOES NOT WARRANT THE ACCURACY OR COMPLETENESS OF THE INFORMATION, TEXT, GRAPHICS OR OTHER ITEMS CONTAINED WITHIN THESE MATERIALS. MACOM SHALL NOT BE LIABLE FOR ANY SPECIAL, INDIRECT, INCIDENTAL, OR CONSEQUENTIAL DAMAGES, INCLUDING WITHOUT LIMITATION, LOST REVENUES OR LOST PROFITS, WHICH MAY RESULT FROM THE USE OF THESE MATERIALS.

MACOM products are not intended for use in medical, lifesaving or life sustaining applications. MACOM customers using or selling MACOM products for use in such applications do so at their own risk and agree to fully indemnify MACOM for any damages resulting from such improper use or sale.