

Chipsmall Limited consists of a professional team with an average of over 10 year of expertise in the distribution of electronic components. Based in Hongkong, we have already established firm and mutual-benefit business relationships with customers from, Europe, America and south Asia, supplying obsolete and hard-to-find components to meet their specific needs.

With the principle of "Quality Parts, Customers Priority, Honest Operation, and Considerate Service", our business mainly focus on the distribution of electronic components. Line cards we deal with include Microchip, ALPS, ROHM, Xilinx, Pulse, ON, Everlight and Freescale. Main products comprise IC, Modules, Potentiometer, IC Socket, Relay, Connector. Our parts cover such applications as commercial, industrial, and automotives areas.

We are looking forward to setting up business relationship with you and hope to provide you with the best service and solution. Let us make a better world for our industry!



Contact us

Tel: +86-755-8981 8866 Fax: +86-755-8427 6832

Email & Skype: info@chipsmall.com Web: www.chipsmall.com

Address: A1208, Overseas Decoration Building, #122 Zhenhua RD., Futian, Shenzhen, China









Rev. V3

Features

- Low Noise Figure
- · Excellent Input Return Loss
- Single Voltage Bias 3 V
- Integrated Active Bias Circuit
- Current Adjustable 20-80 mA with an External Resistor
- High Linearity, OIP3 > 34 dBm
- Small Package: 2 mm PDFN-8LD
- RoHS* Compliant and 260°C Reflow Compatible

Description

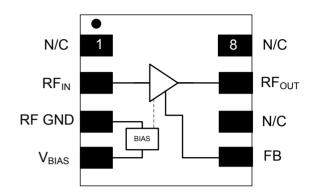
The MAAL-010706 is a high dynamic range single stage MMIC LNA with excellent linearity and low noise figure designed for operation from 1.4 to 4.0 GHz. The LNA is packaged in an RoHS compliant leadless 2 mm 8-lead PDFN package.

This MMIC has an integrated active bias circuit allowing direct connection to +3 V voltage supply and minimizing variation over temperature and process. The bias current and gain can be set with external resistors to allow the user to customize the current and gain value to fit the application.

The MAAL-010706 offers less than 0.7 dB noise figure, more than 34 dBm OIP3 and 20 dB input return loss. The excellent input match, low noise figure and high OIP3 along with the flexibility of setting current and gain make this LNA ideal for 3G and 4G cellular infrastructure applications.

For optimum performance below 1.4 GHz the MAAL -010705 is recommended. The MAAL-010706 and MAAL-010705 share the package type and footprint.

Functional Block Diagram



Pin Configuration

Pin No.	Pin Name	Description	
1	N/C	No Connection	
2	RF _{IN}	RF Input	
3	RF GND	RF Ground	
4	V _{BIAS}	Bias Voltage	
5	FB	Feedback	
6	N/C	No Connection	
7	RF _{OUT}	RF Output	
8	N/C	No Connection	

Ordering Information 1,2

Part Number	Package		
MAAL-010706-TR3000	tape and reel		
MAAL-010706-001SMB	evaluation board		

- 1. Reference Application Note M513 for reel size information.
- 2. All sample boards include 5 loose parts.

^{*} Restrictions on Hazardous Substances, European Union Directive 2002/95/EC.



Rev. V3

Electrical Specifications³: Freq = 1.85 GHz, Vd = 4 V, 25°C, Z_0 = 50 Ω

Parameter	Test Conditions	Units	Min.	Тур.	Max.
Gain	-	dB	16.0	17.5	-
Output IP3	Pout=5 dBm, Tone Spacing=1 MHz	dBm	-	34.5	-
Output P1dB	-	dBm	17.5	19	1
Input Return Loss	-	dB	-	21	-
Output Return Loss	-	dB	-	15	-
Noise Figure	-	dB	-	0.60	-
Total Current	IDQ=Id+IBias	mA	-	60	70

^{3.} Vd and Vbias are connected together to +4 V, R3 = 300 ohms and R4 = 240 ohms, reference recommended schematic on page 8.

Absolute Maximum Ratings^{4,5}

Parameter	Absolute Max.	
Supply Voltage	+5.5 V	
Current	100 mA	
Power Dissipation	600 mW	
RF Input Power	20 dBm	
Storage Temperature	-55 to +150 °C	
Operating Temperature	-40 to +85 °C	
Junction Temperature ⁶	+150 °C	

^{4.} Exceeding any one or combination of these limits may cause permanent damage to this device.

Handling Procedures

Please observe the following precautions to avoid damage:

Static Sensitivity

Gallium Arsenide Integrated Circuits are sensitive to electrostatic discharge (ESD) and can be damaged by static electricity. Proper ESD control techniques should be used when handling these class 1A devices.

M/A-COM Technology Solutions does not recommend sustained operation near these survivability limits.

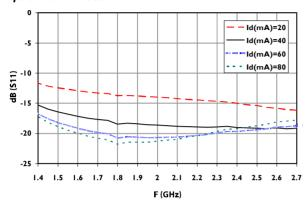
^{6.} Typical thermal resistance (Θjc) = 45 °C/W.



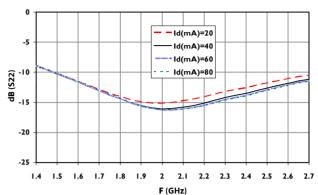
Rev. V3

Typical Performance Curves: 4 V (over current)

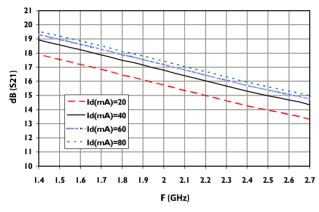
Input Return Loss



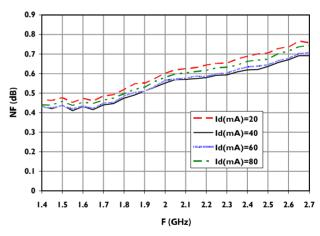
Output Return Loss



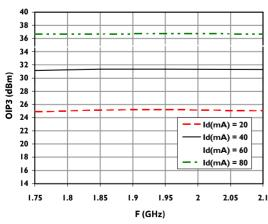
Gain



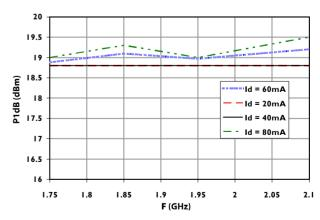
Noise Figure



OIP3



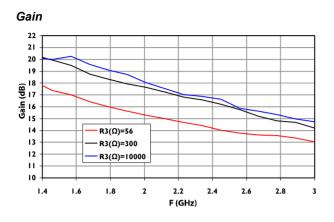
P1dB





Rev. V3

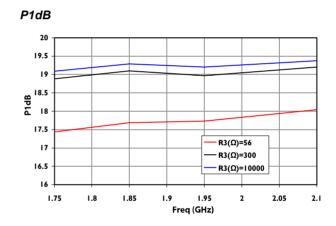
Typical Performance Curves: 4 V (over R3)



Noise Figure & Fmin 0.9 0.8 0.7 0.6 0.7 0.6 0.7 0.6 R3(Ω)=56 R3(Ω)=56 R3(Ω)=10000 R3(Ω)=10000 R3(Ω)=10000 R3(Ω)=10000 R3(Ω)=10000 R3(Ω)=10000 R3(Ω)=10000 R3(Ω)=10000

F (GHz)

OIP3 36 35 OIP3 (dBm) 33 -300Ω - ιοκΩ 32 -56Ω 31 30 1.75 1.85 1.9 2 2.05 2.1 F (GHz)

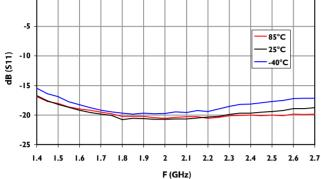




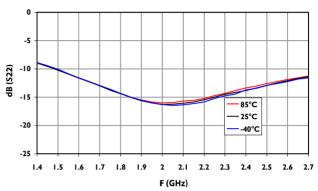
Rev. V3

Typical Performance Curves: 4 V (over temperature)

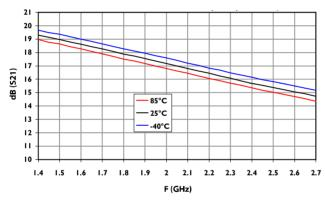




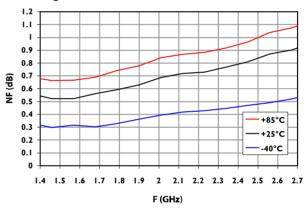
Output Return Loss



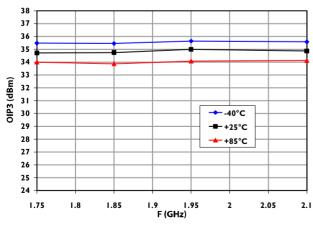
Gain



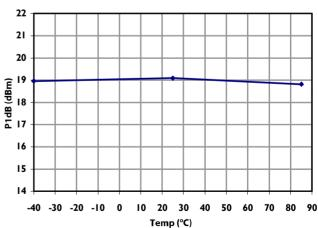
Noise Figure



OIP3



P1dB

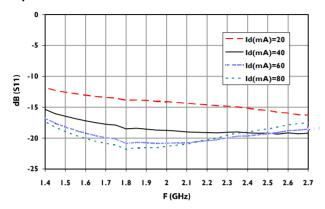




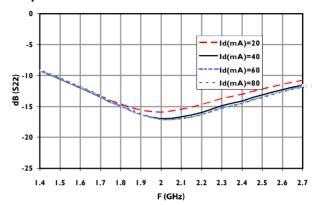
Rev. V3

Typical Performance Curves: 3 V

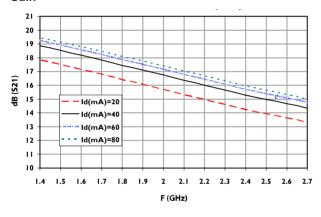
Input Return Loss



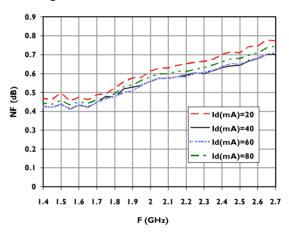
Output Return Loss



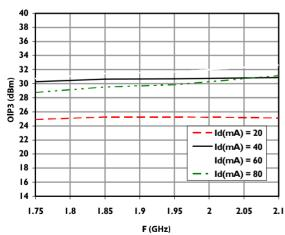
Gain



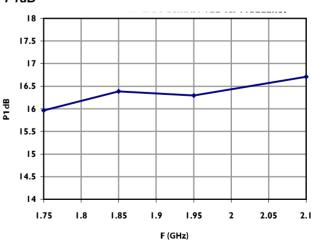
Noise Figure



OIP3



P1dB



MAAL-010706

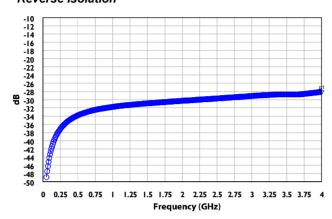


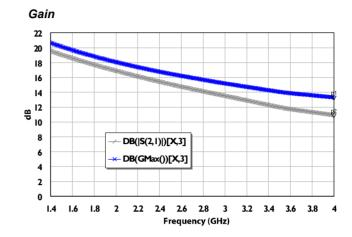
Low Noise Amplifier 1.4-4.0 GHz

Rev. V3

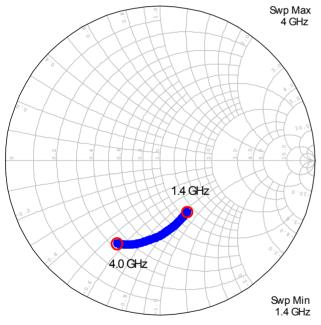
S-Parameters⁷: 4 V

Reverse Isolation

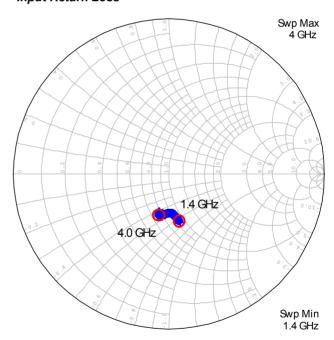




Output Return Loss



Input Return Loss

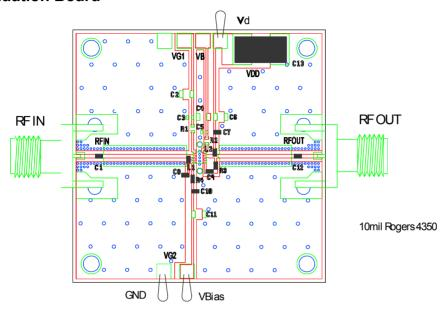


7. S-Parameters files are available for download at macomtech.com.

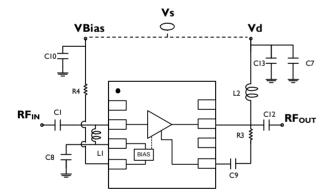


Rev. V3

Evaluation Board



Schematic



 V_{BIAS} and V_{D} are separate connections on the evaluation board to give the option of varying I_{D} without changing R4. They can be connected together to a single voltage supply during the measurement and in the final layout implementation of the PCB. If two different voltage supplies are used then apply V_{D} first and then V_{BIAS} to turn on the LNA. To turn off the LNA disconnect V_{BIAS} first and then V_{D} . R3 is varied to obtain different levels of gain. R4 is varied to change the drain current I_{D} .

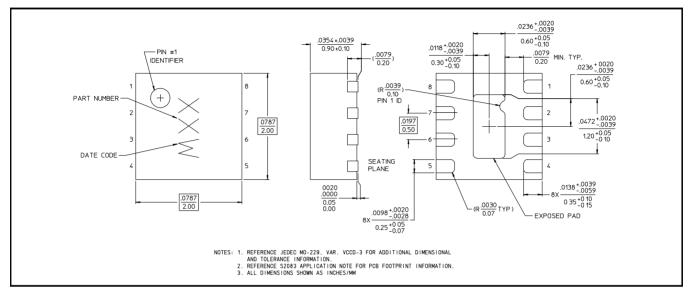
Component Values

Component	Value	Package	
C1, C12	100 pF	0402	
C8, C10, C7	10 nF	0402	
C9	5.6 pF	0402	
C13	100 μF	Tantalum, Size D	
L1	8.2 nH	0402	
L2	3.6 nH	0402	
R3	300 Ω	0402	
R4	240 Ω	0402	



Rev. V3

Lead-Free 2 mm 8-Lead PDFN[†]



[†] Reference Application Note S2083 for lead-free solder reflow recommendations. Meets JEDEC moisture sensitivity level 1 requirements.

MAAL-010706



Low Noise Amplifier 1.4-4.0 GHz

Rev. V3

M/A-COM Technology Solutions Inc. All rights reserved.

Information in this document is provided in connection with M/A-COM Technology Solutions Inc ("MACOM") products. These materials are provided by MACOM as a service to its customers and may be used for informational purposes only. Except as provided in MACOM's Terms and Conditions of Sale for such products or in any separate agreement related to this document, MACOM assumes no liability whatsoever. MACOM assumes no responsibility for errors or omissions in these materials. MACOM may make changes to specifications and product descriptions at any time, without notice. MACOM makes no commitment to update the information and shall have no responsibility whatsoever for conflicts or incompatibilities arising from future changes to its specifications and product descriptions. No license, express or implied, by estoppels or otherwise, to any intellectual property rights is granted by this document.

THESE MATERIALS ARE PROVIDED "AS IS" WITHOUT WARRANTY OF ANY KIND, EITHER EXPRESS OR IMPLIED, RELATING TO SALE AND/OR USE OF MACOM PRODUCTS INCLUDING LIABILITY OR WARRANTIES RELATING TO FITNESS FOR A PARTICULAR PURPOSE, CONSEQUENTIAL OR INCIDENTAL DAMAGES, MERCHANTABILITY, OR INFRINGEMENT OF ANY PATENT, COPYRIGHT OR OTHER INTELLECTUAL PROPERTY RIGHT. MACOM FURTHER DOES NOT WARRANT THE ACCURACY OR COMPLETENESS OF THE INFORMATION, TEXT, GRAPHICS OR OTHER ITEMS CONTAINED WITHIN THESE MATERIALS. MACOM SHALL NOT BE LIABLE FOR ANY SPECIAL, INDIRECT, INCIDENTAL, OR CONSEQUENTIAL DAMAGES, INCLUDING WITHOUT LIMITATION, LOST REVENUES OR LOST PROFITS, WHICH MAY RESULT FROM THE USE OF THESE MATERIALS.

MACOM products are not intended for use in medical, lifesaving or life sustaining applications. MACOM customers using or selling MACOM products for use in such applications do so at their own risk and agree to fully indemnify MACOM for any damages resulting from such improper use or sale.