

Chipsmall Limited consists of a professional team with an average of over 10 year of expertise in the distribution of electronic components. Based in Hongkong, we have already established firm and mutual-benefit business relationships with customers from, Europe, America and south Asia, supplying obsolete and hard-to-find components to meet their specific needs.

With the principle of "Quality Parts, Customers Priority, Honest Operation, and Considerate Service", our business mainly focus on the distribution of electronic components. Line cards we deal with include Microchip, ALPS, ROHM, Xilinx, Pulse, ON, Everlight and Freescale. Main products comprise IC, Modules, Potentiometer, IC Socket, Relay, Connector. Our parts cover such applications as commercial, industrial, and automotives areas.

We are looking forward to setting up business relationship with you and hope to provide you with the best service and solution. Let us make a better world for our industry!



Contact us

Tel: +86-755-8981 8866 Fax: +86-755-8427 6832

Email & Skype: info@chipsmall.com Web: www.chipsmall.com

Address: A1208, Overseas Decoration Building, #122 Zhenhua RD., Futian, Shenzhen, China







MAATSS0017



Digital Attenuator, 5-Bit, 15.5 dB 400 - 2500 MHz

Rev. V2

Features

- 5 Bits, 0.5 dB Steps
- Excellent Accuracy
- Single Positive Control (+3 V to +5 V)
- Lead-Free QSOP-16 (SSOP-16) Package
- 100% Matte Tin Plating over Copper
- Halogen-Free "Green" Mold Compound
- 260°C Reflow Compatible
- RoHS* Compliant Version of MAATSS0001

Description

M/A-COM's MAATSS0017 is a 0.5 dB step GaAs MMIC digital attenuator with 15.5 dB attenuation range in a lead-free QSOP-16 (SSOP-16) package. It requires external DC blocking capacitors on the RF ports, positive supply voltage and five individual bit control voltages.

The MAATSS0017 is particularly suited where high attenuation accuracy, low insertion loss and low intermodulation products are required. Typical applications include base stations, wireless data, and wireless local loop gain level control circuits.

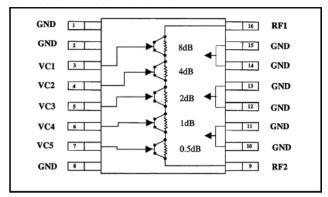
The MAATSS0017 is fabricated using M/A-COM's GaAs 1.0 micron process. The process features full chip passivation for increased performance and reliability.

Ordering Information ¹

Part Number	Package
MAATSS0017	Bulk Packaging
MAATSS0017TR	1000 piece reel
MAATSS0017SMB	Sample Test Board

^{1.} Reference Application Note M513 for reel size information.

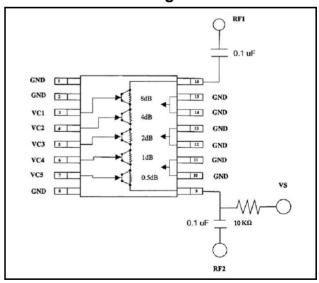
Functional Schematic



Pin Configuration

Pin No.	Function	Pin No.	Function
1	GND	9	RF2
2	GND	10	GND
3	VC1	11	GND
4	VC2	12	GND
5	VC3	13	GND
6	VC4	14	GND
7	VC5	15	GND
8	GND	16	RF1

Recommended Configuration



^{*} Restrictions on Hazardous Substances, European Union Directive 2002/95/EC.

1

MAATSS0017



Digital Attenuator, 5-Bit, 15.5 dB 400 - 2500 MHz

Rev. V2

Electrical Specifications: $T_A = 25$ °C, $Z_0 = 50$ Ω , $V_S = +5$ V, $V_C = 0$ V / 5 V

Parameter	Conditions	Frequency	Units	Min.	Тур.	Max.
Insertion Loss (reference state)	_	0.5 - 1.8 GHz 1.8 - 2.2 GHz 2.2 - 2.5 GHz	dB dB dB		1.9 2.2 2.5	2.2 2.5 2.8
VSWR	Any State	0.5 - 2.5 GHz	Ratio	_	1.6:1	_
Accuracy	Any State	0.5 - 0.8 GHz 0.8 - 1.8 GHz 1.8 - 2.2 GHz 2.2 - 2.5 GHz	± (0.3 + 4% atten setting) ± (0.3 + 3% atten setting) ± (0.3 + 6% atten setting) ± (0.3 + 8% atten setting)			
Attenuation Range	_	0.5 - 2.5 GHz	dB	14.3	15.5	_
1 dB Compression Input Power	+3 V +5 V	0.5 - 2.5 GHz 0.5 - 2.5 GHz	dBm dBm	_	25 30	_
IP3	Two tones, Pin \leq +5 dBm/tone +3 V +5 V	0.5 - 2.5 GHz 0.5 - 2.5 GHz	dBm dBm	_	36 46	_
Trise, Tfall	10/90% or 90/10% RF	_	μS	_	2	_
Ton, Toff	50% CNTL to 90/10% RF	_	μS	_	2	_
Transients	In Band	_	mV	_	62	_
Control Current	+3 V +5 V	_	μΑ μΑ	_	_	40 40

Truth Table ²

Control Inputs					
VC5	VC4	VC3	VC2	VC1	Attenuation (dB)
1	1	1	1	1	Reference
0	1	1	1	1	0.5 dB
1	0	1	1	1	1 dB
1	1	0	1	1	2 dB
1	1	1	0	1	4 dB
1	1	1	1	0	8 dB

^{2.} $0 = 0.0 \text{ V} \pm 0.2 \text{ V},$ $1 = \text{Vs} = 5.0 \text{ V} \pm 0.2 \text{ V}$

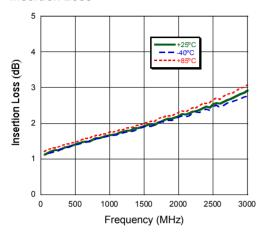


Digital Attenuator, 5-Bit, 15.5 dB 400 - 2500 MHz

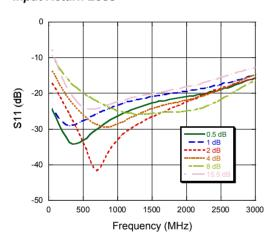
Rev. V2

Typical Performance Curves

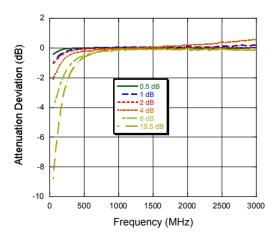
Insertion Loss



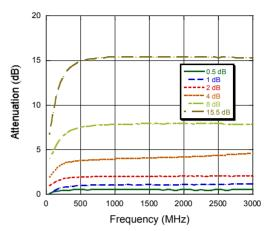
Input Return Loss



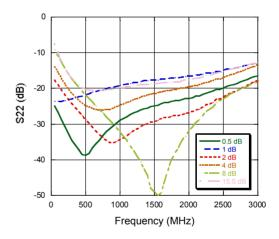
Attenuation Accuracy



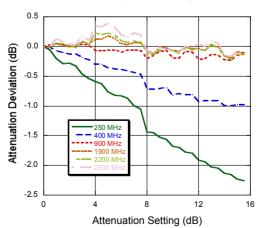
Attenuation at Major Bits



Output Return Loss



Attenuation Accuracy vs. Setting



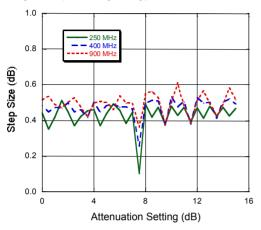


Digital Attenuator, 5-Bit, 15.5 dB 400 - 2500 MHz

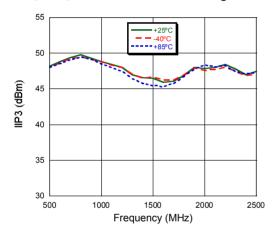
Rev. V2

Typical Performance Curves

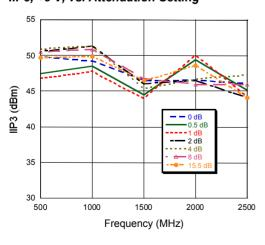
Step size (low frequency)



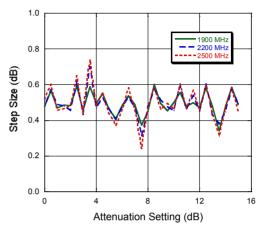
IIP3, +5 V, at 0 dB Attenuation Setting



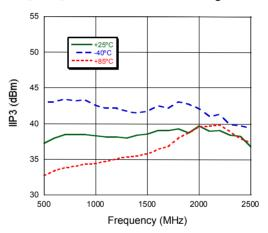
IIP3, +5 V, vs. Attenuation Setting



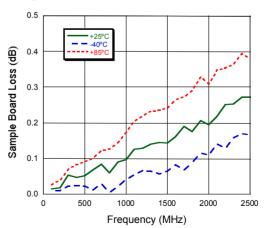
Step size (high frequency)



IIP3, +3 V, at 0 dB Attenuation Setting



Sample Board Loss

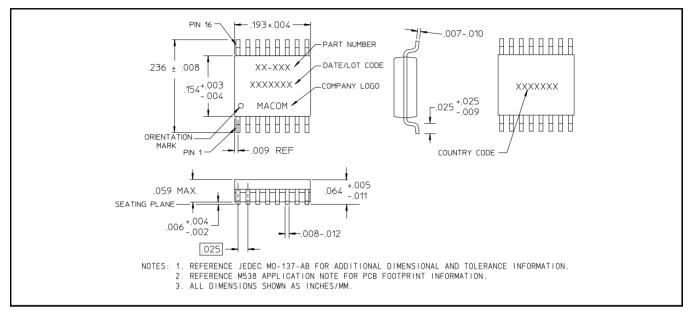




Digital Attenuator, 5-Bit, 15.5 dB 400 - 2500 MHz

Rev. V2

Lead-Free QSOP-16 (SSOP-16)[†]



[†] Reference Application Note M538 for lead-free solder reflow recommendations.

Absolute Maximum Ratings 3,4

Parameter	Absolute Maximum
Input Power	+34 dBm
Voltage	+7 V
Operating Temperature	-40°C to +85°C
Storage Temperature	-65°C to +125°C

^{3.} Exceeding any one or combination of these limits may cause permanent damage to this device.

Operating Instructions

The MAATSS0017 is designed to operate with 5 V logic levels. The difference between +3 V and +5 V operation is minimal for small signal performance. IIP3, however, is a strong function of voltage. +3 V is the minimum voltage at which the product will reliably operate.

The MAATSS0017 requires a parallel interface that allows the user to enter a 5 bit digital word. Each state increments the attenuation by 0.5 dB giving a total range of 15.5 dB.

The MAATSS0017 is not internally DC blocked. This means that the device requires DC blocking capacitors on the RF1 and RF2 ports. M/A-COM recommends 0.1 uF to allow for the entire frequency range to be utilized. Higher frequency applications can use smaller value capacitors as DC blocks.

For application information concerning this and other M/A-COM products, please visit our website at www.macom.com, where information including soldering profiles, reliability procedures, and Sparameter data can be found.

M/A-COM does not recommend sustained operation near these survivability limits.

MAATSS0017



Digital Attenuator, 5-Bit, 15.5 dB 400 - 2500 MHz

Rev. V2

M/A-COM Technology Solutions Inc. All rights reserved.

Information in this document is provided in connection with M/A-COM Technology Solutions Inc ("MACOM") products. These materials are provided by MACOM as a service to its customers and may be used for informational purposes only. Except as provided in MACOM's Terms and Conditions of Sale for such products or in any separate agreement related to this document, MACOM assumes no liability whatsoever. MACOM assumes no responsibility for errors or omissions in these materials. MACOM may make changes to specifications and product descriptions at any time, without notice. MACOM makes no commitment to update the information and shall have no responsibility whatsoever for conflicts or incompatibilities arising from future changes to its specifications and product descriptions. No license, express or implied, by estoppels or otherwise, to any intellectual property rights is granted by this document.

THESE MATERIALS ARE PROVIDED "AS IS" WITHOUT WARRANTY OF ANY KIND, EITHER EXPRESS OR IMPLIED, RELATING TO SALE AND/OR USE OF MACOM PRODUCTS INCLUDING LIABILITY OR WARRANTIES RELATING TO FITNESS FOR A PARTICULAR PURPOSE, CONSEQUENTIAL OR INCIDENTAL DAMAGES, MERCHANTABILITY, OR INFRINGEMENT OF ANY PATENT, COPYRIGHT OR OTHER INTELLECTUAL PROPERTY RIGHT. MACOM FURTHER DOES NOT WARRANT THE ACCURACY OR COMPLETENESS OF THE INFORMATION, TEXT, GRAPHICS OR OTHER ITEMS CONTAINED WITHIN THESE MATERIALS. MACOM SHALL NOT BE LIABLE FOR ANY SPECIAL, INDIRECT, INCIDENTAL, OR CONSEQUENTIAL DAMAGES, INCLUDING WITHOUT LIMITATION, LOST REVENUES OR LOST PROFITS, WHICH MAY RESULT FROM THE USE OF THESE MATERIALS.

MACOM products are not intended for use in medical, lifesaving or life sustaining applications. MACOM customers using or selling MACOM products for use in such applications do so at their own risk and agree to fully indemnify MACOM for any damages resulting from such improper use or sale.