

Chipsmall Limited consists of a professional team with an average of over 10 year of expertise in the distribution of electronic components. Based in Hongkong, we have already established firm and mutual-benefit business relationships with customers from, Europe, America and south Asia, supplying obsolete and hard-to-find components to meet their specific needs.

With the principle of "Quality Parts, Customers Priority, Honest Operation, and Considerate Service", our business mainly focus on the distribution of electronic components. Line cards we deal with include Microchip, ALPS, ROHM, Xilinx, Pulse, ON, Everlight and Freescale. Main products comprise IC, Modules, Potentiometer, IC Socket, Relay, Connector. Our parts cover such applications as commercial, industrial, and automotives areas.

We are looking forward to setting up business relationship with you and hope to provide you with the best service and solution. Let us make a better world for our industry!



Contact us

Tel: +86-755-8981 8866 Fax: +86-755-8427 6832

Email & Skype: info@chipsmall.com Web: www.chipsmall.com

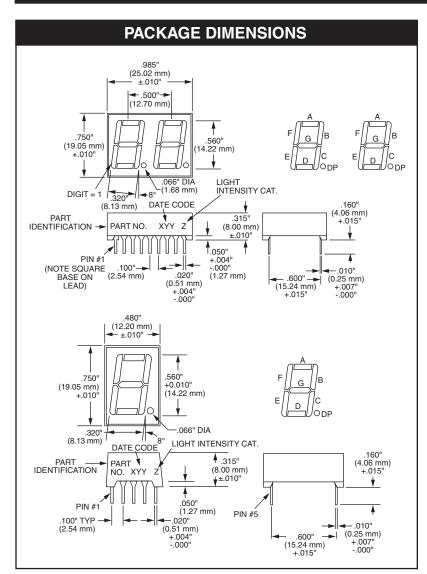
Address: A1208, Overseas Decoration Building, #122 Zhenhua RD., Futian, Shenzhen, China







HIGH EFFICIENCY GREEN MAN6400 SERIES



Description

The MAN6400 Series is a family of large digits which includes double and single digits. The series features the sculptured font which minimizes "gappiness" at the segment intersections. All models have right hand decimal points and are available in common anode or common cathode configuration. This device has a Grey face and clear segments to enhance ON and OFF contrast.

Features

- High Efficiency Green nitrogen-doped GaAsP on GaP
- · Large, easy to read, digits
- · Common anode or common cathode models
- · Fast switching excellent for multiplexing
- Low power consumption
- Bold solid segments that are highly legible
- Solid state reliability long operation life
- Rugged plastic construction
- · Directly compatible with integrated circuits
- High brightness with high contrast
- Categorized for Luminous Intensity (See Note 5)
- Wide angle viewing...150°
- · Low forward voltage
- Two-digit package simplifies alignment and assembly

Applications

For industrial and consumer applications such as:

- Digital readout displays
- · Instrument panels
- Point of sale equipment
- · Digital clocks
- TV and radios

MODEL NUMBERS					
Part Number Color Description I amage		Pin Out Specification			
MAN6410	High Eff. Green	2 Digit; Common Anode; Rt. Hand Decimal A		Α	
MAN6440	High Eff. Green	2 Digit; Common Cathode; Rt. Hand Decimal A B		В	
MAN6460	High Eff. Green	Single Digit; Common Anode; Rt. Hand Decimal B		С	
MAN6980	High Eff. Green	Single Digit; Common Cathode; Rt. Hand Decimal B D		D	



HIGH EFFICIENCY GREEN MAN6400 SERIES

RECOMMENDED OPTICAL FILTERS			
For optimum ON and OFF contrast, one of the following filters or equivalents should be used over the display:			
Device Type	Filter		
MAN6400 Series	Panelgraphic Green 48 Homalite 100-1440 Green Panelgraphic Grey 10 Homalite 100-1266 Grey		

ELECTRO-OPTICAL CHARACTERISTICS

(Per Diode 25°C Free Air Temperature Unless Otherwise Specified)

2200 565 30 2.1 2.1	2.8 2.8	μcd nm nm V	$I_F = 10 \text{ mA}$ $I_F = 20 \text{ mA}$ $I_F = 20 \text{ mA}$
30 2.1 2.1	_	nm V V	
2.1 2.1	_	V V	
2.1	_	V	
26			
26		Ω	I _F = 20 mA I _F = 20 mA
35 35		pF pF	V = 0 V = 0
	100	μA uA	$V_{R} = 3.0V$ $V_{R} = 3.0V$
		100	

ABSOLUTE MAXIMUM RATINGS		
	MAN64X0	
Power dissipation at 25°C ambient	600mW	
Derate linearly from 50°C		
Storage and operating temperature	-40°C to +85°C	
Continuous forward current		
Total		
Per segment	30 mA	
Decimal point	30 mA	
Reverse voltage		
Per segment Per segment	6.0 V	
Decimal point	6.0 V	
Soldering time at 260°C (See Notes 3 and 4)	5 sec.	



HIGH EFFICIENCY GREEN MAN6400 SERIES

TYPICAL THERMAL CHARACTERISTICS	
Thermal resistance junction to free air φ _{JA}	160°C/W
Wavelength temperature coefficient (case temperature)	1.0Å/°C
Forward voltage temperature coefficient	-2.0 mV/°C

Notes:

- 1. The digit average Luminous Intensity is obtained by summing the Luminous Intensity of each segment and dividing by the total number of segments. Intensity will not vary more than ±33.3% between all segments within a digit.
- 2. The curve in Figure 3 is normalized to the brightness at 25°C to indicate the relative efficiency over the operating temperature range.
- 3. Leads of the device immersed to 1/16 inch from the body. Maximum device surface temperature is 140°C.
- 4. For flux removal, Freon TF, Freon TE, Isoproponal or water may be used up to their boiling points.
- 5. All displays are categorized for Luminous Intensity. The Intensity category is marked on each part as a suffix letter to the part number.

ELECTRICAL CONNECTIONS						
Pin	ELECTRICAL CONNECTIONS					
No.	A MAN6410	B MAN6440	C MAN6460	D MAN6480		
1	Cathode E 1	Anode E 1	Cathode E	Anode E		
2	Cathode D 1	Anode D 1	Cathode D	Anode D		
3	Cathode C 1	Anode C 1	Common Anode	Common Cathode		
4	Cathode D.P. 1	Anode D.P. 1	Cathode C	Anode C		
5	Cathode E 2	Anode E 2	Cathode D.P.	Anode D.P.		
6	Cathode D 2	Anode D 2	Cathode B	Anode B		
7	Cathode G 2	Anode G 2	Cathode A	Anode A		
8	Cathode C 2	Anode C 2	Common Anode	Common Cathode		
9	Cathode D.P. 2	Anode D.P. 2	Cathode F	Anode F		
10	Cathode B 2	Anode B 2	Cathode G	Anode G		
11	Cathode A 2	Anode A 2				
12	Cathode F 2	Anode F 2				
13	Anode Digit 2	Cathode Digit 2				
14	Anode Digit 1	Cathode Digit 1				
15	Cathode B 1	Anode B 1				
16	Cathode A 1	Anode A 1				
17	Cathode G 1	Anode G 1				
18	Cathode F 1	Anode F 1				

HIGH EFFICIENCY GREEN MAN6400 SERIES

TYPICAL CHARACTERISTIC CURVES

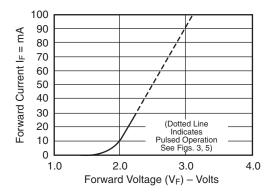


Fig. 1 Forward Current vs. Forward Voltage

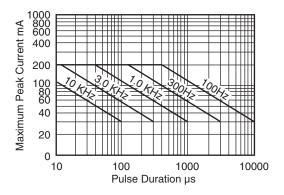


Fig. 3 Maximum Peak Current vs. Pulse Duration

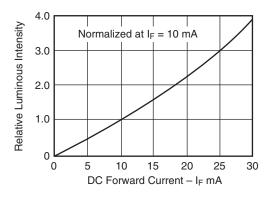


Fig. 2. Relative Luminous Intensity vs. DC Forward Current

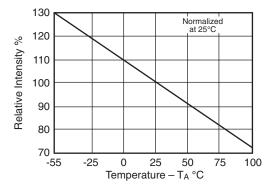


Fig. 4 Relative Luminous Intensity vs. Temperature

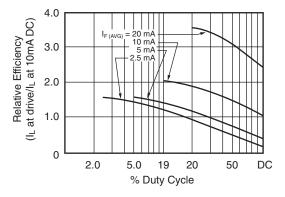
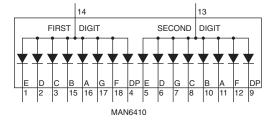


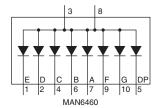
Fig. 5 Relative Efficiency vs. Duty Cycle

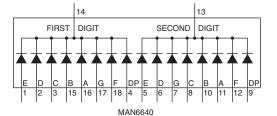


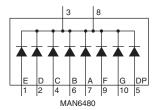
HIGH EFFICIENCY GREEN MAN6400 SERIES

INTERNAL CONNECTIONS











HIGH EFFICIENCY GREEN MAN6400 SERIES

DISCLAIMER

FAIRCHILD SEMICONDUCTOR RESERVES THE RIGHT TO MAKE CHANGES WITHOUT FURTHER NOTICE TO ANY PRODUCTS HEREIN TO IMPROVE RELIABILITY, FUNCTION OR DESIGN. FAIRCHILD DOES NOT ASSUME ANY LIABILITY ARISING OUT OF THE APPLICATION OR USE OF ANY PRODUCT OR CIRCUIT DESCRIBED HEREIN; NEITHER DOES IT CONVEY ANY LICENSE UNDER ITS PATENT RIGHTS, NOR THE RIGHTS OF OTHERS.

LIFE SUPPORT POLICY

FAIRCHILD'S PRODUCTS ARE NOT AUTHORIZED FOR USE AS CRITICAL COMPONENTS IN LIFE SUPPORT DEVICES OR SYSTEMS WITHOUT THE EXPRESS WRITTEN APPROVAL OF THE PRESIDENT OF FAIRCHILD SEMICONDUCTOR CORPORATION. As used herein:

- Life support devices or systems are devices or systems which, (a) are intended for surgical implant into the body, or (b) support or sustain life, and (c) whose failure to perform when properly used in accordance with instructions for use provided in the labeling, can be reasonably expected to result in a significant injury of the user.
- A critical component in any component of a life support device or system whose failure to perform can be reasonably expected to cause the failure of the life support device or system, or to affect its safety or effectiveness.