

Chipsmall Limited consists of a professional team with an average of over 10 year of expertise in the distribution of electronic components. Based in Hongkong, we have already established firm and mutual-benefit business relationships with customers from, Europe, America and south Asia, supplying obsolete and hard-to-find components to meet their specific needs.

With the principle of "Quality Parts, Customers Priority, Honest Operation, and Considerate Service", our business mainly focus on the distribution of electronic components. Line cards we deal with include Microchip, ALPS, ROHM, Xilinx, Pulse, ON, Everlight and Freescale. Main products comprise IC, Modules, Potentiometer, IC Socket, Relay, Connector. Our parts cover such applications as commercial, industrial, and automotives areas.

We are looking forward to setting up business relationship with you and hope to provide you with the best service and solution. Let us make a better world for our industry!



Contact us

Tel: +86-755-8981 8866 Fax: +86-755-8427 6832

Email & Skype: info@chipsmall.com Web: www.chipsmall.com

Address: A1208, Overseas Decoration Building, #122 Zhenhua RD., Futian, Shenzhen, China









MASM-14 14mm Close-Differential Reed Switch





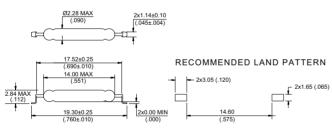
Agency Approvals

Agency	Agency File Number	Ampere-Turns Range
c FU °us	E47258 E471070	10-30 AT
€x>	DEMKO 14 ATEX 1393U	10-30 AT

Dimensions

Dimensions in mm (inch)

Electrical Ratings



Note: Land pattern is Littelfuse recommendation only. User is responsible for proper PCB design.

Description

The MASM-14 surface mount reed switch is a close-differential, sub-miniature, normally open switch with a 14mm long x 2.28mm diameter (0.551" x 0.090") glass envelope, capable of switching 200Vdc at 10W.

This reed switch is a surface mount version of MACD-14. It has high insulation resistance of 10^{10} ohms minimum and a contact resistance of less than 100 milliohms. Both reed switches are intended for use in applications that require low hysteresis between Pull-In and Drop-Out values.

Features

- Surface mount normally open switch
- Capable of switching 200Vdc or 0.5A at up to 10W
- Low close/open hysteresis (close differential)

Benefits

- Hermetically sealed switch contacts are not affected by and have no effect on their external environment
- Zero operating power required for contact closure
- Excellent for switching microcontroller logic level loads

Applications

- Position Sensing
- Level Sensing
- Security

- Industrial Controls
- · Office Equipment
- Home Appliances

Switch Type

Contact Form	A (SPST-NO)
Materials	Body: Glass Leads: Tin-plated Ni-Fe wire

Note: SPST-NO = Single-pole, single-throw, normally open

Contact Rating ¹		W/VA - max.	10
Voltage ³	Switching ² Breakdown ⁴	Vdc - max. Vac - max. Vdc - min.	200 140 200
Current ³	Switching ² Carry	Adc - max. Aac - max. Adc - max.	0.50 0.35 1.00
Resistance	Contact, Initial Insulation	Ω - max. Ω - min.	0.100 10 ¹⁰
Capacitance	Contact	pF - typ.	0.3
Temperature	Operating Storage ⁵	°C °C	-40 to +125 -65 to +125

Notes:

- 1. Contact rating Product of the switching voltage and current should never exceed the wattage rating. Contact Littelfuse for additional load/life information.
- 2. When switching inductive and/or capacitive loads, the effects of transient voltages and/or currents should be considered. Refer to Application Notes AN108A and AN107 for details.
- 3. Electrical Load Life Expectancy Contact Littelfuse with voltage, current values along with type of load.
- 4. Breakdown Voltage per MIL-STD-202, Method 301.
- 5. Storage Temperature Long time exposure at elevated temperature may degrade solderability of the leads.

© 2015 Littelfuse littelfuse.com



MASM-14 14mm Close-Differential Reed Switch

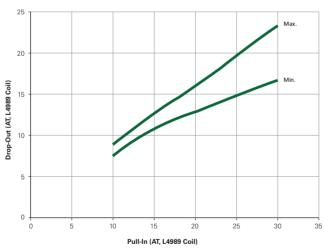
Product Characteristics

Operating Characteristics							
Operate Time ¹		0.6ms - max.					
Release Time ¹		0.2ms - max.					
Shock ²	11ms 1/2 sine wave	100G - max.					
Vibration ²	50-2000 Hertz	30G - max.					
Resonant Frequency		5.3kHz typ					
Magnetic Characteristics							
Pull-In Range ³	Ampere Turns	10-15, 15-20, 20-25, 25-30					
Rating Sensitivity ⁴	Ampere Turns	20					
Test Coil		L4989					

Notae

- 1. Operate (including bounce)/Release Time per EIA/NARM RS-421-A, diode suppressed coil (Coil II).
- 2. Shock and Vibration per EIA/NARM RS-421-A and MIL-STD-202.
- 3. Pull-In Range Contact Littelfuse for narrower AT ranges available. These AT ranges are the before modification AT of the MACD-14.
- 4. Rating Sensitivity The value at which contact ratings and operating characteristics are determined. Derating may be required below this value.

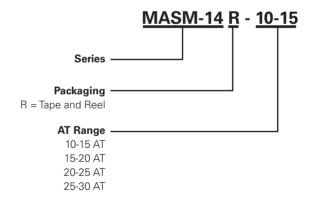
Drop-Out vs. Pull-In Chart



Note:

Chart represents the range of Drop Out, min to max for a given Pull-In value of the MACD-14 prior to modification into the MASM-14.

Part Numbering System



Additional Information







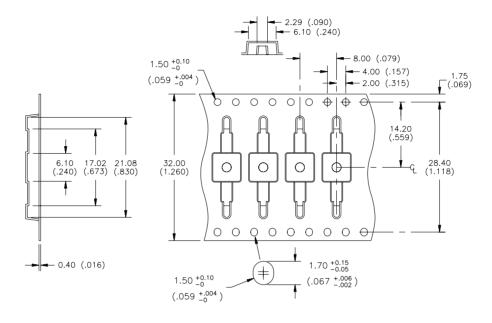
Packaging

Packaging Option	Packaging Specification	Quantity	Quantity & Packaging Code	Taping Width
Tape and Reel	EIA-RS-481-1	3000	R	32mm



MASM-14 14mm Close-Differential Reed Switch

TAPE DIMENSIONS mm (inch)



REEL DIMENSIONS mm (inch)

