imall

Chipsmall Limited consists of a professional team with an average of over 10 year of expertise in the distribution of electronic components. Based in Hongkong, we have already established firm and mutual-benefit business relationships with customers from, Europe, America and south Asia, supplying obsolete and hard-to-find components to meet their specific needs.

With the principle of "Quality Parts, Customers Priority, Honest Operation, and Considerate Service", our business mainly focus on the distribution of electronic components. Line cards we deal with include Microchip, ALPS, ROHM, Xilinx, Pulse, ON, Everlight and Freescale. Main products comprise IC, Modules, Potentiometer, IC Socket, Relay, Connector. Our parts cover such applications as commercial, industrial, and automotives areas.

We are looking forward to setting up business relationship with you and hope to provide you with the best service and solution. Let us make a better world for our industry!



Contact us

Tel: +86-755-8981 8866 Fax: +86-755-8427 6832 Email & Skype: info@chipsmall.com Web: www.chipsmall.com Address: A1208, Overseas Decoration Building, #122 Zhenhua RD., Futian, Shenzhen, China



МАСОМ

GaAs Broadband SPDT Switch DC - 6.0 GHz

Features

- UNII, Hiperlan, and 802.11a+b/g Applications
- Broadband Performance: DC-6 GHz
- Low Insertion Loss: 0.9 dB at 6 GHz
- High Isolation: 28 dB Typical
- Fast Switching Speed: 0.5 µm GaAs PHEMT
- High Power: 36 dBm P1dB
- Fast Settling for Low Gate Lag Requirements
- Lead-Free 3 mm 12-lead PQFN Package
- 100% Matte Tin Plating over Copper
- Halogen-Free "Green" Mold Compound
- RoHS* Compliant and 260°C Reflow Compatible

Description

M/A-COM's MASW-007588 is a broadband GaAs PHEMT MMIC SPDT switch in a low cost, lead-free 3 mm 12-lead PQFN package. The MASW-007588 is ideally suited for applications where very small size and low cost are required.

The MASW-007588, with its small size and low height, is ideal for 802.11a and 802.11b/g PC card and access point applications.

The MASW-007588 delivers high isolation, low insertion loss and high linearity up to 6 GHz.

The MASW-007588 is fabricated using a 0.5 micron gate length GaAs PHEMT process. The process features full passivation for performance and reliability.

Ordering Information¹

Part Number	Package
MASW-007588-TR3000	3000 piece reel
MASW-007588-000SMB	Sample Test Board (Includes 5 Samples)

1. Reference Application Note M513 for reel size information.

Functional Schematic

GND

GND

GND

Pin Configuration

PIN No.	PIN Name	Description		
1	VC1	Control 1		
2	RF1	RF Port 1		
3	GND	Ground		
4	GND	Ground		
5	GND	Ground		
6	GND	Ground		
7	GND	Ground		
8	RF2	RF Port 2		
9	VC2	Control 2		
10	GND	Ground		
11	RFC	RF Input		
12	GND	Ground		
13	Paddle ²	RF and DC Ground		

2. The exposed pad centered on the package bottom must be connected to RF and DC ground.

Absolute Maximum Ratings ^{3,4}

Parameter	Absolute Maximum		
Input Power @ 3 V Control	+37 dBm		
Input Power @ 5 V Control	+39 dBm		
Operating Voltage	+8.5 volts		
Operating Temperature	-40°C to +85°C		
Storage Temperature	-65°C to +150°C		

3. Exceeding any one or combination of these limits may cause permanent damage to this device.

 M/A-COM does not recommend sustained operation near these survivability limits.

* Restrictions on Hazardous Substances, European Union Directive 002/95/EC.

1

M/A-COM Technology Solutions Inc. (MACOM) and its affiliates reserve the right to make changes to the product(s) or information contained herein without notice. Visit www.macom.com for additional data sheets and product information.

Rev. V1



GaAs Broadband SPDT Switch DC - 6.0 GHz

Rev. V1

Electrical Specifications⁵: $T_A = 25^{\circ}C$, $Z_0 = 50\Omega$, Vc = 0 V/3 V, Pin = 0 dBm

Parameter	Test Conditions	Units	Min.	Тур.	Max.
Insertion Loss	2.4 GHz 5.3 GHz 5.8 GHz	dB dB dB		0.70 0.85 0.85	1.05 1.2 1.2
Isolation	2.4 GHz 5.3 GHz 5.8 GHz	dB dB dB	24 23 21	29 28 26	
Return Loss	DC - 6 GHz	dB		20	—
IP2	Two Tone, +15 dBm/Tone, 5 MHz Spacing, >50 MHz 2.4 GHz, Vc = 3.0 V 5.8 GHz, Vc = 3.0 V 2.4 GHz, Vc = 5.0 V 5.8 GHz, Vc = 5.0 V	dBm dBm dBm dBm		98 81 107 87	
IIP3	Two Tone, +15 dBm/Tone, 5 MHz Spacing, >50 MHz 2.4 GHz, Vc = 3.0 V 5.8 GHz, Vc = 3.0 V 2.4 GHz, Vc = 3.0 V 5.8 GHz, Vc = 5.0 V 5.8 GHz, Vc = 5.0 V	dBm dBm dBm dBm		57 53 57 54	
Input P-1dB	2.4 GHz 5.3 GHz 5.8 GHz	dBm dBm dBm		40 36 37	
2nd Harmonic	2.4 GHz, Pin = +20 dBm 5.8 GHz, Pin = +20 dBm	dBm dBm	_	-72 -69	_
3rd Harmonic	2.4 GHz, Pin = +20 dBm 5.8 GHz, Pin = +20 dBm	dBm dBm	_	-85 -75	_
T-rise, T-fall	10% to 90% RF and 90% to 10% RF	nS		55	—
Ton, Toff	50% control to 90% RF, and 50% control to 10% RF			80	—
Transients	_	mV		14	—
Control Current	Vc = 3 V	μA		15	25

Truth Table 5,6,7

Control V1	Control V2	RFC-RF1 RFC-RF	
1	0	On	Off
0	1	Off	On

5. For positive voltage control, external DC blocking capacitors are required on all RF ports.

 Differential voltage, V(state 1) - V(state 0), must be +2.7 V minimum and must not exceed +5 V.

7. $0 = 0 \pm 0.2$ V, 1 = +2.9 V to +5 V.

Handling Procedures

Please observe the following precautions to avoid damage:

Static Sensitivity

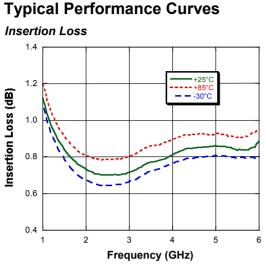
Gallium Arsenide Integrated Circuits are sensitive to electrostatic discharge (ESD) and can be damaged by static electricity. Proper ESD control techniques should be used when handling these devices.

M/A-COM Technology Solutions Inc. (MACOM) and its affiliates reserve the right to make changes to the product(s) or information contained herein without notice. Visit <u>www.macom.com</u> for additional data sheets and product information.

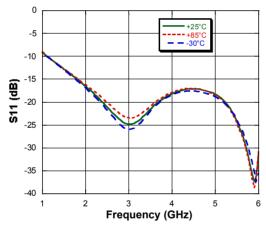
GaAs Broadband SPDT Switch DC - 6.0 GHz

MACOM

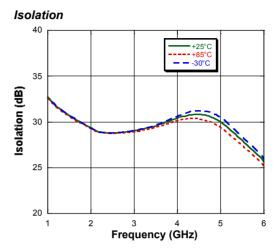
Rev. V1



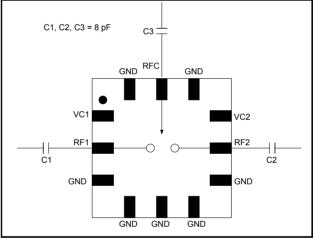


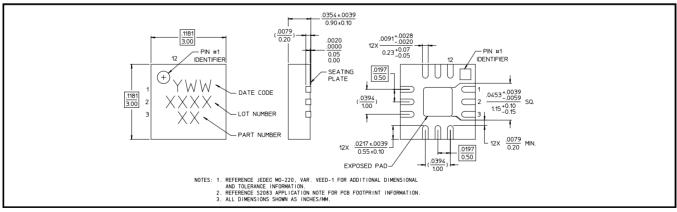


Lead-Free 3 mm 12-lead PQFN[†]



Application Schematic





[†] Reference Application Note M538 for lead-free solder reflow recommendations.

M/A-COM Technology Solutions Inc. (MACOM) and its affiliates reserve the right to make changes to the product(s) or information contained herein without notice. Visit www.macom.com for additional data sheets and product information.

GaAs Broadband SPDT Switch DC - 6.0 GHz



Rev. V1

M/A-COM Technology Solutions Inc. All rights reserved.

Information in this document is provided in connection with M/A-COM Technology Solutions Inc ("MACOM") products. These materials are provided by MACOM as a service to its customers and may be used for informational purposes only. Except as provided in MACOM's Terms and Conditions of Sale for such products or in any separate agreement related to this document, MACOM assumes no liability whatsoever. MACOM assumes no responsibility for errors or omissions in these materials. MACOM may make changes to specifications and product descriptions at any time, without notice. MACOM makes no commitment to update the information and shall have no responsibility whatsoever for conflicts or incompatibilities arising from future changes to its specifications and product descriptions. No license, express or implied, by estoppels or otherwise, to any intellectual property rights is granted by this document.

THESE MATERIALS ARE PROVIDED "AS IS" WITHOUT WARRANTY OF ANY KIND, EITHER EXPRESS OR IMPLIED, RELATING TO SALE AND/OR USE OF MACOM PRODUCTS INCLUDING LIABILITY OR WARRANTIES RELATING TO FITNESS FOR A PARTICULAR PURPOSE, CONSEQUENTIAL OR INCIDENTAL DAMAGES, MERCHANTABILITY, OR INFRINGEMENT OF ANY PATENT, COPYRIGHT OR OTHER INTELLECTUAL PROPERTY RIGHT. MACOM FURTHER DOES NOT WARRANT THE ACCURACY OR COMPLETENESS OF THE INFORMATION, TEXT, GRAPHICS OR OTHER ITEMS CONTAINED WITHIN THESE MATERIALS. MACOM SHALL NOT BE LIABLE FOR ANY SPECIAL, INDIRECT, INCIDENTAL, OR CONSEQUENTIAL DAMAGES, INCLUDING WITHOUT LIMITATION, LOST REVENUES OR LOST PROFITS, WHICH MAY RESULT FROM THE USE OF THESE MATERIALS.

MACOM products are not intended for use in medical, lifesaving or life sustaining applications. MACOM customers using or selling MACOM products for use in such applications do so at their own risk and agree to fully indemnify MACOM for any damages resulting from such improper use or sale.

Δ

M/A-COM Technology Solutions Inc. (MACOM) and its affiliates reserve the right to make changes to the product(s) or information contained herein without notice. Visit <u>www.macom.com</u> for additional data sheets and product information.