# imall

Chipsmall Limited consists of a professional team with an average of over 10 year of expertise in the distribution of electronic components. Based in Hongkong, we have already established firm and mutual-benefit business relationships with customers from, Europe, America and south Asia, supplying obsolete and hard-to-find components to meet their specific needs.

With the principle of "Quality Parts, Customers Priority, Honest Operation, and Considerate Service", our business mainly focus on the distribution of electronic components. Line cards we deal with include Microchip, ALPS, ROHM, Xilinx, Pulse, ON, Everlight and Freescale. Main products comprise IC, Modules, Potentiometer, IC Socket, Relay, Connector. Our parts cover such applications as commercial, industrial, and automotives areas.

We are looking forward to setting up business relationship with you and hope to provide you with the best service and solution. Let us make a better world for our industry!



### Contact us

Tel: +86-755-8981 8866 Fax: +86-755-8427 6832 Email & Skype: info@chipsmall.com Web: www.chipsmall.com Address: A1208, Overseas Decoration Building, #122 Zhenhua RD., Futian, Shenzhen, China





#### GaAs SPDT Terminated Switch DC - 2.5 GHz

#### Features

- Very Low Power Consumption
- High Isolation: 30 dB up to 2 GHz
- Very High Intercept Point: 46 dBm IP<sub>3</sub>
- Nanosecond Switching Speed
- Temperature Range: -40°C to +85°C
- Lead-Free SOIC-8 Package
- 100% Matte Tin Plating over Copper
- Halogen-Free "Green" Mold Compound
- 260°C Reflow Compatible
- RoHS\* Compliant Version of SW-338

#### Description

M/A-COM's MASWSS0180 is a GaAs MMIC SPDT terminated switch in a lead-free SOIC 8-lead surface mount plastic package. The MASWSS0180 is ideally suited for use where very low power consumption is required.

Typical applications include transmit/receive switching, switch matrices, and filter banks in systems such as radio and cellular equipment, PCM, GPS, fiber optic modules, and other battery powered radio equipment.

The MASWSS0180 is fabricated with a monolithic GaAs MMIC using a mature 1-micron process. The process features full chip passivation for increased performance and reliability.

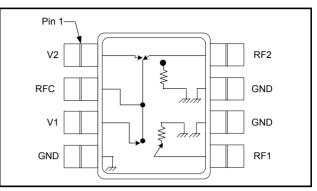
#### Ordering Information <sup>1,2</sup>

Part Number	Package	
MASWSS0180	Bulk Packaging	
MASWSS0180TR	1000 piece reel	
MASWSS0180SMB	Sample Test Board	

1. Reference Application Note M513 for reel size information.

2. All sample boards include 5 loose parts.

#### Functional Schematic



#### **Pin Configuration**

Pin No.	Function	Pin No.	Function	
1	V2	5	RF Port 1	
2	RF Common	6	Ground	
3	V1	7	Ground	
4	Ground	8	RF Port 2	

#### Absolute Maximum Ratings <sup>3,4</sup>

Parameter	Absolute Maximum
Input Power 0.05 GHz 0.5 - 2.0 GHz	+27 dBm +34 dBm
Control Voltage	-8.5 V <u>&lt;</u> V <sub>C</sub> <u>&lt;</u> + 5 V
Operating Temperature	-40°C to +85°C
Storage Temperature	-65°C to +150°C

Exceeding any one or combination of these limits may cause permanent damage to this device.

 M/A-COM does not recommend sustained operation near these survivability limits.

\* Restrictions on Hazardous Substances, European Union Directive 2002/95/EC.

M/A-COM Technology Solutions Inc. (MACOM) and its affiliates reserve the right to make changes to the product(s) or information contained herein without notice. Visit www.macom.com for additional data sheets and product information.

Rev. V2

<sup>1</sup> 



#### **GaAs SPDT Terminated Switch** DC - 2.5 GHz

Rev. V2

#### Electrical Specifications: $T_A = 25^{\circ}C$ , $V_C = 0 V / -2.9 V$ , $Z_0 = 50 \Omega$

Parameter	Test Conditions	Units	Min.	Typ. ⁵	Max.
Insertion Loss	DC - 0.5 GHz 0.5 - 1.0 GHz 1.0 - 2.0 GHz	dB dB dB		0.55 0.60 0.65	 0.7 
Isolation	DC - 0.5 GHz 0.5 - 1.0 GHz 1.0 - 2.0 GHz		 36 	50 43 35	
VSWR On/Off	DC - 2.0 GHz	Ratio	_	1.1:1	
Trise, Tfall	10% to 90% RF, 90% to 10 % RF	nS		10	
Ton, Toff	50% Control to 90% RF, 50% Control to 10% RF	nS	_	20	
Transients	In-Band	mV	_	25	_
1 dB Compression Point	Input Power 50 MHz @ 2.9V 1.0 GHz @ 2.9V 50 MHz @ 5.0V 1.0 GHz @ 5.0V	dBm dBm dBm dBm	 	15 16 26 27	
2nd Order Intercept	Measured Relative to Input Power (for two-tone input power up to +5 dBm) 50 MHz @ 2.9V 1.0 GHz @ 2.9V 50 MHz @ 5.0V 1.0 GHz @ 5.0V		 	46 52 63 82	
Measured Relative to Input Power (for two-tone input power up to +5 dBm) 50 MHz @ 2.9V 1.0 GHz @ 2.9V 50 MHz @ 5.0V 1.0 GHz @ 5.0V		dBm dBm dBm dBm	 	27 27 47 50	   
Control Current	V <sub>C</sub>   = 2.9 V	μA	_	15	35

5. Typical values represent performance at middle of frequency range noted.

#### Truth Table <sup>6</sup>

Control Inputs		Condition of Switch RF Common to Each RF Port	
V1	V2	RFC-RF1	RFC-RF2
1	0	ON	OFF
0	1	OFF	ON

6. 0 = 0 V  $\pm$  0.2 V, 1 = -2.9 V to -5.0 V

#### Handling Procedures

Please observe the following precautions to avoid damage:

#### Static Sensitivity

Gallium Arsenide Integrated Circuits are sensitive to electrostatic discharge (ESD) and can be damaged by static electricity. Proper ESD control techniques should be used when handling these devices.

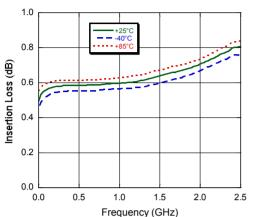
2

M/A-COM Technology Solutions Inc. (MACOM) and its affiliates reserve the right to make changes to the product(s) or information contained herein without notice. Visit www.macom.com for additional data sheets and product information.

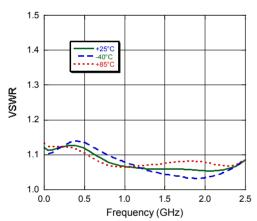
#### **GaAs SPDT Terminated Switch** DC - 2.5 GHz

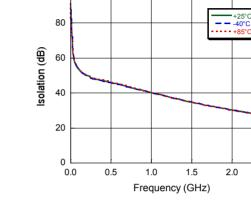
**Typical Performance Curves** 

Insertion Loss





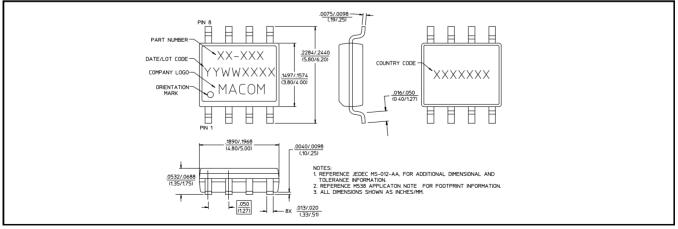




Isolation

100

#### Lead-Free SOIC-8<sup>†</sup>



† Reference Application Note M538 for lead-free solder reflow recommendations. Meets JEDEC moisture sensitivity level 1 requirements.

M/A-COM Technology Solutions Inc. (MACOM) and its affiliates reserve the right to make changes to the product(s) or information contained herein without notice. Visit www.macom.com for additional data sheets and product information.

3

MACOM

2.5

Rev. V2

GaAs SPDT Terminated Switch DC - 2.5 GHz



Rev. V2

#### M/A-COM Technology Solutions Inc. All rights reserved.

Information in this document is provided in connection with M/A-COM Technology Solutions Inc ("MACOM") products. These materials are provided by MACOM as a service to its customers and may be used for informational purposes only. Except as provided in MACOM's Terms and Conditions of Sale for such products or in any separate agreement related to this document, MACOM assumes no liability whatsoever. MACOM assumes no responsibility for errors or omissions in these materials. MACOM may make changes to specifications and product descriptions at any time, without notice. MACOM makes no commitment to update the information and shall have no responsibility whatsoever for conflicts or incompatibilities arising from future changes to its specifications and product descriptions. No license, express or implied, by estoppels or otherwise, to any intellectual property rights is granted by this document.

THESE MATERIALS ARE PROVIDED "AS IS" WITHOUT WARRANTY OF ANY KIND, EITHER EXPRESS OR IMPLIED, RELATING TO SALE AND/OR USE OF MACOM PRODUCTS INCLUDING LIABILITY OR WARRANTIES RELATING TO FITNESS FOR A PARTICULAR PURPOSE, CONSEQUENTIAL OR INCIDENTAL DAMAGES, MERCHANTABILITY, OR INFRINGEMENT OF ANY PATENT, COPYRIGHT OR OTHER INTELLECTUAL PROPERTY RIGHT. MACOM FURTHER DOES NOT WARRANT THE ACCURACY OR COMPLETENESS OF THE INFORMATION, TEXT, GRAPHICS OR OTHER ITEMS CONTAINED WITHIN THESE MATERIALS. MACOM SHALL NOT BE LIABLE FOR ANY SPECIAL, INDIRECT, INCIDENTAL, OR CONSEQUENTIAL DAMAGES, INCLUDING WITHOUT LIMITATION, LOST REVENUES OR LOST PROFITS, WHICH MAY RESULT FROM THE USE OF THESE MATERIALS.

MACOM products are not intended for use in medical, lifesaving or life sustaining applications. MACOM customers using or selling MACOM products for use in such applications do so at their own risk and agree to fully indemnify MACOM for any damages resulting from such improper use or sale.

Δ

M/A-COM Technology Solutions Inc. (MACOM) and its affiliates reserve the right to make changes to the product(s) or information contained herein without notice. Visit <u>www.macom.com</u> for additional data sheets and product information.