imall

Chipsmall Limited consists of a professional team with an average of over 10 year of expertise in the distribution of electronic components. Based in Hongkong, we have already established firm and mutual-benefit business relationships with customers from, Europe, America and south Asia, supplying obsolete and hard-to-find components to meet their specific needs.

With the principle of "Quality Parts, Customers Priority, Honest Operation, and Considerate Service", our business mainly focus on the distribution of electronic components. Line cards we deal with include Microchip, ALPS, ROHM, Xilinx, Pulse, ON, Everlight and Freescale. Main products comprise IC, Modules, Potentiometer, IC Socket, Relay, Connector. Our parts cover such applications as commercial, industrial, and automotives areas.

We are looking forward to setting up business relationship with you and hope to provide you with the best service and solution. Let us make a better world for our industry!



Contact us

Tel: +86-755-8981 8866 Fax: +86-755-8427 6832 Email & Skype: info@chipsmall.com Web: www.chipsmall.com Address: A1208, Overseas Decoration Building, #122 Zhenhua RD., Futian, Shenzhen, China



GaAs Broadband SPDT Switch DC - 6.0 GHz

Features

- 802.11a + b/g Dual Band Applications
- Broadband Performance: DC 6.0 GHz
- Low Insertion Loss: 0.75 dB @ 5.8 GHz
- High Isolation: 22 dB @ 5.8 GHz
- Fast Switching Speed: 0.5 µm GaAs PHEMT
- Lead-Free 3 mm 12-Lead PQFN Package
- 100% Matte Tin Plating over Copper
- Halogen-Free "Green" Mold Compound
- 260°C Reflow Compatible
- RoHS* Compliant Version of MASWSS0070

Description

M/A-COM's MASWSS0202 is a broadband GaAs PHEMT MMIC SPDT switch in a lead-free 3 mm 12-lead PQFN package. The MASWSS0202 is ideally suited for applications where very small size and low cost are required.

Typical applications are for WLAN IEEE 802.11a and 802.11b/g PC cards and access points. Other applications include cordless phones and base stations. Designed for high power, this SPDT switch maintains high linearity up to 6.0 GHz.

The MASWSS0202 is fabricated using a 0.5 micron gate length GaAs PHEMT process. The process features full passivation for performance and reliability.

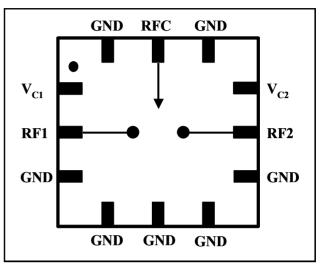
Ordering Information¹

Part Number	Package
MASWSS0202TR-3000	3000 piece reel
MASWSS0202SMB	Sample Test Board (Includes 5 Samples)

1. Reference Application Note M513 for reel size information.

Rev. V1

Functional Schematic



Pin Configuration²

Pin No.	Pin Name	Description	
1	V _{C1}	Control 1	
2	RF1	RF Port	
3	GND	Ground	
4	GND	Ground	
5	GND	Ground	
6	GND	Ground	
7	GND	Ground	
8	RF2	RF Port	
9	V _{C2}	Control 2	
10	GND	Ground	
11	RFC	RF Port	
12	GND	Ground	
13	Paddle ²	RF and DC Ground	

2. The exposed pad centered on the package bottom must be connected to RF and DC ground.

* Restrictions on Hazardous Substances, European Union Directive 2002/95/EC.

1

M/A-COM Technology Solutions Inc. (MACOM) and its affiliates reserve the right to make changes to the product(s) or information contained herein without notice. Visit www.macom.com for additional data sheets and product information.

MACOM



GaAs Broadband SPDT Switch DC - 6.0 GHz

Rev. V1

Electrical Specifications: $T_A = 25^{\circ}C$, $Z_0 = 50 \Omega$, Vc = 0 V/3 V, 8 pF Capacitor ³

Parameter	Test Conditions	Units	Min.	Тур.	Max.
Insertion Loss ⁴	2 - 3 GHz 3 - 4 GHz 4 - 5 GHz 5 - 6 GHz	dB dB dB dB	 	0.55 0.55 0.65 0.75	0.9 0.9 1.0 1.1
Isolation	2 - 6 GHz	dB	22	25	_
Return Loss	DC - 6 GHz	dB	_	20	_
IIP2	$\begin{array}{c} \mbox{Two Tone, +5 dBm / Tone, 5 MHz Spacing} \\ V_{\rm C} = 0.0 \mbox{V/3 V } @ 2.4 \mbox{ GHz} \\ V_{\rm C} = 0.0 \mbox{V/3 V } @ 5.8 \mbox{ GHz} \\ V_{\rm C} = 0.0 \mbox{V/5 V } @ 2.4 \mbox{ GHz} \\ V_{\rm C} = 0.0 \mbox{V/5 V } @ 5.8 \mbox{ GHz} \end{array}$	dBm dBm dBm dBm	 	91 81 99 91	
IIP3	Two Tone, +5 dBm / Tone, 5 MHz Spacing $V_{C} = 0.0 V/3 V @ 2.4 GHz$ $V_{C} = 0.0 V/3 V @ 5.8 GHz$ $V_{C} = 0.0 V/5 V @ 2.4 GHz$ $V_{C} = 0.0 V/5 V @ 5.8 GHz$	dBm dBm dBm dBm	 	52 50 53 51	
Input P-1dB	$V_{C} = 0.0 \text{ V/3 V } @ 2.4 \text{ GHz} \\ V_{C} = 0.0 \text{ V/3 V } @ 5.8 \text{ GHz} \\ V_{C} = 0.0 \text{ V/5 V } @ 2.4 \text{ GHz} \\ V_{C} = 0.0 \text{ V/5 V } @ 5.8 \text{ GHz} \\ \end{array}$	dBm dBm dBm dBm	 	32 29 37 35	
2nd Harmonic	2.4 GHz, P _{IN} = +20 dBm 5.3 GHz, P _{IN} = +20 dBm 5.8 GHz, P _{IN} = +20 dBm	dBc dBc dBc		-88 -91 -77	
3rd Harmonic	2.4 GHz, P _{IN} = +20 dBm 5.3 GHz, P _{IN} = +20 dBm 5.8 GHz, P _{IN} = +20 dBm	dBc dBc dBc		-87 -81 -85	
T-rise, T-fall	10% to 90% RF and 90% to 10% RF	nS	—	13	_
Ton, Toff	50% control to 90% RF, 50% control to 10% RF	nS	_	35	_
Transients	_	mV	_	14	_
Control Current	V _C = 3 V	μA	_	10	25

3. For positive voltage control, external DC blocking capacitors are required on all RF ports.

4. Insertion loss can be optimized by varying the DC blocking capacitor value.

Truth Table ⁵

Control V1	Control V2	RFC-RF1	RFC—RF2
1	0	On	Off
0	1	Off	On

5. 1 = +2.9 V to +5 V, 0 = 0 V + 0.2 V.

Absolute Maximum Ratings ^{6,7}

Parameter	Absolute Maximum	
Input Power @ 3 V Control	+32 dBm	
Input Power @ 5 V Control	+34 dBm	
Operating Voltage	+8.5 volts	
Operating Temperature	-40 [°] C to +85 [°] C	
Storage Temperature	-65°C to +150 [°] C	
6 Exceeding any one or combination of these limits may equipe		

6. Exceeding any one or combination of these limits may cause permanent damage to this device.

7. M/A-COM does not recommend sustained operation near these survivability limits.

2

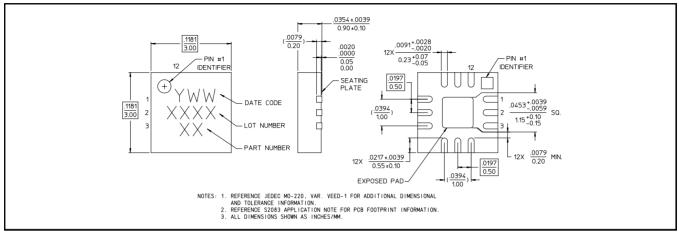
M/A-COM Technology Solutions Inc. (MACOM) and its affiliates reserve the right to make changes to the product(s) or information contained herein without notice. Visit www.macom.com for additional data sheets and product information.



GaAs Broadband SPDT Switch DC - 6.0 GHz

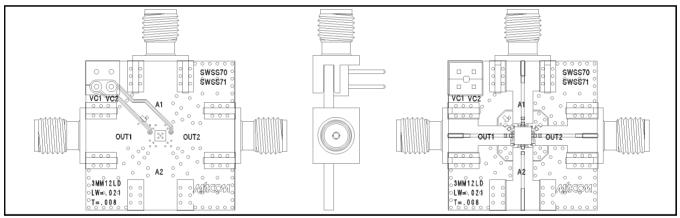
Rev. V1

Lead-Free 3 mm 12-Lead PQFN[†]

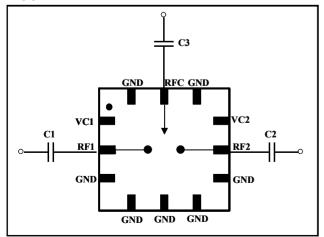


† Reference Application Note M538 for lead-free solder reflow recommendations.

Evaluation Board



Application Schematic



Application #1:

Optimized for 802.11a (5-6 GHz)

Qty.	Description	
3	Capacitor, 3.0 pF, 0402, SMT, 5% (C1-C3)	

Application #2:

Optimized for 802.11b/g (2.4 GHz)

Qty.	Description
3	Capacitor, 8.0 pF, 0402, SMT, 5% (C1-C3)

3

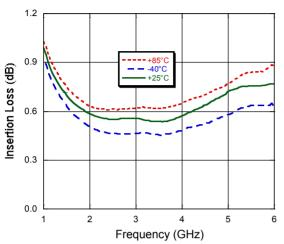
M/A-COM Technology Solutions Inc. (MACOM) and its affiliates reserve the right to make changes to the product(s) or information contained herein without notice. Visit www.macom.com for additional data sheets and product information.



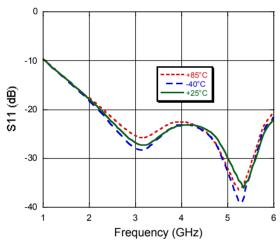
GaAs Broadband SPDT Switch DC - 6.0 GHz

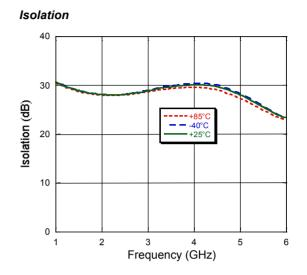
Typical Performance Curves with 0 / 3 V Control, 8 pF Capacitors

Insertion Loss



Return Loss





Qualification

Qualified to M/A-COM specification REL-201, Process Flow –2.

Handling Procedures

Please observe the following precautions to avoid damage:

Static Sensitivity

Gallium Arsenide Integrated Circuits are sensitive to electrostatic discharge (ESD) and can be damaged by static electricity. Proper ESD control techniques should be used when handling these devices.

4

M/A-COM Technology Solutions Inc. (MACOM) and its affiliates reserve the right to make changes to the product(s) or information contained herein without notice. Visit www.macom.com for additional data sheets and product information.

Rev. V1

GaAs Broadband SPDT Switch DC - 6.0 GHz



Rev. V1

M/A-COM Technology Solutions Inc. All rights reserved.

Information in this document is provided in connection with M/A-COM Technology Solutions Inc ("MACOM") products. These materials are provided by MACOM as a service to its customers and may be used for informational purposes only. Except as provided in MACOM's Terms and Conditions of Sale for such products or in any separate agreement related to this document, MACOM assumes no liability whatsoever. MACOM assumes no responsibility for errors or omissions in these materials. MACOM may make changes to specifications and product descriptions at any time, without notice. MACOM makes no commitment to update the information and shall have no responsibility whatsoever for conflicts or incompatibilities arising from future changes to its specifications and product descriptions. No license, express or implied, by estoppels or otherwise, to any intellectual property rights is granted by this document.

THESE MATERIALS ARE PROVIDED "AS IS" WITHOUT WARRANTY OF ANY KIND, EITHER EXPRESS OR IMPLIED, RELATING TO SALE AND/OR USE OF MACOM PRODUCTS INCLUDING LIABILITY OR WARRANTIES RELATING TO FITNESS FOR A PARTICULAR PURPOSE, CONSEQUENTIAL OR INCIDENTAL DAMAGES, MERCHANTABILITY, OR INFRINGEMENT OF ANY PATENT, COPYRIGHT OR OTHER INTELLECTUAL PROPERTY RIGHT. MACOM FURTHER DOES NOT WARRANT THE ACCURACY OR COMPLETENESS OF THE INFORMATION, TEXT, GRAPHICS OR OTHER ITEMS CONTAINED WITHIN THESE MATERIALS. MACOM SHALL NOT BE LIABLE FOR ANY SPECIAL, INDIRECT, INCIDENTAL, OR CONSEQUENTIAL DAMAGES, INCLUDING WITHOUT LIMITATION, LOST REVENUES OR LOST PROFITS, WHICH MAY RESULT FROM THE USE OF THESE MATERIALS.

MACOM products are not intended for use in medical, lifesaving or life sustaining applications. MACOM customers using or selling MACOM products for use in such applications do so at their own risk and agree to fully indemnify MACOM for any damages resulting from such improper use or sale.

⁵

M/A-COM Technology Solutions Inc. (MACOM) and its affiliates reserve the right to make changes to the product(s) or information contained herein without notice. Visit www.macom.com for additional data sheets and product information.