imall

Chipsmall Limited consists of a professional team with an average of over 10 year of expertise in the distribution of electronic components. Based in Hongkong, we have already established firm and mutual-benefit business relationships with customers from, Europe, America and south Asia, supplying obsolete and hard-to-find components to meet their specific needs.

With the principle of "Quality Parts, Customers Priority, Honest Operation, and Considerate Service", our business mainly focus on the distribution of electronic components. Line cards we deal with include Microchip, ALPS, ROHM, Xilinx, Pulse, ON, Everlight and Freescale. Main products comprise IC, Modules, Potentiometer, IC Socket, Relay, Connector. Our parts cover such applications as commercial, industrial, and automotives areas.

We are looking forward to setting up business relationship with you and hope to provide you with the best service and solution. Let us make a better world for our industry!



Contact us

Tel: +86-755-8981 8866 Fax: +86-755-8427 6832 Email & Skype: info@chipsmall.com Web: www.chipsmall.com Address: A1208, Overseas Decoration Building, #122 Zhenhua RD., Futian, Shenzhen, China



General Description

The MAX6375–MAX6380 are ultra-low-power circuits used for monitoring battery, power-supply, and regulated system voltages. Each detector contains a precision bandgap reference, comparator, and internally trimmed resistors that set specified trip threshold voltages. These devices provide excellent circuit reliability and low cost by eliminating external components and adjustments when monitoring nominal system voltages from 2.5V to 5V.

These circuits perform a single function: they assert an output signal whenever the V_{CC} supply voltage falls below a preset threshold. The devices are differentiated by their output logic configurations and preset threshold voltages. The MAX6375/MAX6378 (push-pull) and MAX6377/MAX6380 (open-drain) have an active-low output (\overline{OUT} is logic low when V_{CC} is below V_{TH}). The MAX6376/MAX6379 have an active-high push-pull output (OUT is logic high when V_{CC} is below V_{TH}). All parts are guaranteed to be in the correct output logic state for V_{CC} down to 1V. The detector is designed to ignore fast transients on V_{CC}. The MAX6375/MAX6376/ MAX6377 have voltage thresholds between 2.20V and 3.08V in approximately 100mV increments. The MAX6378/MAX6379/MAX6380 have voltage thresholds between 3.30V and 4.63V in approximately 100mV increments.

Ultra-low supply current of 500nA (MAX6375/MAX6376/ MAX6377) makes these parts ideal for use in portable equipment. All six devices are available in a space-saving SC70 package or in a tiny SOT23 package.

Applications

Precision Battery Monitoring

Load Switching/Power Sequencing

Power-Supply Monitoring in Digital/Analog Systems

Portable/Battery-Powered Equipment

Selector Guide appears at end of data sheet.

Features

- Ultra-Low 500nA Supply Current (MAX6375/MAX6376/MAX6377)
- Thresholds Available from 2.20V to 4.63V in Approximately 100mV Increments
- ♦ ±2.5% Threshold Accuracy Over Temperature
- Low Cost
- ♦ Available in Three Versions: Push-Pull OUT, Push-Pull OUT, and Open-Drain OUT
- Power-Supply Transient Immunity
- No External Components
- Available in Either a 3-Pin SC70 or 3-Pin SOT23 Package

Ordering Information

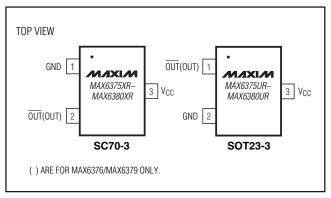
PART*	TEMP RANGE	PIN-PACKAGE
MAX6375URT	-40°C to +85°C	3 SOT23-3
MAX6375XRT	-40°C to +85°C	3 SC70-3
MAX6376URT	-40°C to +85°C	3 SOT23-3
MAX6376XRT	-40°C to +85°C	3 SC70-3

* The MAX6375/MAX6376/MAX6377 are available in factory-preset thresholds from 2.20V to 3.08V, in approximately 0.1V increments. The MAX6378/MAX6379/MAX6380 are available in factory-preset thresholds from 3.30V to 4.63V, in approximately 0.1V increments. Choose the desired threshold suffix from Table 1 and insert it in the blank spaces following R. There are 21 standard versions, with a required order increment of 2500 pieces. Sample stock is generally held on the standard versions only (see the Selector Guide). The required order increment is 10,000 pieces for nonstandard versions (Table 2). Contact factory for availability. All devices available in tape-and-reel only.

Devices are available in both leaded and lead-free packaging. Specify lead-free by replacing "-T" with "+T" when ordering.

Ordering information continued at end of data sheet

Pin Configuration



M/XI/M

_ Maxim Integrated Products 1

For pricing, delivery, and ordering information, please contact Maxim/Dallas Direct! at 1-888-629-4642, or visit Maxim's website at www.maxim-ic.com.

ABSOLUTE MAXIMUM RATINGS

Terminal Voltage (with respect to GND)

Vcc OUT, OUT (push-pull) OUT (open-drain)	0.3V to (V _{CC} + 0.3V) 0.3V to +6V
Input Current (V _{CC})	20mA
Output Current (OUT, OUT)	20mA

Continuous Power Dissipation ($T_A = +70^{\circ}C$)	
3-Pin SC70 (derate 2.17mW/°C above +70°C))174mW
3-Pin SOT23 (derate 4mW/°C above +70°C)	320mW
Operating Temperature Range	-40°C to +85°C
Storage Temperature Range6	65°C to +150°C
Junction Temperature	+150°C
Lead Temperature (soldering, 10s)	+300°C

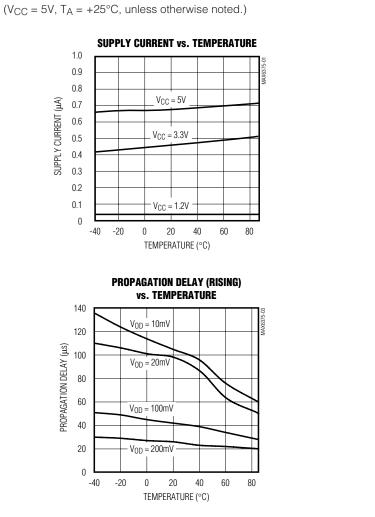
Stresses beyond those listed under "Absolute Maximum Ratings" may cause permanent damage to the device. These are stress ratings only, and functional operation of the device at these or any other conditions beyond those indicated in the operational sections of the specifications is not implied. Exposure to absolute maximum rating conditions for extended periods may affect device reliability.

ELECTRICAL CHARACTERISTICS

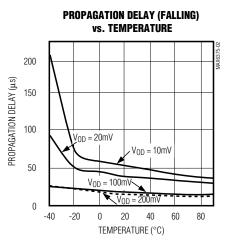
(V_{CC} = full range, $T_A = -40^{\circ}$ C to +85°C, unless otherwise noted. Typical values are at $T_A = +25^{\circ}$ C and V_{CC} = 3V.) (Note 1)

PARAMETER	SYMBOL	C	MIN	ТҮР	MAX	UNITS	
		$T_A = 0^{\circ}C \text{ to } +70^{\circ}C$		1.0		5.5	
V _{CC} Operating Range		$T_A = -40^{\circ}C \text{ to } +85^{\circ}$	C	1.2		5.5	V
Supply Current	ICC	MAX6375/76/77 on V _{CC} = 3.2V for V _{TH}	ly, V _{CC} = 3.0V for V _{TH} \leq 2.93V, > 2.93V, no load		0.5	1.0	μA
		$V_{CC} = 5.5V$, no load	d		1.0	1.75	
Voltage Threshold	VTH	Table 1	T _A = +25°C	V _{TH} - 1.5%	S V _{TH} V _{TH}	+ 1.5%	V
Voltage miesnolu	VIH		$T_{A} = -40^{\circ}C \text{ to } +85^{\circ}C$	V _{TH} - 2.5%	6 V _{TH} V _{TH}	+ 2.5%	-
Voltage Threshold Tempco	ΔV _{TH} /°C				40		ppm/°C
Propagation Delay		$V_{CC} = (V_{TH} + 100n)$	nV) to (V _{TH} - 100mV)		20		μs
Topagation Delay		$V_{CC} = (V_{TH} - 100m)$	V) to (V _{TH} + 100mV)		42		μο
OUT Output Voltage (MAX6375/MAX6377/	V _{OL}	$I_{SINK} = 1.6 \text{mA}, V_{CC} > 2.1 \text{V}, \overline{\text{OUT}} \text{ asserted}$				0.3	v
MAX6378/MAX6380)	VOL	$I_{SINK} = 100\mu A$, $V_{CC} \ge 1.2V$, \overline{OUT} asserted				0.4	v
		$I_{SOURCE} = 500\mu A$, $V_{CC} = 3.2V$, MAX6375 only		0.8 × V _{CC}			
OUT Output Voltage (MAX6375/MAX6377)	Voh	$I_{SOURCE} = 800 \mu A, V_{CC} = 4.5 V, V_{TH} \le 4.38 V$		0.8 × V _{CC}			V
		$I_{\text{SOURCE}} = 800 \mu \text{A}, V_{\text{CC}} = V_{\text{TH}(\text{MAX})}, V_{\text{TH}} \ge 4.5 \text{V}$		0.8 × Vcc			
	Voн	ISOURCE = 500 μ A, V _{CC} \geq 2.1V, OUT asserted		0.8 × V _{CC}			
	VON	$I_{SOURCE} = 50 \mu A, V$	$C_{CC} \ge 1.2V$, OUT asserted	0.8 × Vcc			
OUT Output Voltage (MAX6376/MAX6379)		I _{SINK} = 1.2mA, V _{CC} MAX6376 only	$C \ge 3.2V$, OUT not asserted,			0.3	V
(Vol	I_{SINK} = 3.2mA, V _{CC} \geq 4.5V, OUT not asserted, V _{TH} \leq 4.38V				0.4	
		$I_{SINK} = 3.2 \text{mA}, V_{CC} = V_{TH(MAX)}, V_{TH} \ge 4.5 \text{V}$				0.4	
Voltage Threshold		MAX6375/MAX637	6/MAX6377		6.3		mV
Hysteresis		MAX6378/MAX637	9/MAX6380		9.5		
Open-Drain OUT Output Leakage Current						0.1	μA

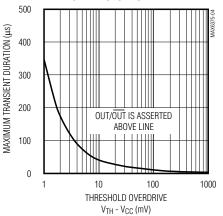
Note 1: Production tested at +25°C only. Overtemperature limits are guaranteed by design, not production tested.



Typical Operating Characteristics



MAXIMUM TRANSIENT DURATION vs. THRESHOLD OVERDRIVE



Pin Description

	Ρ	IN											
	MAX6375/MAX6377/ MAX6378/MAX6380 MAX6376/MAX6379		MAX6376/MAX6379		MAX6376/MAX6379		MAX6376/MAX6379		MAX6376/MAX6379		MAX6376/MAX6379 N		FUNCTION
SC70-3	SOT23-3	SC70-3	SOT23-3										
1	2	1	1 2		Ground								
2	1	_	_	OUT	Active-Low Output. $\overline{\text{OUT}}$ remains low while V _{CC} is below the threshold. $\overline{\text{OUT}}$ is open-drain on the MAX6377/MAX6380 and push-pull on the MAX6375/MAX6378.								
_	_	2	1	OUT	Active-High Output. OUT remains high while V_{CC} is below the threshold.								
3	3	3	3	V _{CC}	Supply Voltage								

Applications Information

Interfacing to Different Logic Voltage Components

The MAX6377/MAX6380 have an active-low, opendrain output. This output structure sinks current when OUT is asserted. Connect a pullup resistor from OUT to any supply voltage up to 5.50V (Figure 1). Select a resistor value large enough to allow a valid logic low (see *Electrical Characteristics*), and small enough to register a logic high while supplying all input current and leakage paths connected to the OUT line.

Negative-Going Vcc Transients

These devices are relatively immune to short-duration, negative-going V_{CC} transients (glitches). The *Typical Operating Characteristics* show the Maximum Transient Duration vs. Threshold Overdrive graph, for which output pulses are not generated. The graph shows the maximum pulse width that a negative-going V_{CC} transient may typically have before the devices issue output signals. As the amplitude of the transient increases, the maximum-allowable pulse width decreases.

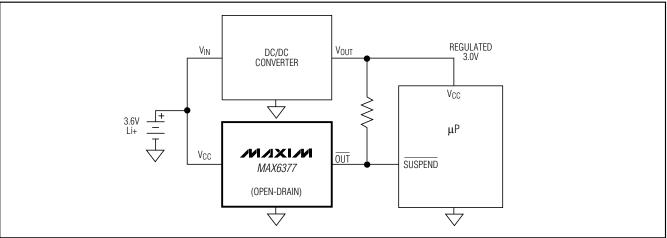


Figure 1. Interfacing to Different Logic Voltage Components

Table 1. Factory-Trimmed Reset Thresholds[‡]

		RESET THRESHOLD VOLTAGE, V _{TH} (V)				
PART	SUFFIX		T _A = +25°C			TO +85°C
		MIN	ТҮР	MAX	MIN	MAX
	22	2.167	2.200	2.233	2.145	2.250
	23	2.285	2.320	2.355	2.262	2.375
	24	2.364	2.400	2.436	2.340	2.460
MAX6375_R	25	2.462	2.500	2.537	2.437	2.562
	26	2.591	2.630	2.669	2.564	2.696
MAX6376_R	27	2.660	2.700	2.741	2.633	2.768
MAX6377_R	28	2.758	2.800	2.842	2.730	2.870
	29	2.886	2.930	2.974	2.857	3.000
	30	2.955	3.000	3.045	2.925	3.075
	31	3.034	3.080	3.126	3.003	3.150

‡Factory-trimmed reset thresholds are available in approximately 100mV increments with a 1.5% room-temperature variance.

MAX6375-MAX6380

			RESET THRESHOLD VOLTAGE, VTH (V)			
PART	SUFFIX		T _A = +25°C			C TO +85°C
		MIN	ТҮР	MAX	MIN	MAX
	33	3.250	3.300	3.350	3.217	3.383
	34	3.349	3.400	3.451	3.315	3.485
	35	3.447	3.500	3.552	3.412	3.587
	36	3.546	3.600	3.654	3.510	3.690
	37	3.644	3.700	3.755	3.607	3.792
MAX6378_R	38	3.743	3.800	3.857	3.705	3.895
	39	3.841	3.900	3.958	3.802	3.997
MAX6379_R	40	3.940	4.000	4.060	3.900	4.100
MAX6380_R	41	4.038	4.100	4.161	3.997	4.202
	42	4.137	4.200	4.263	4.095	4.305
	43	4.235	4.300	4.364	4.192	4.407
	44	4.314	4.380	4.446	4.270	4.489
	45	4.432	4.500	4.567	4.387	4.612
	46	4.560	4.630	4.699	4.514	4.746

Table 1. Factory-Trimmed Reset Thresholds[‡] (continued)

*Factory-trimmed reset thresholds are available in approximately 100mV increments with a 1.5% room-temperature variance.

PART	TOP MARK (SC70)	TOP MARK (SOT23)	ORDER INCREMENT (k)		
MAX6375_R22-T	ADH	FZHD	2.5		
MAX6375_R23-T	ADI	FZHE	2.5		
MAX6375_R24-T	_	_	10		
MAX6375_R25-T	—	_	10		
MAX6375_R26-T	ACZ	FZHC	2.5		
MAX6375_R27-T	_	_	10		
MAX6375_R28-T	—	_	10		
MAX6375_R29-T	ADJ	FZHF	2.5		
MAX6375_R30-T	—	_	10		
MAX6375_R31-T	ADK	FZHG	2.5		
MAX6376_R22-T	ADL	FZHH	2.5		
MAX6376_R23-T	ADM	FZHI	2.5		
MAX6376_R24-T	—	_	10		
MAX6376_R25-T	_	_	10		
MAX6376_R26-T	ADN	FZHJ	2.5		
MAX6376_R27-T		_	10		
MAX6376_R28-T	—	_	10		
MAX6376_R29-T	ADA	FZHK	2.5		

Table 2. Device Marking Codes and Minimum Order Increments

PART	TOP MARK (SC70)	TOP MARK (SOT23)	ORDER INCREMENT (k)		
MAX6376_R30-T	_	_	10		
MAX6376_R31-T	ADO	FZHL	2.5		
MAX6377_R22-T	ADP	FZHM	2.5		
MAX6377_R23-T	ADB	FZHN	2.5		
MAX6377_R24-T	—	_	10		
MAX6377_R25-T	_	_	10		
MAX6377_R26-T	ACQ	FZHO	2.5		
MAX6377_R27-T	_		10		
MAX6377_R28-T	_		10		
MAX6377_R29-T	ADC	FZHP	2.5		
MAX6377_R30-T	—		10		
MAX6377_R31-T	ADR	FZHQ	2.5		
MAX6378_R33-T	—	_	10		
MAX6378_R34-T	_	_	10		
MAX6378_R35-T	_	_	10		
MAX6378_R36-T			10		
MAX6378_R37-T	_	_	10		
MAX6378_R38-T			10		



Table 2. Device Marking Codes and Minimum Order Increments (continued)

		<u> </u>	
PART	TOP MARK (SC70)	TOP MARK (SOT23)	ORDER INCREMENT (k)
MAX6378_R39-T	_	_	10
MAX6378_R40-T	_		10
MAX6378_R41-T	_		10
MAX6378_R42-T	_		10
MAX6378_R43-T	_		10
MAX6378_R44-T	ADS	FZHU	2.5
MAX6378_R45-T	_	_	10
MAX6378_R46-T	ADD	FZHV	2.5
MAX6379_R33-T	_		10
MAX6379_R34-T	_		10
MAX6379_R35-T	—	—	10
MAX6379_R36-T	_		10
MAX6379_R37-T	_		10
MAX6379_R38-T	_		10
MAX6379_R39-T	_		10
MAX6379_R40-T	_	_	10
MAX6379_R41-T	_		10
MAX6379_R42-T	_	_	10

Sel	ector	Guide
(Standard	Versi	ons**)

PART	NOMINAL V _{TH} (V)
MAX63 R46-T	4.63
MAX63 R44-T	4.38
MAX63 R31-T	3.08
MAX63 R29-T	2.93
MAX63 R26-T	2.63
MAX63 R23-T	2.32
MAX63 R22-T	2.20

**Sample stock is generally held on all standard versions. Contact factory for availability of nonstandard versions.

Chip Information

TRANSISTOR COUNT: 419

`````````````````````````````````				
PART	TOP MARK (SC70)	TOP MARK (SOT23)	ORDER INCREMENT (k)	
MAX6379_R43-T	_	_	10	
MAX6379_R44-T	ADE	FZHW	2.5	
MAX6379_R45-T	_	_	10	
MAX6379_R46-T	ADT	FZHX	2.5	
MAX6380_R33-T	_	_	10	
MAX6380_R34-T	_		10	
MAX6380_R35-T	_	_	10	
MAX6380_R36-T	_		10	
MAX6380_R37-T	_	_	10	
MAX6380_R38-T	_	_	10	
MAX6380_R39-T		_	10	
MAX6380_R40-T	_	_	10	
MAX6380_R41-T	_	_	10	
MAX6380_R42-T	_	_	10	
MAX6380_R43-T		_	10	
MAX6380_R44-T	ADU	FZHY	2.5	
MAX6380_R45-T		_	10	
MAX6380_R46-T	ADF	FZHZ	2.5	

## Ordering Information (continued)

PART*   TEMP RANGE   PIN-PACKAGE     MAX6377URT   -40°C to +85°C   3 SOT23-3     MAX6377XRT   -40°C to +85°C   3 SOT23-3     MAX6378URT   -40°C to +85°C   3 SOT23-3     MAX6378URT   -40°C to +85°C   3 SOT23-3     MAX6378XRT   -40°C to +85°C   3 SOT23-3     MAX6379URT   -40°C to +85°C   3 SOT23-3     MAX6379XRT   -40°C to +85°C   3 SOT23-3     MAX6380URT   -40°C to +85°C   3 SOT23-3			
MAX6377XRT -40°C to +85°C 3 SC70-3   MAX6378URT -40°C to +85°C 3 SOT23-3   MAX6378XRT -40°C to +85°C 3 SC70-3   MAX6379URT -40°C to +85°C 3 SOT23-3   MAX6379XRT -40°C to +85°C 3 SOT23-3   MAX6379XRT -40°C to +85°C 3 SOT23-3   MAX6380URT -40°C to +85°C 3 SOT23-3	PART*	TEMP RANGE	PIN-PACKAGE
MAX6378URT -40°C to +85°C 3 SOT23-3   MAX6378XRT -40°C to +85°C 3 SC70-3   MAX6379URT -40°C to +85°C 3 SOT23-3   MAX6379XRT -40°C to +85°C 3 SOT23-3   MAX6379XRT -40°C to +85°C 3 SC70-3   MAX6380URT -40°C to +85°C 3 SOT23-3	MAX6377URT	-40°C to +85°C	3 SOT23-3
MAX6378XRT -40°C to +85°C 3 SC70-3   MAX6379URT -40°C to +85°C 3 SOT23-3   MAX6379XRT -40°C to +85°C 3 SC70-3   MAX6380URT -40°C to +85°C 3 SOT23-3	MAX6377XRT	-40°C to +85°C	3 SC70-3
MAX6379URT   -40°C to +85°C   3 SOT23-3     MAX6379XRT   -40°C to +85°C   3 SC70-3     MAX6380URT   -40°C to +85°C   3 SOT23-3	MAX6378URT	-40°C to +85°C	3 SOT23-3
MAX6379XRT -40°C to +85°C 3 SC70-3   MAX6380URT -40°C to +85°C 3 SOT23-3	MAX6378XRT	-40°C to +85°C	3 SC70-3
MAX6380URT -40°C to +85°C 3 SOT23-3	MAX6379URT	-40°C to +85°C	3 SOT23-3
	MAX6379XRT	-40°C to +85°C	3 SC70-3
MAX6380XR -T -40°C to +85°C 3 SC70-3	MAX6380URT	-40°C to +85°C	3 SOT23-3
	MAX6380XRT	-40°C to +85°C	3 SC70-3

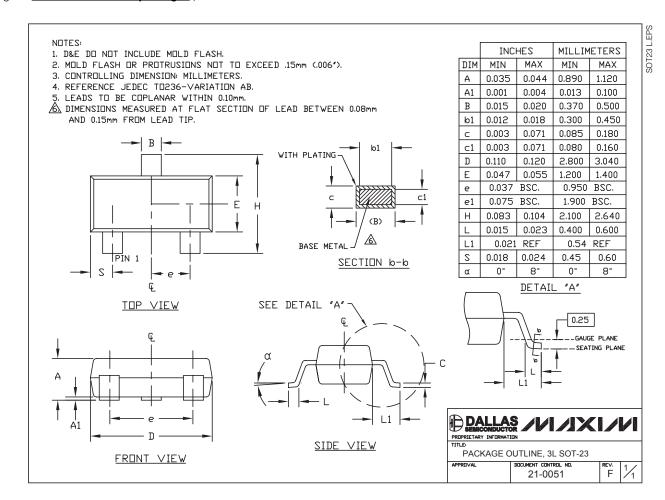
* The MAX6375/MAX6376/MAX6377 are available in factory-preset thresholds from 2.20V to 3.08V, in approximately 0.1V increments. The MAX6378/MAX6379/MAX6380 are available in factory-preset thresholds from 3.30V to 4.63V, in approximately 0.1V increments. Choose the desired threshold suffix from Table 1 and insert it in the blank spaces following R. There are 21 standard versions, with a required order increment of 2500 pieces. Sample stock is generally held on the standard versions only (see the Selector Guide). The required order increment is 10,000 pieces for nonstandard versions (Table 2). Contact factory for availability. All devices available in tape-and-reel only.

Devices are available in both leaded and lead-free packaging. Specify lead-free by replacing "-T" with "+T" when ordering.



### **Package Information**

(The package drawing(s) in this data sheet may not reflect the most current specifications. For the latest package outline information, go to <u>www.maxim-ic.com/packages</u>.)



Maxim cannot assume responsibility for use of any circuitry other than circuitry entirely embodied in a Maxim product. No circuit patent licenses are implied. Maxim reserves the right to change the circuitry and specifications without notice at any time.

Maxim Integrated Products, 120 San Gabriel Drive, Sunnyvale, CA 94086 408-737-7600_

© 2005 Maxim Integrated Products Printed USA MAXIM is a registered trademark of Maxim Integrated Products, Inc.

_ 7