## imall

Chipsmall Limited consists of a professional team with an average of over 10 year of expertise in the distribution of electronic components. Based in Hongkong, we have already established firm and mutual-benefit business relationships with customers from, Europe, America and south Asia, supplying obsolete and hard-to-find components to meet their specific needs.

With the principle of "Quality Parts, Customers Priority, Honest Operation, and Considerate Service", our business mainly focus on the distribution of electronic components. Line cards we deal with include Microchip, ALPS, ROHM, Xilinx, Pulse, ON, Everlight and Freescale. Main products comprise IC, Modules, Potentiometer, IC Socket, Relay, Connector. Our parts cover such applications as commercial, industrial, and automotives areas.

We are looking forward to setting up business relationship with you and hope to provide you with the best service and solution. Let us make a better world for our industry!



### Contact us

Tel: +86-755-8981 8866 Fax: +86-755-8427 6832 Email & Skype: info@chipsmall.com Web: www.chipsmall.com Address: A1208, Overseas Decoration Building, #122 Zhenhua RD., Futian, Shenzhen, China



# General Specifications

### **Electrical Capacity (Resistive Load)**

Power Level (silver):	3A @ 125V AC
Logic Level (gold):	0.4VA maximum @ 28V AC/DC maximum (Applicable Range 0.1mA ~ 0.1A @ 20mV ~ 28V)
Logic/Power Level:	Combines silver & gold ratings
(gold over silver)	Note: Find additional explanation of dual rating & operating range in Supplement section.

### **Other Ratings**

Toggles

Rockers

С

Keylocks Programmable Illuminated PB Pushbuttons

Rotaries

Slides

Tactiles

÷

Touch

Indicators

Supplement Accessories

•	
Contact Resistance:	20 milliohms maximum for silver; 30 milliohms maximum for gold
Insulation Resistance:	1,000 megohms minimum @ 500V DC
Dielectric Strength:	1,000V AC minimum between contacts for 1 minute minimum;
	1,500V AC minimum between contacts & case for 1 minute minimum
Mechanical Life:	200,000 operations minimum
Electrical Life:	25,000 operations minimum for silver; 100,000 operations minimum for gold
Nominal Operating Force:	Single pole 2.45N; double pole 3.92N
Travel	Pretravel .024" (0.6mm); Overtravel .016" (0.4mm); Total Travel .039" (1.0mm)

#### **Materials & Finishes**

	Plunger:	Brass with nickel plating
	Bushing:	Brass with nickel plating
_	Frame:	Stainless steel
	Case:	Polybutylene terephthalate (PBT) (UL94V-0)
	Base:	Diallyl phthalate resin (UL94V-0)
	Movable Contactor:	Phosphor bronze with silver or gold plating
	Movable Contacts:	Silver alloy (code W); copper with gold plating (code G); or silver alloy with gold plating (code A)
_	Stationary Contacts:	Silver alloy with silver plating (code W); copper or brass with gold plating (code G); or
		silver with gold plating (code A)
	Terminals:	Copper or brass with silver plating; copper or brass with gold plating

### Environmental Data

Operating Temp Range:	–30°C through +85°C (–22°F through +185°F)
Humidity:	90 ~ 95% humidity for 96 hours @ 40°C (104°F)
Vibration:	10 ~ 55Hz with peak-to-peak amplitude of 1.5mm traversing the frequency range & returning
	in 1 minute; 3 right angled directions for 2 hours
Shock:	50G (490m/s <sup>2</sup> ) acceleration (tested in 6 right angled directions, with 3 shocks in each direction)

### Installation

Mounting Torque:	1.5Nm (13.0 lb•in) for double nut; 0.7Nm (6.0 lb•in) for single nut
Cap Installation Force:	80.0N (18.0 lbf) maximum downward force on actuator
Soldering:	Wave Soldering (PC version): See Profile B in Supplement section.
·	Manual Soldering: See Profile B in Supplement section.
Cleaning:	These devices are not process sealed. Hand clean locally using alcohol based solution.
	See Cleaning Specifications in Supplement section.

### **Standards & Certifications**

Flammability Standards:	UL94V-0 case & base
UL:	File No. E44145 - Recognized only when ordered with marking on switch.
	Add "/U" or "/CUL" before dash in part number to order UL recognized switch.
	All single and double pole models recognized at 3A @ 125V AC or 0.4VA max. @ 28V DC max.
CSA:	File No. 023535_0_000 - Certified only when ordered with marking on switch.
	Add "/C" before dash in part number to order CSA certified switch.
	Single pole models with PC, solder lug, or Wirewrap terminals & double pole with PC or
	Wirewrap terminals certified at 3A @ 125V AC or 0.4VA @ 28V maximum.



Toggle:

Rockers

Keylocks Programmable Illuminated PB Pushbuttons

Rotaries

Slides

**Factiles** 

# Distinctive Characteristics

Snap-acting mechanism gives smooth actuation, short stroke, light touch, and audible feedback. This mechanism also provides long mechanical life.

High torque bushing construction prevents rotation or separation from frame during installation.

Antijamming design protects contacts from damage due to excessive downward force on the actuator.

Compatible companions with M series toggles. Body, bushing, and footprint dimensions ideal for mounting MB2400 pushbuttons and M toggles next to one another.

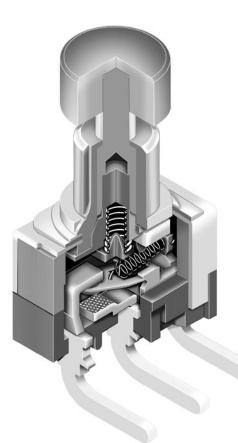
Stainless steel frame resists corrosion.

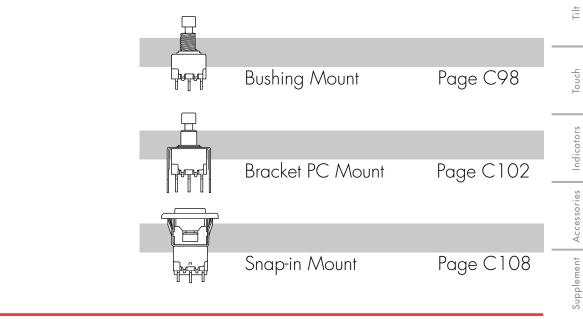
Longer center solder lug terminal simplifies wiring and soldering.

Silver contacts of specially composed alloy for hardness.


Epoxy sealed terminals prevent entry of solder flux and other contaminants.

Prominent external insulating barriers increase insulation resistance and dielectric strength.





Actual Size



www.nkk.com

					TYP	ICAL SV	VITCH ORDERING	EXAMPLE			
	٨	۸B2	4	1	1	Ε	1	01		F	4
	1	Poles & SPDT	<b>Circuit</b> ON	<b>s</b> (ON)			Contact Materials & Ratings			Caps .201″ (5.1mm)	
	1	DPDT	ON	(ON)		w	Silver Rated 3A @ 125V AC		F	Diameter .295″ (7.5mm)	_
		( ) = Mo	omentary	/		G	Gold Rated 0.4VA max @ 28V AC/DC max	-		Diameter	_
		<b>Bushings</b> .285" (7.24mm) Threaded with D Flat				Gold over Silver Rated 3A @ 125V AC	-	Cap Colors			
El							& 0.4VA max @ 28V AC/DC max	_	A	Black	
E2	E2 .285" (7.24mm) Smooth with D Flat A1 .280" (7.1mm) Threaded with Keyway						<u>В</u> С	White Red			
A					Terminals			1			
A	A2 .280″ (7.1mm) Smooth with Keyway			01 03	Solder Lug* .250″ (6.35mm) Straight F						
S		.350″ (8.9 Threaded	, 7mm)			05	.425" (10.8mm) Wirewra	p			
52	<b>52</b> .350″ (8.9mm) Smooth with Keyway			06	.750" (19.05mm) Wirewra .964" (24.5mm) Wirewra	<u> </u>					

\* Wire harness & cable assemblies offered only in Americas

### **IMPORTANT:**

Switches are supplied without UL, cULus & CSA marking unless specified. **UL, cULus & CSA recognized only when ordered with marking on the switch.** Specific models, ratings, & ordering instructions are noted on General Specifications page.

### DESCRIPTION FOR TYPICAL ORDERING EXAMPLE

#### MB2411E1W01-FA



Tactiles

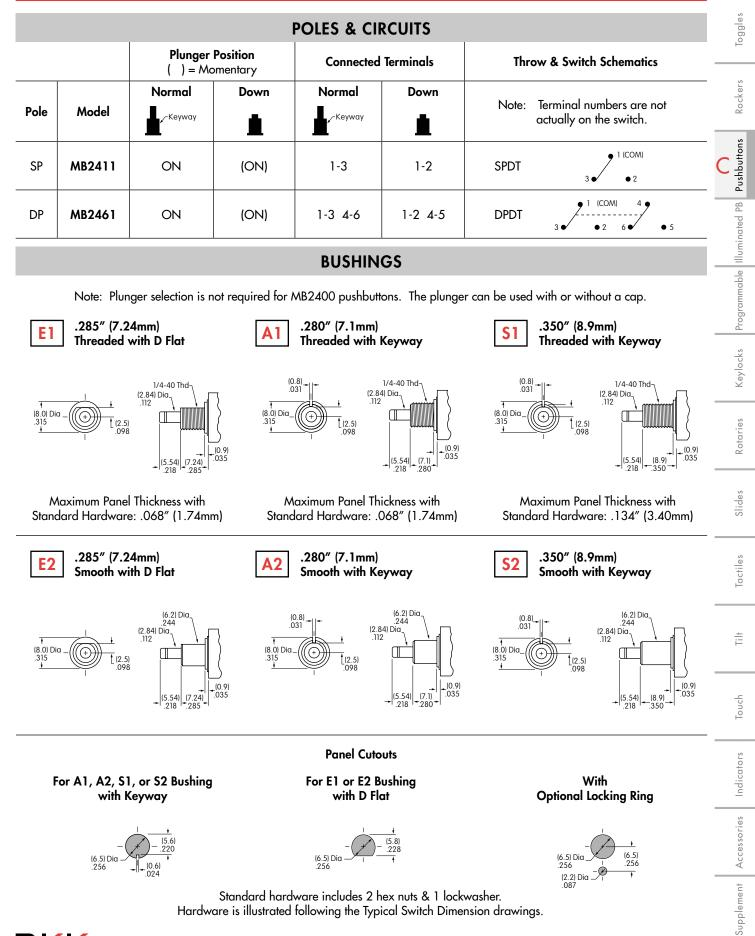
÷

Touch

Supplement Accessories Indicators

### **Snap-Action Bushing Mount Pushbuttons**

## Series MB2400



SWITCHES

www.nkk.com

### **Snap-Action Bushing Mount Pushbuttons**

