

Chipsmall Limited consists of a professional team with an average of over 10 year of expertise in the distribution of electronic components. Based in Hongkong, we have already established firm and mutual-benefit business relationships with customers from, Europe, America and south Asia, supplying obsolete and hard-to-find components to meet their specific needs.

With the principle of "Quality Parts, Customers Priority, Honest Operation, and Considerate Service", our business mainly focus on the distribution of electronic components. Line cards we deal with include Microchip, ALPS, ROHM, Xilinx, Pulse, ON, Everlight and Freescale. Main products comprise IC, Modules, Potentiometer, IC Socket, Relay, Connector. Our parts cover such applications as commercial, industrial, and automotives areas.

We are looking forward to setting up business relationship with you and hope to provide you with the best service and solution. Let us make a better world for our industry!



Contact us

Tel: +86-755-8981 8866 Fax: +86-755-8427 6832

Email & Skype: info@chipsmall.com Web: www.chipsmall.com

Address: A1208, Overseas Decoration Building, #122 Zhenhua RD., Futian, Shenzhen, China








Schottky Barrier Rectifier MBR10200CT 2x 5A, 200V, TO-220AB Common Cathode

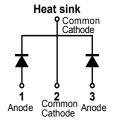
MBR10200CT







Pin out



Description

Littelfuse MBR series Schottky Barrier Rectifier is designed to meet the general requirements of commercial applications by providing high temperature, low leakage and low V_F products.

It is suitable for high frequency switching mode power supply, free-wheeling diodes and polarity protection diodes.

Features

- High junction temperature capability
- Guard ring for enhanced ruggedness and long term reliability
- Low forward voltage drop
- High frequency operation
- Common cathode configuration in TO-220AB package

Applications

- Switching mode power supply
- Free-wheeling diodes
- DC/DC converters
- Polarity protection diodes

Maximum Ratings					
Parameters	Symbol	Test Conditions	Max	Unit	
Peak Inverse Voltage	V _{RWM}	-	200	V	
Average Forward Current	I _{F(AV)}	50% duty cycle @T _c =105°C rectangular wave form	5 (Per leg)	А	
Average Forward Current			10 (Per device)		
Peak One Cycle Non-Repetitive Surge Current (per leg)	I _{FSM}	8.3 ms, half Sine pulse	128	А	

Electrical Characteristics

Parameters	Symbol	Test Conditions	Max	Unit	
Forward Voltage Drop (per leg) *	V _{F1}	@5A, Pulse, T _J = 25 °C	0.98	V	
Torward voltage brop (per leg)	V_{F2}	@5A, Pulse, T _J = 125 °C	0.78	V	
Reverse Current (per leg) *	I _{R1}	$@V_R = rated V_R T_J = 25 °C$	1.0	mA	
neverse current (per leg)	I _{R2}	$@V_R = rated V_R T_J = 125 ^{\circ}C$	7.0	l IIIA	
Junction Capacitance (per leg)	C _T	$@V_R = 5V, T_C = 25 ^{\circ}C f_{SIG} = 1MHz$	150	pF	
Series Inductance (per leg)	L _s	Measured lead to lead 5 mm from package body	8.0	nH	
Voltage Rate of Change	dv/dt		10,000	V/µs	

^{*} Pulse Width < 300µs, Duty Cycle <2%

Schottky Barrier Rectifier MBR10200CT 2x 5A, 200V, TO-220AB Common Cathode

Thermal-Mechanical Specifications

Parameters	Symbol	Test Conditions	Max	Unit
Junction Temperature Range	T _J		-55 to +150	°C
Storage Temperature Range	T _{stg}		-55 to +150	°C
Maximum Thermal Resistance Junction to Case	R_{thJC}	DC operation	3.5 (Per leg)	°C/W
			1.75 (Per device)	C/VV
Maximum Thermal Resistance, Case to Heat Sink	R _{thCS}	Mounting surface, smooth and greased(only for TO-220)	0.5	°C/W
Approximate Weight	wt		2	g
Case Style		TO-220AB		

Figure 1: Typical Forward Characteristics

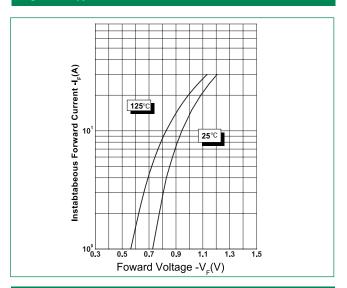


Figure 3: Typical Junction Capacitance

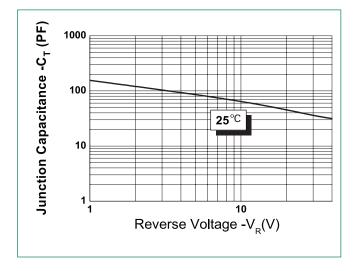
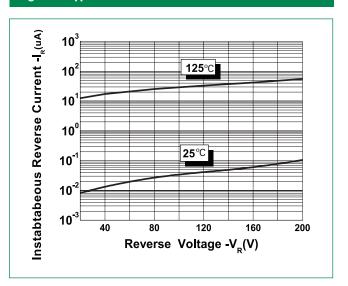
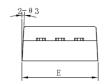


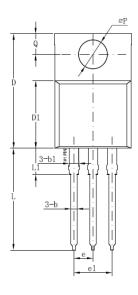
Figure 2: Typical Reverse Characteristics

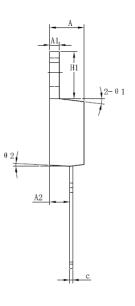


Schottky Barrier Rectifier MBR10200CT 2x 5A, 200V, TO-220AB Common Cathode

Dimensions-TO-220AB







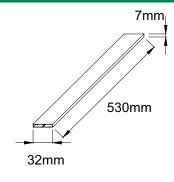
Symbol	Millimeters		
Зупірої	Min	Max	
Α	3.56	4.83	
A1	0.51	1.40	
A2	2.03	2.92	
b	0.38	1.02	
b1	1.14	1.78	
С	0.31*	0.61	
D	14.22	16.51	
D1	8.38	9.15*	
E	9.65	10.67	
е	2.54	-	
e1	4.98*	-	
H1	5.84	6.86	
L	12.70	14.73	
L1	-	6.35	
øΡ	3.53	4.09	
Q	2.54	3.43	
øΡ		4.09	

Footnote *: The spec. does not comply with JEDEC spec.


Packing Options

Part Number	Marking	Packing Mode	M.O.Q	
MBR10200CT	MBR10200CT	50pcs / Tube	1000	

Tube Specification



Part Numbering and Marking System



MBR = Device Type

10 = Forward Current (10A)

200 = Reverse Voltage (200V)

CT = Configuration

LF = Littelfuse

YY = Year

WW = Week

L = Lot Number