

Chipsmall Limited consists of a professional team with an average of over 10 year of expertise in the distribution of electronic components. Based in Hongkong, we have already established firm and mutual-benefit business relationships with customers from, Europe, America and south Asia, supplying obsolete and hard-to-find components to meet their specific needs.

With the principle of "Quality Parts, Customers Priority, Honest Operation, and Considerate Service", our business mainly focus on the distribution of electronic components. Line cards we deal with include Microchip, ALPS, ROHM, Xilinx, Pulse, ON, Everlight and Freescale. Main products comprise IC, Modules, Potentiometer, IC Socket, Relay, Connector. Our parts cover such applications as commercial, industrial, and automotives areas.

We are looking forward to setting up business relationship with you and hope to provide you with the best service and solution. Let us make a better world for our industry!



Contact us

Tel: +86-755-8981 8866 Fax: +86-755-8427 6832

Email & Skype: info@chipsmall.com Web: www.chipsmall.com

Address: A1208, Overseas Decoration Building, #122 Zhenhua RD., Futian, Shenzhen, China







Schottky Barrier Rectifier MBRD10150CT 2x 5A, 150V, TO-252 Common Cathode

MBRD10150CT





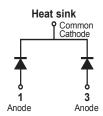


Description

Littelfuse MBR series Schottky Barrier Rectifier is designed to meet the general requirements of commercial applications by providing high temperature, low leakage and low $V_{\scriptscriptstyle E}$ products.

It is suitable for high frequency switching mode power supply, free-wheeling diodes and polarity protection diodes.

Pin out



Features

- High junction temperature capability
- Guard ring for enhanced ruggedness and long term reliability
- Low forward voltage drop
- High frequency operation
- Common cathode configuration in compact surface mount TO-252 package

Applications

- Switching mode power supply
- Free-wheeling diodes
- DC/DC converters
- Polarity protection diodes

Maximum Ratings

Parameters	Symbol	Test Conditions	Max	Unit
Peak Inverse Voltage	V _{RWM}	-	150	V
Average Forward Current	Forward Current I _{F(AV)} 50% dt	50% duty cycle @T _c = 105°C,	5 (per leg)	A
Average Forward Current		rectangular wave form	10 (total device)	
Peak One Cycle Non-Repetitive Surge Current (per leg)	I _{FSM}	8.3ms,half Sine pulse	100	А

Electrical Characteristics

Parameters	Symbol	Test Conditions	Max	Unit
	V_{F1}	@ 5A, Pulse, T _J = 25 °C	0.95	
Forward Voltage Drop (per leg) *	V_{F2}	@ 5A, Pulse, T _J = 125 °C	0.80	V
	V _{F3}	@ 5A, Pulse, T _J = 150 °C	0.75	
Reverse Current at DC condition (per leg)	I _{R1}	$@V_R = rated V_R T_J = 25 °C$	1.0	
Reverse Current (per leg) *	I _{R2}	$@V_R = rated V_R T_J = 125 ^{\circ}C$	7.0	mA
neverse current (per leg)	I _{R2}	$@V_R = rated V_R T_J = 150 ^{\circ}C$	30	
Junction Capacitance (per leg)	C_{T}	$@V_R = 5V, T_C = 25 ^{\circ}C f_{SIG} = 1MHz$	200	pF
Max. Voltage Rate of Change (per leg)	dv/dt		10,000	V/µs

^{*} Pulse Width < 300µs, Duty Cycle <2%

Schottky Barrier Rectifier MBRD10150CT 2x 5A, 150V, TO-252 Common Cathode

Thermal-Mechanical Specifications

Parameters	Symbol	Test Conditions	Max	Unit
Junction Temperature	T _J		-55 to +150	°C
Storage Temperature	T _{stg}		-55 to +150	°C
Maximum Thermal Resistance Junction to Case (per leg)	R _{thJC}	DC operation	4.5	°C/W
Approximate Weight	wt		0.39	g
Case Style	DPAK(TO-252)			

Figure 1: Typical Forward Characteristics

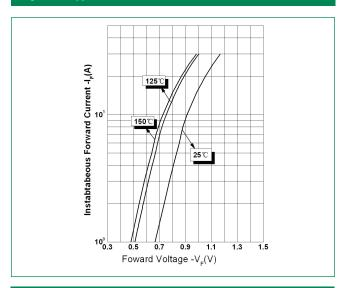


Figure 3: Typical Junction Capacitance

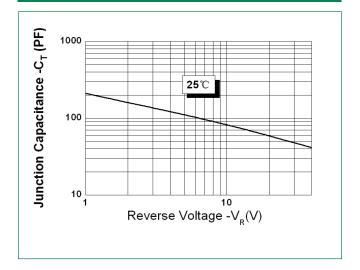
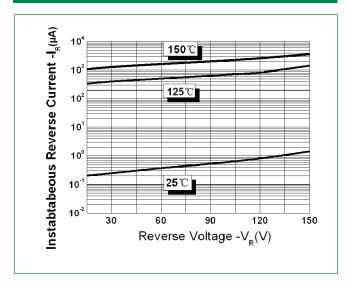
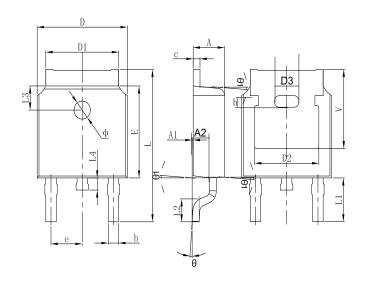


Figure 2: Typical Reverse Characteristics



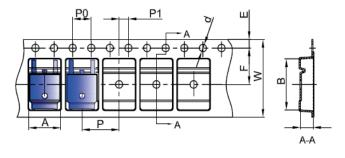
Schottky Barrier Rectifier MBRD10150CT 2x 5A, 150V, TO-252 Common Cathode

Dimensions-DPAK(TO-252)



Symbol	Millimeters		
Symbol	Min	Max	
Α	2.20	2.38	
A1	0	0.10	
b	0.71	0.81	
С	0.46	0.56	
D	6.50	6.70	
D1	5.13	5.46	
D2	4.83 REF		
E	6.00	6.20	
е	2.186	2.386	
L	9.80	10.40	
L1	2.90 REF		
L2	1.40	1.70	
L3	1.60 REF		
L4	0.60	1.00	
Ø	1.10	1.30	
θ	0°	8°	
A2	0.91	1.11	
V	5.35 REF		
D3	1.778 REF		
h	0.762 REF		
θ 1	7°		

Carrier Tape & Reel Specification



Symbol	Millimeters		
Зуптьог	Min	Max	
Α	6.80	7.00	
В	10.40	10.60	
С	2.60	2.80	
d	ø1.45	ø1.65	
E	1.65	1.85	
F	7.40	7.60	
P0	3.90	4.10	
Р	7.90	8.10	
P1	1.90 2.10		
W	15.90 16.30		

Part Numbering and Marking System



MBR = Device Type
D = Package type
10 = Forward Curre

10 = Forward Current (10A) 150 = Reverse Voltage (150V) CT = Configuration LF = Littelfuse

LF = Littelfus YY = Year WW = Week

= Lot Number

Packing Options

Part Number	Marking	Packing Mode	M.O.Q	
MBRD10150CT	MBRD10150CT	2500pcs / reel	2500	