imall

Chipsmall Limited consists of a professional team with an average of over 10 year of expertise in the distribution of electronic components. Based in Hongkong, we have already established firm and mutual-benefit business relationships with customers from, Europe, America and south Asia, supplying obsolete and hard-to-find components to meet their specific needs.

With the principle of "Quality Parts, Customers Priority, Honest Operation, and Considerate Service", our business mainly focus on the distribution of electronic components. Line cards we deal with include Microchip, ALPS, ROHM, Xilinx, Pulse, ON, Everlight and Freescale. Main products comprise IC, Modules, Potentiometer, IC Socket, Relay, Connector. Our parts cover such applications as commercial, industrial, and automotives areas.

We are looking forward to setting up business relationship with you and hope to provide you with the best service and solution. Let us make a better world for our industry!



Contact us

Tel: +86-755-8981 8866 Fax: +86-755-8427 6832 Email & Skype: info@chipsmall.com Web: www.chipsmall.com Address: A1208, Overseas Decoration Building, #122 Zhenhua RD., Futian, Shenzhen, China





MBRF2080CTP

Technical Data Data Sheet N0076, Rev. C



MBRF2080CTP SCHOTTKY RECTIFIER



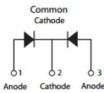
Features

- 150°C T_J operation
- Center tap configuration
- Low forward voltage drop
- High purity, high temperature epoxy encapsulation for enhanced mechanical strength and moisture resistance
- High frequency operation
- Guard ring for enhanced ruggedness and long term reliability
- This is a Pb Free Device
- All SMC parts are traceable to the wafer lot
- Additional testing can be offered upon request

Applications

- Switching power supply
- Converters
- Free-Wheeling diodes
- Reverse battery protection

Circuit Diagram



Maximum Ratings:

Characteristics	Symbol	Condition	Max.	Units
Peak Repetitive Reverse Voltage Working Peak Reverse Voltage DC Blocking Voltage	V _{RRM} V _{RWM} V _R	-	80	V
Average Rectified Forward Current	I _{F (AV)}	50% duty cycle @Tc=116°C, rectangular wave form	10(Per Leg) 20(Per Device)	A
Peak One Cycle Non-Repetitive Surge Current(Per Leg)	I _{FSM}	8.3ms, Half Sine pulse	180	А

Electrical Characteristics:

Characteristics	Symbol	Condition	Тур.	Max.	Units
Forward Voltage Drop(Per Leg)*	V _{F1}	@10A, Pulse, T _J = 25 °C	0.68	0.75	V
Reverse Current(Per Leg)*	I _{R1}	$@V_R = rated V_{R,} T_J = 25 \ ^{\circ}C$	0.05	1.0	mA
	I _{R2}	@V _R = rated V _R , T _J = 125 °C	28	50	mA
Junction Capacitance(Per Leg)	Ст	@V _R = 5V, T _C = 25 °C, f _{SIG} = 1MHz		500	pF
Series Inductance(Per Leg)	Ls	Measured lead to lead 5 mm from package body	8.0	-	nH
Voltage Rate of Change	dv/dt	-	-	10,000	V/μs
RSM Isolation Voltage (t = 1.0 second, R. H. < = 30% , T _A = 25 °C)	Viso	Clip mounting, the epoxy body away from the heatsink edge by more than 0.110" along the lead direction.	-	4500	V
		Clip mounting, the epoxy body is inside the heatsink.	-	3500	
		Screw mounting, the epoxy body is inside the heatsink.	-	1500	

* Pulse width < 300 μs, duty cycle < 2%

• China - Germany - Korea - Singapore - United States •

http://www.smc-diodes.com - sales@ smc-diodes.com •



MBRF2080CTP

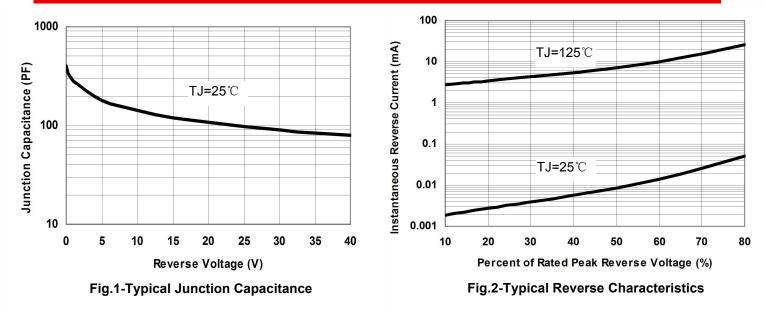
Technical Data Data Sheet N0076, Rev. C



Thermal-Mechanical Specifications:

Characteristics	Symbol	Condition	Specification	Units
Junction Temperature	TJ	-	-55 to +150	°C
Storage Temperature	T _{stg}	-	-55 to +150	°C
Typical Thermal Resistance Junction to Case	R _θ JC	DC operation	2.0	°C/W
Approximate Weight	wt	-	2	g
Case Style	ITO-220AB			

Ratings and Characteristics Curves



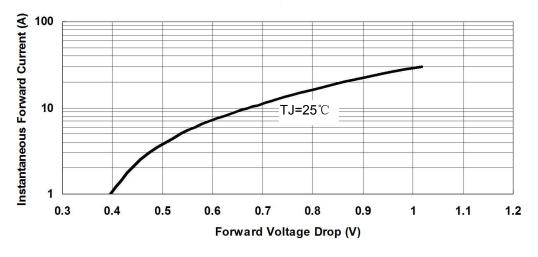


Fig.3-Typical Instantaneous Forward Voltage Characteristics

China - Germany - Korea - Singapore - United States http://www.smc-diodes.com - sales@ smc-diodes.com -



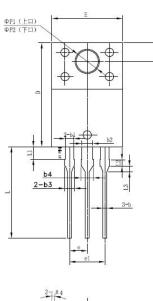
MBRF2080CTP

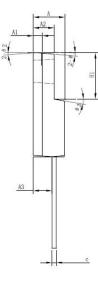
RoHS 🗭

Technical Data Data Sheet N0076, Rev. C

Mechanical Dimensions ITO-220AB

-





SYMBOL	Millimeters				
SYMBOL	MIN.	TYP.	MAX.		
A	4.30	4.50	4.70		
A1	1.10	1.30	1.50		
A2	2.80	3.00	3.20		
A3	2.50	2.70	2.90		
b	0.50	0.60	0.75		
b1	1.10	1.20	1.35		
b2	1.50	1.60	1.75		
b3	1.20	1.30	1.45		
b4	1.60	1.70	1.85		
С	0.50	0.60	0.75		
D	14.80	15.00	15.20		
E	9.96	10.16	10.36		
е		2.55			
e1		5.10			
H1	6.50	6.70	6.90		
	12.70	13.20	13.70		
L1	1.60	1.80	2.00		
L2	0.80	1.00	1.20		
L3	0.60	0.80	1.00		
ΦΡ1(上口)	3.30	3.50	3.70		
ΦΡ2 (下口)	2.99	3.19	3.39		
Q	2.50	2.70	2.90		
Θ1		5°			
Θ2		4°			
Θ3		10°			
Θ4		5°			
Θ5		5°			

Marking Diagram



Where XXXXX is YYWWL

- MBR = Device Type
 - = Package type = Forward Current (20A)
 - = Reverse Voltage (80V)
 - = Configuration
- SSG = SSG

F 20

80

CTP

ΥY

L

WW

- = Year
- = Week

Cautions: Molding resin Epoxy resin UL:94V-0



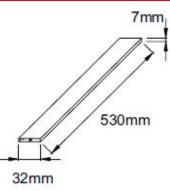
Device	Package	Shipping
MBRF2080CTP	ITO-220AB (Pb-Free)	50 pcs/ tube

For information on tape and reel specifications, including part orientation and tape sizes, please refer to our tape and reel packaging specification.

• China - Germany - Korea - Singapore - United States •

• http://www.smc-diodes.com - sales@ smc-diodes.com •

Tube Specification



⁼ Lot Number



Technical Data Data Sheet N0076, Rev. C

MBRF2080CTP



DISCLAIMER:

1- The information given herein, including the specifications and dimensions, is subject to change without prior notice to improve product characteristics. Before ordering, purchasers are advised to contact the SMC - Sangdest Microelectronics (Nanjing) Co., Ltd sales department for the latest version of the datasheet(s).

2- In cases where extremely high reliability is required (such as use in nuclear power control, aerospace and aviation, traffic equipment, medical equipment, and safety equipment), safety should be ensured by using semiconductor devices that feature assured safety or by means of users' fail-safe precautions or other arrangement.

3- In no event shall SMC - Sangdest Microelectronics (Nanjing) Co., Ltd be liable for any damages that may result from an accident or any other cause during operation of the user's units according to the datasheet(s). SMC - Sangdest Microelectronics (Nanjing) Co., Ltd assumes no responsibility for any intellectual property claims or any other problems that may result from applications of information, products or circuits described in the datasheets.

4- In no event shall SMC - Sangdest Microelectronics (Nanjing) Co., Ltd be liable for any failure in a semiconductor device or any secondary damage resulting from use at a value exceeding the absolute maximum rating.

5- No license is granted by the datasheet(s) under any patents or other rights of any third party or SMC - Sangdest Microelectronics (Nanjing) Co., Ltd.

6- The datasheet(s) may not be reproduced or duplicated, in any form, in whole or part, without the expressed written permission of SMC - Sangdest Microelectronics (Nanjing) Co., Ltd.

7- The products (technologies) described in the datasheet(s) are not to be provided to any party whose purpose in their application will hinder maintenance of international peace and safety nor are they to be applied to that purpose by their direct purchasers or any third party. When exporting these products (technologies), the necessary procedures are to be taken in accordance with related laws and regulations.