# mail

Chipsmall Limited consists of a professional team with an average of over 10 year of expertise in the distribution of electronic components. Based in Hongkong, we have already established firm and mutual-benefit business relationships with customers from, Europe, America and south Asia, supplying obsolete and hard-to-find components to meet their specific needs.

With the principle of "Quality Parts, Customers Priority, Honest Operation, and Considerate Service", our business mainly focus on the distribution of electronic components. Line cards we deal with include Microchip, ALPS, ROHM, Xilinx, Pulse, ON, Everlight and Freescale. Main products comprise IC, Modules, Potentiometer, IC Socket, Relay, Connector. Our parts cover such applications as commercial, industrial, and automotives areas.

We are looking forward to setting up business relationship with you and hope to provide you with the best service and solution. Let us make a better world for our industry!



## Contact us

Tel: +86-755-8981 8866 Fax: +86-755-8427 6832 Email & Skype: info@chipsmall.com Web: www.chipsmall.com Address: A1208, Overseas Decoration Building, #122 Zhenhua RD., Futian, Shenzhen, China





## MBRH24020 thru MBRH24040R

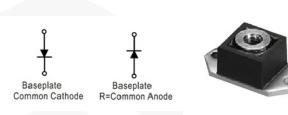
D-67 Package

## Silicon Power Schottky Diode

### V<sub>RRM</sub> = 20 V - 40 V I<sub>F(AV)</sub> = 240 A

#### Features

- High Surge Capability
- Types from 20 V to 40 V  $V_{RRM}$
- Not ESD Sensitive





#### Maximum ratings, at T<sub>i</sub> = 25 °C, unless otherwise specified ("R" devices have leads reversed)

Parameter	Symbol	Conditions	MBRH24020(R)	MBRH24030(R)	MBRH24035(R)	MBRH24040(R)	Unit
Repetitive peak reverse voltage	V <sub>RRM</sub>		20	30	35	40	V
RMS reverse voltage	V <sub>RMS</sub>		14	21	25	28	V
DC blocking voltage	V <sub>DC</sub>		20	30	35	40	V
Operating temperature	Tj		-55 to 150	-55 to 150	-55 to 150	-55 to 150	°C
Storage temperature	T <sub>stg</sub>	<u> </u>	-55 to 150	-55 to 150	-55 to 150	-55 to 150	°C

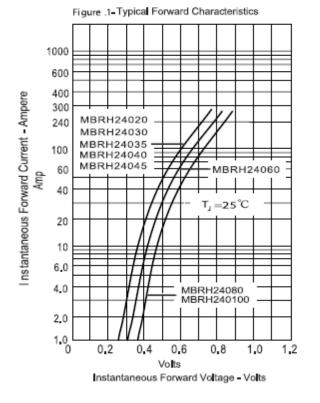
#### Electrical characteristics, at Tj = 25 °C, unless otherwise specified

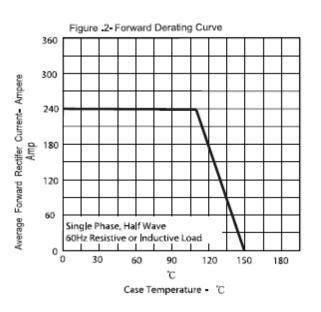
Parameter	Symbol	Conditions	MBRH24020(R)	MBRH24030(R)	MBRH24035(R)	MBRH24040(R)	Unit
Average forward current (per pkg)	I <sub>F(AV)</sub>	T <sub>C</sub> = 125 °C	240	240	240	240	А
Peak forward surge current	I <sub>FSM</sub>	$t_p$ = 8.3 ms, half sine	3300	3300	3300	3300	А
Maximum instantaneous forward voltage	$V_{F}$	I <sub>FM</sub> = 240 A, T <sub>j</sub> = 25 °C	0.72	0.72	0.72	0.72	V
Maximum instantaneous reverse current at rated DC blocking voltage	I <sub>R</sub>	T <sub>j</sub> = 25 °C T <sub>i</sub> = 100 °C	1 10	1 10	1 10	1 10	mA
		T <sub>j</sub> = 150 °C	50	50	50	50	
Thermal characteristics							
Thermal resistance, junction- case	R <sub>oJC</sub>		0.30	0.30	0.30	0.30	°C/W



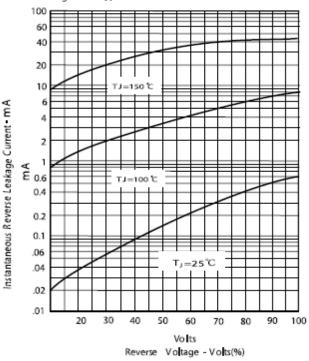


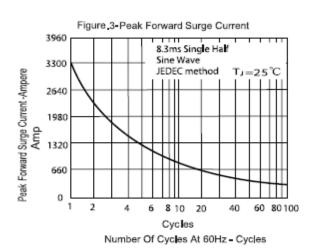
## MBRH24020 thru MBRH24040R















## MBRH24020 thru MBRH24040R

#### Package dimensions and terminal configuration

Product is marked with part number and terminal configuration.

