imall

Chipsmall Limited consists of a professional team with an average of over 10 year of expertise in the distribution of electronic components. Based in Hongkong, we have already established firm and mutual-benefit business relationships with customers from, Europe, America and south Asia, supplying obsolete and hard-to-find components to meet their specific needs.

With the principle of "Quality Parts, Customers Priority, Honest Operation, and Considerate Service", our business mainly focus on the distribution of electronic components. Line cards we deal with include Microchip, ALPS, ROHM, Xilinx, Pulse, ON, Everlight and Freescale. Main products comprise IC, Modules, Potentiometer, IC Socket, Relay, Connector. Our parts cover such applications as commercial, industrial, and automotives areas.

We are looking forward to setting up business relationship with you and hope to provide you with the best service and solution. Let us make a better world for our industry!



Contact us

Tel: +86-755-8981 8866 Fax: +86-755-8427 6832 Email & Skype: info@chipsmall.com Web: www.chipsmall.com Address: A1208, Overseas Decoration Building, #122 Zhenhua RD., Futian, Shenzhen, China





Is Now Part of



ON Semiconductor®

To learn more about ON Semiconductor, please visit our website at <u>www.onsemi.com</u>

ON Semiconductor and the ON Semiconductor logo are trademarks of Semiconductor Components Industries, LLC dba ON Semiconductor or its subsidiaries in the United States and/or other countries. ON Semiconductor owns the rights to a number of patents, trademarks, copyrights, trade secrets, and other intellectual property. A listing of ON Semiconductor's product/patent coverage may be accessed at www.onsemi.com/site/pdf/Patent-Marking.pdf. ON Semiconductor reserves the right to make changes without further notice to any products herein. ON Semiconductor makes no warranty, representation or guarantee regarding the suitability of its products for any particular purpose, nor does ON Semiconductor assume any liability arising out of the application or use of any product or circuit, and specifically disclaims any and all liability, including without limitation special, consequential or incidental damages. Buyer is responsible for its products and applications using ON Semiconductor dates sheds, regardless of any support or applications information provided by ON Semiconductor. "Typical" parameters which may be provided in ON Semiconductor dates sheds and/or specifications can and do vary in different applications and actual performance may vary over time. All operating parameters, including "Typicals" must be validated for each customer application by customer's technical experts. ON Semiconductor does not convey any license under its patent rights of others. ON Semiconductor products are not designed, intended, or authorized for use on similar classification in a foreign jurisdiction or any devices intended for implantation in the human body. Should Buyer purchase or use ON Semiconductor and its officers, employees, subsidiaries, affliates, and distributors harmless against all claims, costs, damages, and expenses, and reasonable attorney fees arising out or i, directly or indirectly, any claim of personal injury or death associated with such unintended or unauthorized use, even if such claim alleges that ON Semiconduc

April 2015



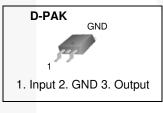
MC78XXE 3-Terminal 1A Positive Voltage Regulator

Features

- Output Current up to 1 A
- Output Voltages of 5 V, 12 V
- Thermal Overload Protection
- Short-Circuit Protection
- Output Transistor Safe Operating Area Protection

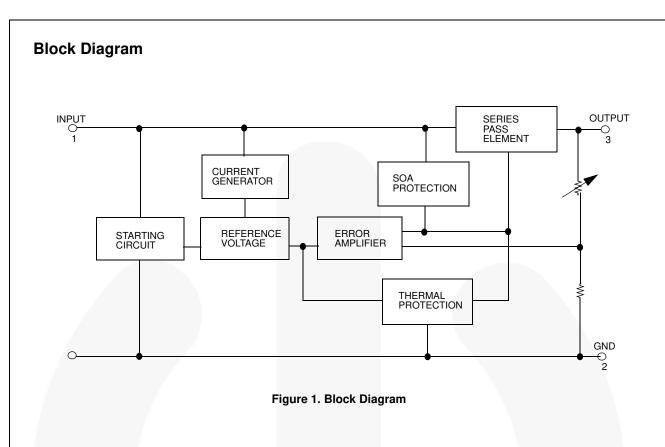
Description

The MC78XXE series of three terminal positive regulators are available in the D-PAK package and with several fixed output voltages, making them useful in a wide range of applications. Each type employs internal current limiting, thermal shut down and safe operating area protection, making it essentially indestructible. If adequate heat sinking is provided, they can deliver over 1 A output current. Although designed primarily as fixed voltage regulators, these devices can be used with external components to obtain adjustable voltages and currents.



Ordering Information

Product Number	Marking	Package	Packing Method	Output Voltage Tolerance	Operating Temperature
MC7805ECDTX	MC7805	TO-252 3L (D-PAK)	Tape and Reel	±4%	-40 to +125°C
MC7812ECDTX	MC7812	TO-252 3L (D-PAK)	Tape and Reel	±478	-40 10 +125 0



Absolute Maximum Ratings

Stresses exceeding the absolute maximum ratings may damage the device. The device may not function or be operable above the recommended operating conditions and stressing the parts to these levels is not recommended. In addition, extended exposure to stresses above the recommended operating conditions may affect device reliability. The absolute maximum ratings are stress ratings only. Values are at $T_A = 25^{\circ}$ C unless otherwise noted.

Symbol	Parameter	Parameter		
VI	Input Voltage	V _O = 5 V to 18 V	35	V
T _{OPR}	Operating Temperature Range	perating Temperature Range		
T _{STG}	Storage Temperature Range	-65 to +150	°C	

Electrical Characteristics (MC7805E)

Refer to test circuit, -40°C < T_J < 125°C, I_O = 500 mA, V_I = 10 V, C_I = 0.33 μ F, C_O = 0.1 μ F, unless otherwise specified.

Symbol	Parameter	Conditions	Min.	Тур.	Max.	Unit
		$T_J = +25^{\circ}C$	4.80	5.00	5.20	v
V _O	Output Voltage	5.0 mA $\leq I_{O} \leq$ 1.0 A, P _O \leq V _I = 7 V to 20 V	15 W, 4.75	5.00	5.25	
Regline	Line Regulation ⁽¹⁾	$T_J = +25^{\circ}C \frac{V_I = 7 V \text{ to } 25 V}{V_I = 8 V \text{ to } 12 V}$	V	4	100	mV
negime		$V_{\rm I} = 8 V$ to 12 V	V	1.6	50	
Regload	Load Regulation ⁽¹⁾	$T_{J} = +25^{\circ}C$ $I_{O} = 5.0 \text{ mA to}$ $I_{O} = 250 \text{ mA to}$	1.5 A	9	100	m\/
Regioad	Load Regulation 7	$I_0 = 250 \text{ mA to}$	750 mA	4	50	mV
Ι _Q	Quiescent Current	$T_J = +25^{\circ}C$		5	8	mA
AL	Quiessent Current Change	I _O = 5 mA to 1.0 A		0.03	0.50	m A
ΔI_Q	Quiescent Current Change	V _I = 7 V to 25 V		0.3	1.3	mA
$\Delta V_O / \Delta T$	Output Voltage Drift ⁽²⁾	l _O = 5 mA		-0.8		mV/°C
V _N	Output Noise Voltage	f = 10 Hz to 100 kHz, $T_A = +$	25°C	42		μV
RR	Ripple Rejection ⁽²⁾	f = 120 Hz, V _O = 8 V to 18 V	62	73		dB
V _{Drop}	Dropout Voltage	$I_{O} = 1 \text{ A}, \text{ T}_{J} = +25^{\circ}\text{C}$		2		V
r _O	Output Resistance ⁽²⁾	f = 1 kHz		15		mΩ
I _{SC}	Short Circuit Current	$V_{I} = 35 V, T_{A} = +25^{\circ}C$		230		mA
I _{PK}	Peak Current ⁽²⁾	$T_J = +25^{\circ}C$		2.2		А

Notes:

1. Load and line regulation are specified at constant junction temperature. Changes in V_O due to heating effects must be taken into account separately. Pulse testing with low duty is used.

2. These parameters, although guaranteed, are not 100% tested in production.

Electrical Characteristics (MC7812E)

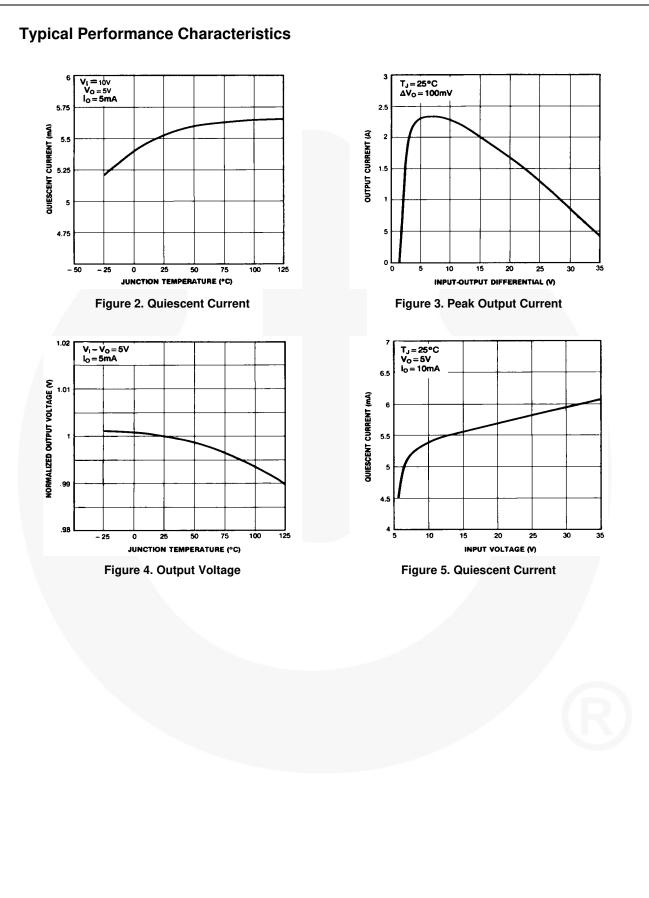
Refer to test circuit, -40°C < T_J < 125°C, I_O = 500 mA, V_I = 19 V, C_I = 0.33 μ F, C_O = 0.1 μ F, unless otherwise specified.

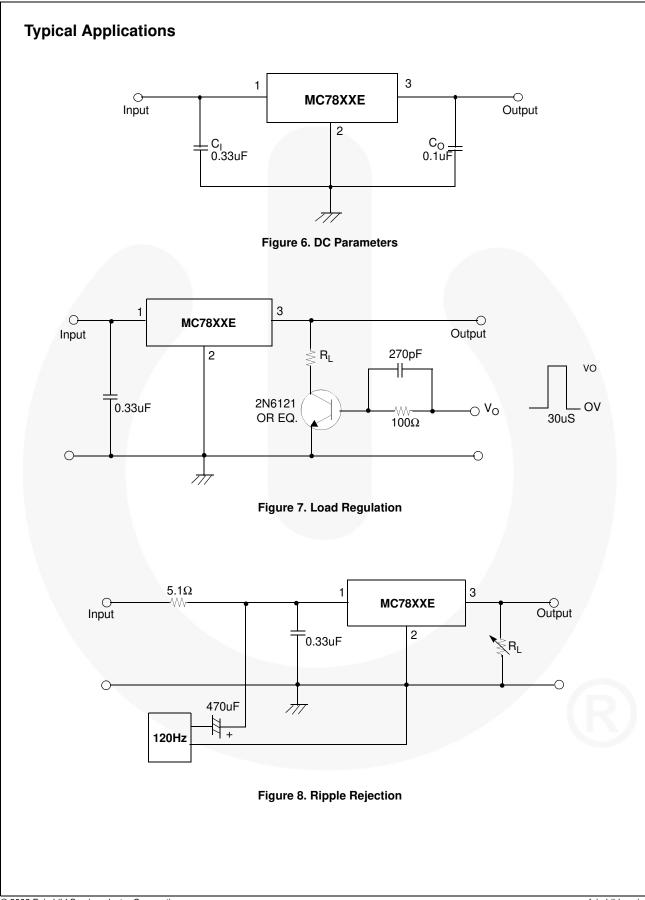
Symbol	Parameter	Conditions		Min.	Тур.	Max.	Unit
		$T_J = +25^{\circ}C$		11.5	12.0	12.5	
V _O	Output Voltage	t Voltage $5.0 \text{ mA} \le I_O \le 1.0 \text{ A}, \text{ P}_O \le 15 \text{ W}, \\ \text{V}_I = 14.5 \text{ V to } 27 \text{ V}$		11.4	12.0	12.6	V
Deallar	Line Regulation ⁽³⁾	T _J = +25°C	V _I = 14.5 V to 30 V		10	240	mV
Regline			$V_{I} = 16 V \text{ to } 22 V$		3	120	
	Load Regulation ⁽³⁾	$T_{\rm J}$ = +25°C	$I_0 = 5$ mA to 1.5 A		11	240	mV
Regload			I _O = 250 mA to 750 mA		5	120	
Ι _Q	Quiescent Current	$T_J = +25^{\circ}C$	$T_J = +25^{\circ}C$		5.1	8.0	mA
41	Quiessent Current Change	$I_{O} = 5 \text{ mA to}$	1.0 A		0.1	0.5	mA
ΔI_Q	Quiescent Current Change	V _I = 14.5 V t	to 30 V		0.5	1.0	IIIA
$\Delta V_O / \Delta T$	Output Voltage Drift ⁽⁴⁾	I _O = 5 mA			-1		mV/°C
V _N	Output Noise Voltage	f = 10 Hz to 1	$f = 10 \text{ Hz to } 100 \text{ kHz}, T_A = +25^{\circ}\text{C}$		76		μV
RR	Ripple Rejection ⁽⁴⁾	f = 120 Hz, V _I = 15 V to 25 V		55	71		dB
V _{Drop}	Dropout Voltage	$I_{O} = 1 \text{ A}, T_{J} = +25^{\circ}\text{C}$			2		V
r _O	Output Resistance ⁽⁴⁾	f = 1 kHz			18		mΩ
I _{SC}	Short Circuit Current	V _I = 35 V, T _A = +25°C			230		mA
I _{PK}	Peak Current ⁽⁴⁾	$T_J = +25^{\circ}C$			2.2		Α

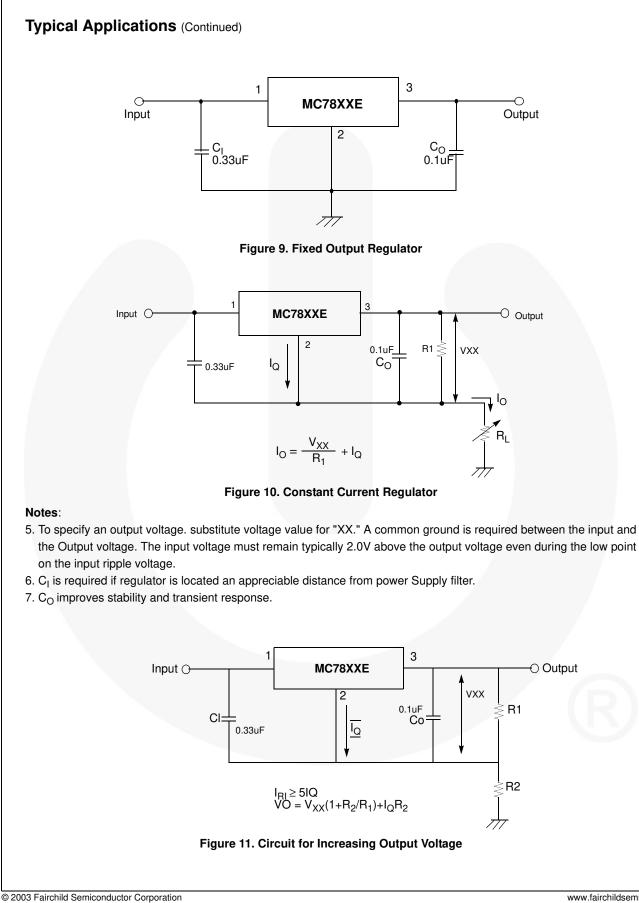
Notes:

3. Load and line regulation are specified at constant junction temperature. Changes in V_O due to heating effects must be taken into account separately. Pulse testing with low duty is used.

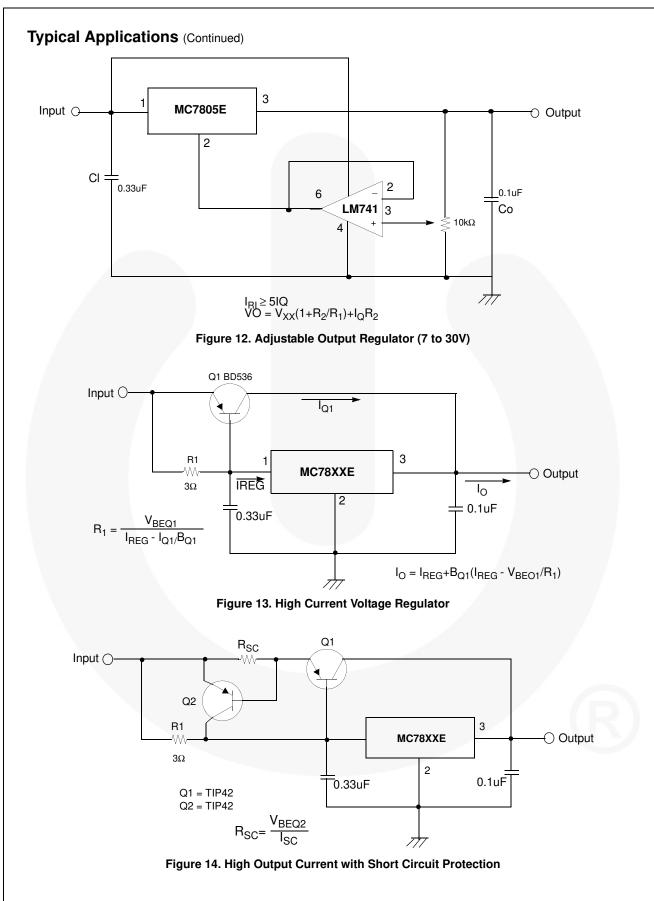
4. These parameters, although guaranteed, are not 100% tested in production.



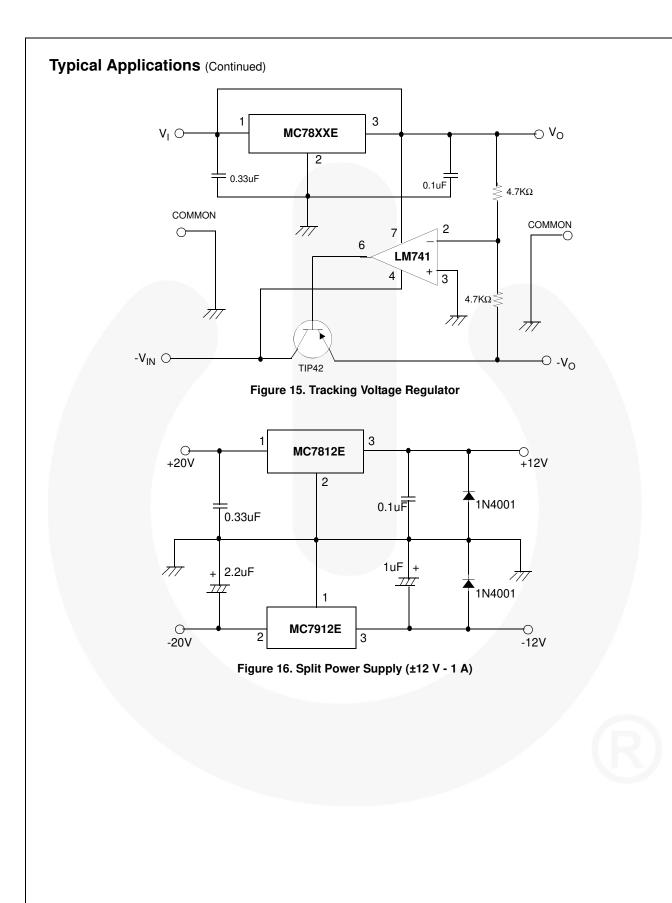


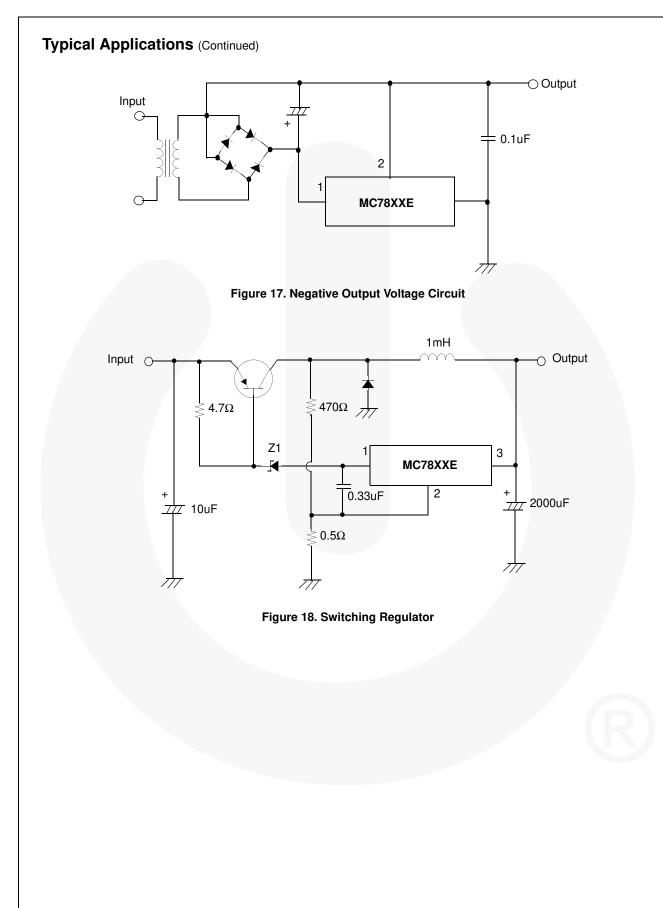


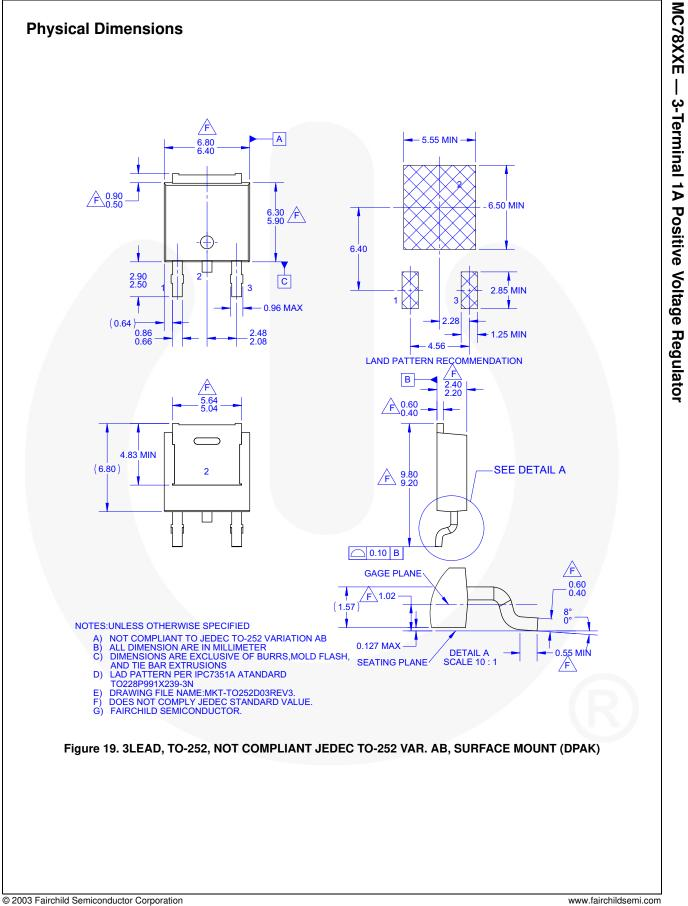
MC78XXE Rev. 1.6



MC78XXE — 3-Terminal 1A Positive Voltage Regulator







MC78XXE Rev. 1.6

FAIRCHILD. TRADEMARKS The following includes registered and unregistered trademarks and service marks, owned by Fairchild Semiconductor and/or its global subsidiaries, and is not intended to be an exhaustive list of all such trademarks. AccuPower™ F-PFS™ **OPTOPLANAR[®]** AttitudeEngine™ **FRFET**[®] Awinda[®] AX-CAP[®]* Global Power Resource ® TinyBoost® GreenBridge™ TinyBuck® Power Supply WebDesigner™ BitSiC™ TinyCalc™ Green FPS™ PowerTrench Build it Now™ TinyLogic® Green FPS™ e-Series™ PowerXS™ CorePI US™ Gmax™ TINYOPTO™ Programmable Active Droop™ CorePOWER™ TinyPower™ GTO™ QFĔT CROSSVOLT™ TinyPWM™ IntelliMAX™ QS™ TinvWire™ CTL™ ISOPI ANAR™ Quiet Series™ Current Transfer Logic™ TranSiC™ Making Small Speakers Sound Louder RapidConfigure™ **DEUXPEED**[®] and Better TriFault Detect™ Dual Cool™ TRUECURRENT®* MegaBuck™ Saving our world, 1mW/W/kW at a time™ **EcoSPARK**[®] MICROCOUPLER™ μSerDes™ SignalWise™ EfficientMax™ MicroFET™ μ_{Ser} SmartMax™ ESBC™ MicroPak™ SMART START™ MicroPak2™ F UHC Solutions for Your Success™ MillerDrive™ Ultra FRFET™ Fairchild® SPM[®] MotionMax™ UniFET™ Fairchild Semiconductor® STEALTH™ MotionGrid® VCX™ FACT Quiet Series™ SuperFET[®] MTi[®] VisualMax™ FACT[®] FAST[®] SuperSOT™-3 MTx® VoltagePlus™ SuperSOT™-6 MVN® XS™ FastvCore™ SuperSOT™-8 mWSaver® Xsens™ FETBench™ SupreMOS[®] OptoHiT™ 仙童™ **FPS**TM SyncFET™ **OPTOLOGIC[®]** Sync-Lock™

* Trademarks of System General Corporation, used under license by Fairchild Semiconductor.

DISCLAIMER

FAIRCHILD SEMICONDUCTOR RESERVES THE RIGHT TO MAKE CHANGES WITHOUT FURTHER NOTICE TO ANY PRODUCTS HEREIN TO IMPROVE RELIABILITY, FUNCTION, OR DESIGN. TO OBTAIN THE LATEST, MOST UP-TO-DATE DATASHEET AND PRODUCT INFORMATION, VISIT OUR WEBSITE AT <u>HTTP://WWW.FAIRCHILDSEMI.COM</u>, FAIRCHILD DOES NOT ASSUME ANY LIABILITY ARISING OUT OF THE APPLICATION OR USE OF ANY PRODUCT OR CIRCUIT DESCRIBED HEREIN; NEITHER DOES IT CONVEY ANY LICENSE UNDER ITS PATENT RIGHTS, NOR THE RIGHTS OF OTHERS. THESE SPECIFICATIONS DO NOT EXPAND THE TERMS OF FAIRCHILD'S WORLDWIDE TERMS AND CONDITIONS, SPECIFICALLY THE WARRANTY THEREIN. WHICH COVERS THESE PRODUCTS.

LIFE SUPPORT POLICY

FAIRCHILD'S PRODUCTS ARE NOT AUTHORIZED FOR USE AS CRITICAL COMPONENTS IN LIFE SUPPORT DEVICES OR SYSTEMS WITHOUT THE EXPRESS WRITTEN APPROVAL OF FAIRCHILD SEMICONDUCTOR CORPORATION.

As used herein:

- Life support devices or systems are devices or systems which, (a) are intended for surgical implant into the body or (b) support or sustain life, and (c) whose failure to perform when properly used in accordance with instructions for use provided in the labeling, can be reasonably expected to result in a significant injury of the user.
- A critical component in any component of a life support, device, or system whose failure to perform can be reasonably expected to cause the failure of the life support device or system, or to affect its safety or effectiveness.

ANTI-COUNTERFEITING POLICY

Fairchild Semiconductor Corporation's Anti-Counterfeiting Policy. Fairchild's Anti-Counterfeiting Policy is also stated on our external website, www.fairchildsemi.com, under Sales Support.

Counterfeiting of semiconductor parts is a growing problem in the industry. All manufacturers of semiconductor products are experiencing counterfeiting of their parts. Customers who inadvertently purchase counterfeit parts experience many problems such as loss of brand reputation, substandard performance, failed applications, and increased cost of production and manufacturing delays. Fairchild is taking strong measures to protect ourselves and our customers from the proliferation of counterfeit parts. Fairchild strongly encourages customers to purchase Fairchild parts either directly from Fairchild or from Authorized Fairchild Distributors who are listed by country on our web page cited above. Products customers buy either from Fairchild directly or from Authorized Fairchild Distributors are genuine parts, have full traceability, meet Fairchild's quality standards for handling and storage and provide access to Fairchild's full range of up-to-date technical and product information. Fairchild and our Authorized Distributors will stand behind all warranties and will appropriately address any warranty issues that may arise. Fairchild will not provide any warranty coverage or other assistance for parts bought from Unauthorized Surces. Fairchild is committed to combat this global problem and encourage our customers to by buying direct or from authorized distributors.

PRODUCT STATUS DEFINITIONS

Datasheet Identification	Product Status	Definition
Advance Information	Formative / In Design	Datasheet contains the design specifications for product development. Specifications may change in any manner without notice.
Preliminary	First Production	Datasheet contains preliminary data; supplementary data will be published at a later date. Fairchill Semiconductor reserves the right to make changes at any time without notice to improve design.
No Identification Needed	Full Production	Datasheet contains final specifications. Fairchild Semiconductor reserves the right to make changes at any time without notice to improve the design.
Obsolete	Not In Production	Datasheet contains specifications on a product that is discontinued by Fairchild Semiconductor. The datasheet is for reference information only.
Obsolete	Not In Production	

ON Semiconductor and are trademarks of Semiconductor Components Industries, LLC dba ON Semiconductor or its subsidiaries in the United States and/or other countries. ON Semiconductor owns the rights to a number of patents, trademarks, copyrights, trade secrets, and other intellectual property. A listing of ON Semiconductor's product/patent coverage may be accessed at <u>www.onsemi.com/site/pdf/Patent-Marking.pdf</u>. ON Semiconductor reserves the right to make changes without further notice to any products herein. ON Semiconductor makes no warranty, representation or guarantee regarding the suitability of its products for any particular purpose, nor does ON Semiconductor assume any liability arising out of the application or use of any product or circuit, and specifically disclaims any and all liability, including without limitation special, consequential or incidental damages. Buyer is responsible for its products and applications using ON Semiconductor products, including compliance with all laws, regulations and safety requirements or standards, regardless of any support or applications information provided by ON Semiconductor. "Typical" parameters which may be provided in ON Semiconductor data sheets and/or specifications can and do vary in different applications and actual performance may vary over time. All operating parameters, including "Typicals" must be validated for each customer application by customer's technical experts. ON Semiconductor does not convey any license under its patent rights of others. ON Semiconductor products are not designed, intended, or authorized for use as a critical component in life support systems or any FDA Class 3 medical devices or medical devices with a same or similar classification in a foreign jurisdiction or any devices intended for implantation in the human body. Should Buyer purchase or use ON Semiconductor has against all claims, costs, damages, and expenses, and reasonable attorney fees arising out of, directly or indirectly, any claim of personal injury or death ass

PUBLICATION ORDERING INFORMATION

LITERATURE FULFILLMENT:

Literature Distribution Center for ON Semiconductor 19521 E. 32nd Pkwy, Aurora, Colorado 80011 USA Phone: 303-675-2175 or 800-344-3860 Toll Free USA/Canada Fax: 303-675-2176 or 800-344-3867 Toll Free USA/Canada Email: orderlit@onsemi.com N. American Technical Support: 800–282–9855 Toll Free USA/Canada Europe, Middle East and Africa Technical Support: Phone: 421 33 790 2910

Japan Customer Focus Center Phone: 81-3-5817-1050 ON Semiconductor Website: www.onsemi.com

Order Literature: http://www.onsemi.com/orderlit

For additional information, please contact your local Sales Representative

© Semiconductor Components Industries, LLC