imall

Chipsmall Limited consists of a professional team with an average of over 10 year of expertise in the distribution of electronic components. Based in Hongkong, we have already established firm and mutual-benefit business relationships with customers from, Europe, America and south Asia, supplying obsolete and hard-to-find components to meet their specific needs.

With the principle of "Quality Parts, Customers Priority, Honest Operation, and Considerate Service", our business mainly focus on the distribution of electronic components. Line cards we deal with include Microchip, ALPS, ROHM, Xilinx, Pulse, ON, Everlight and Freescale. Main products comprise IC, Modules, Potentiometer, IC Socket, Relay, Connector. Our parts cover such applications as commercial, industrial, and automotives areas.

We are looking forward to setting up business relationship with you and hope to provide you with the best service and solution. Let us make a better world for our industry!



Contact us

Tel: +86-755-8981 8866 Fax: +86-755-8427 6832 Email & Skype: info@chipsmall.com Web: www.chipsmall.com Address: A1208, Overseas Decoration Building, #122 Zhenhua RD., Futian, Shenzhen, China



Thick film rectangular

MCR10 (2012 size : 1 / 8W)

Features

- 1) Power rating of 1 / 8W
- 2) Highly reliable chip resistor
- Ruthenium oxide dielectric offers superior resistance to the elements.
- Electrodes not corroded by soldering Thick film makes the electrodes very strong.
- 4) Leading the world in development and mass production. Since start of production in 1982 (first in the wold), this component has established a solid reputation as a generalpurpose chip resistor.
- ROHM resistors have approved ISO–9001 certification.
 Design and specifications are subject to change without notice. Carefully check the specification sheet before using or ordering it.

Item	Conditions	Specifications	
Rated power	Power must be derated according to the power derating curve in Figure 1 when ambient temperature exceeds 70°C.	0.125W (1 / 8W) at 70°C	
Rated voltage	The voltage rating is calculated by the following equation. If the value obtained exceeds the limiting element voltage, the voltage rating is equal to the maximum operating voltage. E: Rated voltage (V) $E=\sqrt{P\times R}$ P: Rated power (W) R: Nominal resistance (Ω)	Limiting element voltage 150V	
Nominal resistance	See Table 1.		
Operating temperature		–55°C ∼ + 155°C	

Ratings

Resistors

Jumper type		Table 1			
Resistance	Max. $50m\Omega$	Resistance tolerance	Resistance range (Ω)		Resistance temperature coefficient (ppm/°C)
Rated current	2A	F (±1%)	0.1 ≤ R < 0.15	(F24)	400+200
Operating temperature	-55°C to +155°C	(11/0)	0.15 ≤ R < 10	·····	±250
				(E24,96)	±100
		J (±5%)	$0.1 \le R < 0.15$	(E24)	400±200
			0.15 ≤ R < 1	(E24)	±250
			1.0 ≤ R < 2.2	(E24)	500±350
			2.2 ≤ R < 10	(E24)	±500
			10 ≤ R ≤ 10M	(E24)	±200

• Before using components in circuits where they will be exposed to transients such as pulse loads (short-duration, high-level loads), be certain to evaluate the component in the mounted state. In addition, the reliability and performance of this component cannot be guaranteed if it is used with a steady state voltage that is greater than its rated voltage.

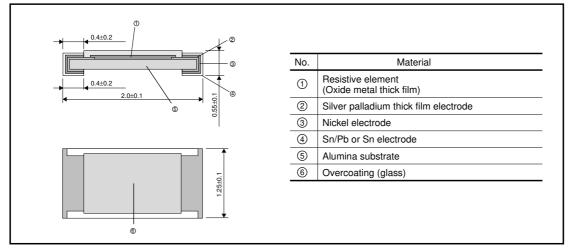
Characteristics

ltara	Guaran	teed value		
Item	Resistor type Jumper type		- Test conditions (JIS C 5201-1)	
Resistance	J : ±5% F : ±1%	Max. 50mΩ	JIS C 5201-1 4.5	
Variation of resistance with temperature	See	Table.1	JIS C 5201-1 4.8 Measurement : -55 / +25 / +125°C	
Overload	± (2.0%+0.1Ω)	Max. 50mΩ	JIS C 5201-1 4.13 Rated voltage (current) ×2.5, 2s. Maximum overload voltage : 200V	
Solderability		bating of minimum of ce being immersed damage.	JIS C 5201-1 4.17 Rosin Ethanol (25%WT) Soldering condition : 235±5°C Duration of immersion : 2.0±0.5s.	
Resistance to soldering heat	± (1.0%+0.05Ω) No remarkable abnorn	Max. 50m Ω nality on the appearance.	JIS C 5201-1 4.18 Soldering condition : 260±5°C Duration of immersion : 10±1s.	
Rapid change of temperature	± (1.0%+0.05Ω)	Max. 50mΩ	JIS C 5201-1 4.19 Test temp. : -55°C~+125°C 5cyc	
Damp heat, steady state	± (3.0%+0.1Ω)	Max. 100mΩ	JIS C 5201-1 4.24 40°C, 93%RH Test time : 1,000h~1,048h	
Endurance at 70°C	± (3.0%+0.1Ω)	Max. 100mΩ	JIS C 5201-1 4.25.1 Rated voltage (current), 70°C 1.5h : ON – 0.5h : OFF Test time : 1,000h~1,048h	
Endurance	± (3.0%+0.1Ω)	Max. 100mΩ	JIS C 5201-1 4.25.3 155°C Test time : 1,000h~1,048h	
Resistance to solvent	± (1.0%+0.05Ω)	Max. 50mΩ	JIS C 5201-1 4.29 23±5°C, Immersion cleaning, 5±0.5min. Solvent : 2-propanol	
Bend strength of the end face plating	± (1.0%+0.05Ω) Without mechanical of	Max. 50mΩ Jamage such as breaks.	JIS C 5201-1 4.33	

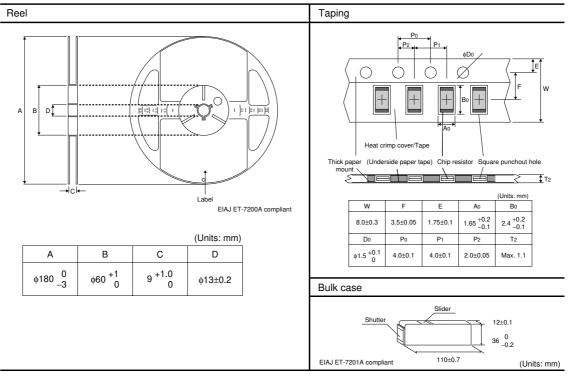


Resistors

• External dimensions (Units : mm)

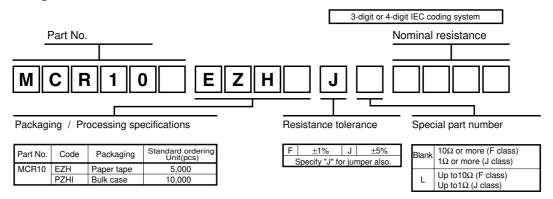


Packaging

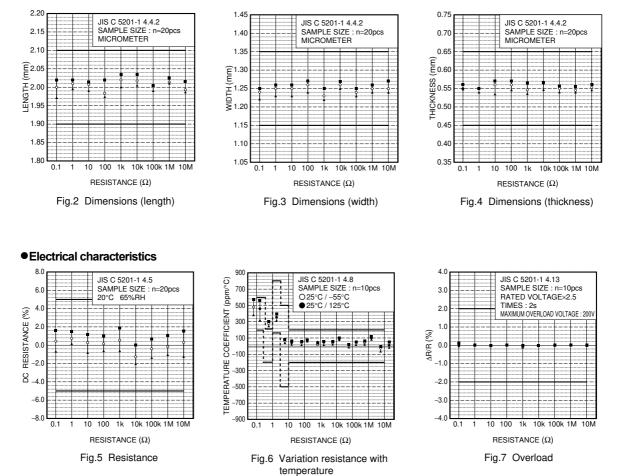


Resistors

Part designation



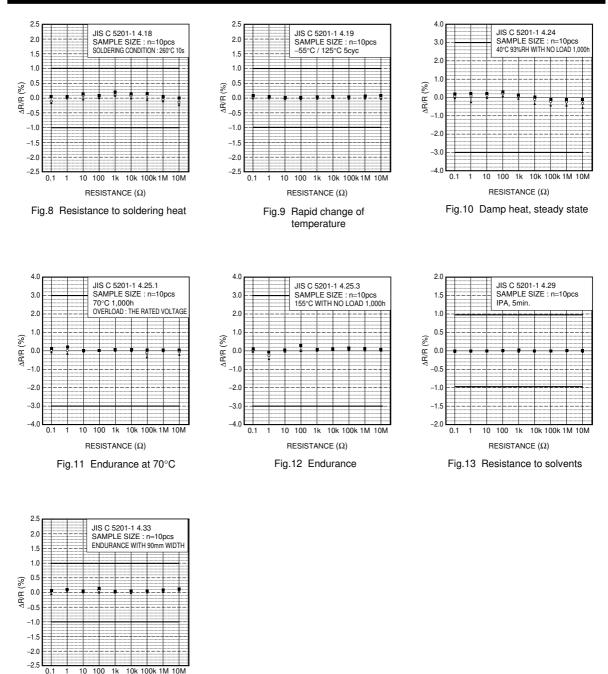
Dimensions



ROHM

MCR10

Resistors



RESISTANCE (Ω) Fig.14 Bend strength of the end face plating

0.1 1