

Chipsmall Limited consists of a professional team with an average of over 10 year of expertise in the distribution of electronic components. Based in Hongkong, we have already established firm and mutual-benefit business relationships with customers from, Europe, America and south Asia, supplying obsolete and hard-to-find components to meet their specific needs.

With the principle of "Quality Parts, Customers Priority, Honest Operation, and Considerate Service", our business mainly focus on the distribution of electronic components. Line cards we deal with include Microchip, ALPS, ROHM, Xilinx, Pulse, ON, Everlight and Freescale. Main products comprise IC, Modules, Potentiometer, IC Socket, Relay, Connector. Our parts cover such applications as commercial, industrial, and automotives areas.

We are looking forward to setting up business relationship with you and hope to provide you with the best service and solution. Let us make a better world for our industry!



Contact us

Tel: +86-755-8981 8866 Fax: +86-755-8427 6832

Email & Skype: info@chipsmall.com Web: www.chipsmall.com

Address: A1208, Overseas Decoration Building, #122 Zhenhua RD., Futian, Shenzhen, China








-

3.5mm Pitch Miniature Double Row Connector for Secondary Power (Product Compliant to UL/CSA Standard)

MDF6 Series



■Features

1. Pitch 3.5mm Miniature Type

This is a space saving miniature connector where the adjacent contact pitch is set to 3.5mm and the opposite length is set to 5mm double-row alignment.

2. Current Capacity Secures 7A

Despite miniature power connector, the current capacity 7A is secured using the AWG No.16 cable.

3. Box Type Header


The box type header secures scoop-proof insertion, and perfectly prevents mis-insertion.

4. Inner Type Full Lock Adopted

Adopting the inner type full lock which the locking area is not exposed to the outside, the connector can be engaged under the high reliable and stable conditions.

■Applications

Secondary power units for various equipment



■Product Specifications

Rating	Current rating (Note1)	Cable Size	AWG#16 : 7A AWG#18 : 6A AWG#20 : 5A AWG#22 : 4A	Operating Temperature Range Operating Moisture Range Storage Temperature Range	40 to 80%
	Voltage rating		300V AC	Storage Moisture Range	40 to 70% (Note3)

Standard Value Applicant to the UL CSA Safety Standard					
	Current rating	Cabla Siza	AWG#16 to #18 : 6A		
Rating		Cable Size	AWG#20 to #22 : 4A		
	Voltage rating	30V AC			

■UL CSA Safety Standard File No.

UL :E52653 CSA :LR95109

Item	Specification	Condition		
1. Insulation Resistance	1000M ohms min	500V DC		
2. Withstanding voltage	No flashover or insulation breakdown.	1500V AC/1 minute		
3. Contact Resistance	30m ohms max	100mA		
4. Single Insertor/Extraction Force	0.4N(40gf) min., 4.9N(500gf) max.	Measured at the steel pin with 1.52×0.76±0.002mm		
5. Vibration No electrical discontinuity of 1μ s or more		Frequency: 10 to 55 Hz, single amplitude of 0.75 mm, 2 hours in each of the 3 directions.		
6. Humidity (Steady state)	Contact resistance: 30m ohms max.Insulation resistance: 1000M ohms min.	96 hours at temperature of 40±2°C and humidity of 90% to 95%		
7. Tammaratura Cuala	Contest resistance: 20m share moviles detian resistance: 1000M share min	(-55°C: 30 minutes → 5 to 35°C: 10 minutes		
7. Temperature Cycle	Contact resistance: 30m ohms max:Insulation resistance: 1000M ohms min.	85°C: 30 minutes → 5 to 35°C: 10 minutes) 5 cycles		
8. Durability (Mating/un-mating)	Contact resistance: 30m ohms max.	Tin/tin-copper plated 30 cycles		
O. Desistance to Coldevine heat	No defermention of common outs off estimating months are	Flow: 250℃ for 10 seconds		
9. Resistance to Soldering heat	No deformation of components affecting performance.	Manual soldering: 300℃ for 3 seconds		

- Note 1: The rated current will be changed according to applicable cable sizes. The header rating only is 7A.
- Note 2: Includes temperature rise caused by current flow.
- Note 3: The term "storage" refers to products stored for long period of time prior to mounting and use. Operating Temperature Range and Humidity range covers non conducting condition of installed connectors in storage, shipment or during transportation.
- Note 4: Information contained in this catalog represents general requirements for this Series. Contact us for the drawings and specifications for a specific part number shown.

■Material

Product Part		Material	Treatment	Remarks	
Crimping Socket Insulator		Polyamide resin White (Natural)		UL94V-0	
Crimping Contact for Socket	Contact	Phosphor bronze	Tin plated		
Din Heeder	Insulator	Polyamide resin	White (Natural)	UL94V-0	
Pin Header	Contact	Brass	Tin-copper plated		

■Ordering Information

●Connector

 $\frac{\text{MDF6}}{\bullet} - \frac{*}{2} \frac{\text{DS}}{\bullet} - \frac{3.5}{4} \frac{\text{C}}{\bullet}$


① Series Name : MDF 6	4 Contact Pitch : 3.5mm
2 Number of Contacts: 4 to 20	Contact type
3 Connector Type	C : Crimping socket
DS : Double row socket	DSA: Straight dip
DP : Double row pin header	DS : Right angle dip

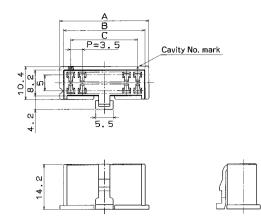
●Contact

MDF6 - 1618 SCF

♠ Applicable Cable Size
 1618 : AWG#16 to #18
 2022 : AWG#20 to #22
 ♠ Packaging Type
 SCF: Socket Contact, Reel
 SC : Socket Contact, Bag

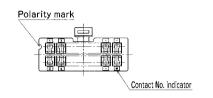
■Double Row Socket





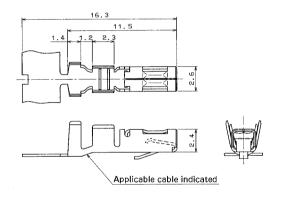
Unit: mm

Part Number	CL No.	Number of Contacts	Α	В	С	RoHS
MDF6- 4DS-3.5C	547-0074-1	4	10.5	8.1	3.5	
MDF6- 6DS-3.5C	547-0075-4	6	14.0	11.6	7.0	
MDF6- 8DS-3.5C	547-0076-7	8	17.5	15.1	10.5	
MDF6-10DS-3.5C	547-0077-0	10	21.0	18.6	14.0	
MDF6-12DS-3.5C	547-0078-2	12	24.5	22.1	17.5	YES
MDF6-14DS-3.5C	547-0079-5	14	28.0	25.6	21.0	
MDF6-16DS-3.5C	547-0080-4	16	31.5	29.1	24.5	
MDF6-18DS-3.5C	547-0081-7	18	35.0	32.6	28.0	
MDF6-20DS-3.5C	547-0082-0	20	38.5	36.1	31.5	



Note: A packaging quantity is delivered by the bag unit (100 pcs.). If needed, please order the products per bag.

■Socket Crimping contact



● Applicable Cable (Tin plating Annealed Copper Wire)

Conductor Size (Wire construction)	Jacket Diameter
AWG #16 (26cores/0.254mm)	
AWG #18 (34cores/0.18 mm)	φ2.5 to φ2.0mm
AWG #20 (21cores/0.18 mm)	
AWG #22 (17cores/0.16 mm)	φ1.9 to φ1.5mm

Note: If other cables are used instead of the applicable cable, please contact Hirose sales department.

●Recommended Cable

●Strip Length

UL1061, UL1007

2.7 to 4.4mm


Part Number	CL No.	Applicable Cable		Packaging Type	Quantity	RoHS
Fait Number	GL NO.	AWG Size	Jacket Diameter	r dollaging Typo	Quantity	110110
MDF6-1618SCF	547-0070-0	"10, "10	0.5.1.0.0	Reel	5000	
MDF6-1618SC	547-0071-3	#16 to #18	2.5 to 2.0	Bag	100	V
MDF6-2022SCF	547-0072-6	#00 L #00	401.45	Reel	5000	Yes
MDF6-2022SC	547-0073-9	#20 to #22	1.9 to 1.5	Bag	100	

◆Applicable Crimping Tool

Type	Part Number	CL No.	Applicable Contact
Main press unit	CM105	901-0005-4	
Applicator	AP105-MDF6-1618S	901-4512-4	MDF6-1618SCF
Applicator	AP105-MDF6-2022S	901-4513-7	MDF6-2022SCF
Manual Crimping Tool	MDF6-TA1618HC	550-0203-5	MDF6-1618SC
Manual Crimping Tool	MDF6-TA2022HC	550-0204-8	MDF6-2022SC
Extraction Tool	DF-C-PO(A)	550-0170-8	MDF6-***SC(F)

Note: If any trouble has occurred due to other tools, which are not designated by Hirose, Hirose won't guarantee any products.

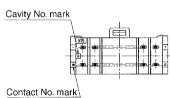
■Double Row Pin Header: Straight Type



●Board Hole Diameter : \(\phi 1.3 \)^{+0.1}

●Applicable Board Thickness: 1.6±0.2

Polarity mark 0,76×1,52 □0.76



- 11	nı	٠.	m	r

Part Number	CL No.	Number of Contacts	Α	В	RoHS
MDF6- 4DP-3.5DSA(05)	547-0083-2-05	4	10.5	3.5	
MDF6- 6DP-3.5DSA(05)	547-0084-5-05	6	14	7	
MDF6- 8DP-3.5DSA(05)	547-0085-8-05	8	17.5	10.5	
MDF6-10DP-3.5DSA(05)	547-0086-0-05	10	21	14	
MDF6-12DP-3.5DSA(05)	547-0087-3-05	12	24.5	17.5	Yes
MDF6-14DP-3.5DSA(05)	547-0088-6-05	14	28	21	
MDF6-16DP-3.5DSA(05)	547-0089-9-05	16	31.5	24.5	
MDF6-18DP-3.5DSA(05)	547-0090-8-05	18	35	28	
MDF6-20DP-3.5DSA(05)	547-0091-0-05	20	38.5	31.5	

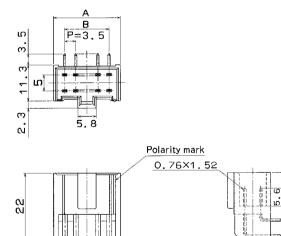
Note1: A packaging quantity is delivered by the bag unit (100 pcs.). If needed, please order the products per bag.

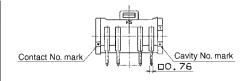
■Double Row Pin Header: Right Angle Type



●Board Hole Diameter : $φ1.3^{+0.1}_{0}$

●Applicable Board Thickness: 1.6±0.2



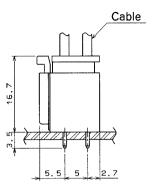


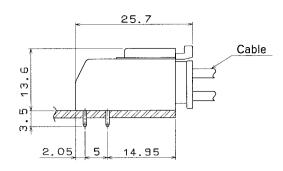
Unit: mm

Part Number	CL No.	Number of Contacts	Α	В	RoHS
MDF6- 4DP-3.5DS(05)	547-0270-0-05	4	10.5	3.5	
MDF6- 6DP-3.5DS(05)	547-0271-2-05	6	14	7	Yes
MDF6- 8DP-3.5DS(05)	547-0272-5-05	8	17.5	10.5	res
MDF6-10DP-3.5DS(05)	547-0273-8-05	10	21	14	

Note1: A packaging quantity is delivered by the bag unit (100 pcs.). If needed, please order the products per bag.

◆ Application Pattern





◆ Precautions

1. Recommended Soldering Condition	Flow: 250°C for 10 seconds max.
	Manual soldering: 300℃ for 3 seconds max.
2. Cleaning Condition	Refer to the "Nylon Connector Use Hand book".
3. Connection Condition	Refer to the "Nylon Connector Use Hand book".
4. Cautions	■The color phase of this product is slightly different from that of the formed product according to
	the manufacturing lot and future storage conditions, but the difference doesn't affect the
	performance.
5. Precations	Refer to the "Nylon Connector Use Hand book".