

Chipsmall Limited consists of a professional team with an average of over 10 year of expertise in the distribution of electronic components. Based in Hongkong, we have already established firm and mutual-benefit business relationships with customers from, Europe, America and south Asia, supplying obsolete and hard-to-find components to meet their specific needs.

With the principle of "Quality Parts, Customers Priority, Honest Operation, and Considerate Service", our business mainly focus on the distribution of electronic components. Line cards we deal with include Microchip, ALPS, ROHM, Xilinx, Pulse, ON, Everlight and Freescale. Main products comprise IC, Modules, Potentiometer, IC Socket, Relay, Connector. Our parts cover such applications as commercial, industrial, and automotives areas.

We are looking forward to setting up business relationship with you and hope to provide you with the best service and solution. Let us make a better world for our industry!



Contact us

Tel: +86-755-8981 8866 Fax: +86-755-8427 6832

Email & Skype: info@chipsmall.com Web: www.chipsmall.com

Address: A1208, Overseas Decoration Building, #122 Zhenhua RD., Futian, Shenzhen, China



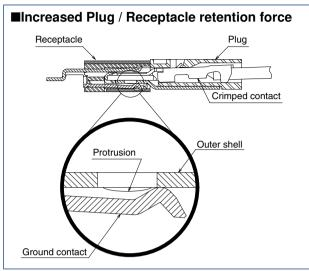




1.0 mm Pitch, Board-to-Wire LCD Interface Connectors

MDF76 Series





■Features

1. High-speed data transfer

Ground contacts opposite the signal contacts (Receptacle) provide superior impedance matching.

2. EMI protection

Metal shell provides shielding and ground connections.

3. Increased Plug / Receptacle retention force

Unique configuration of the receptacle ground contacts mating with the corresponding plug increases the retention force between them.

(MDF76-30P-1 Plug mated with MDF76KBW or MDF76LBRW Receptacles.)

4. Incorrect insertion prevention

Built-in polarizing features prevent reverse insertion of the plug in the receptacle.

5. High board retention force

Metal shell is soldered directly to the PC board.

6. RoHS compliant

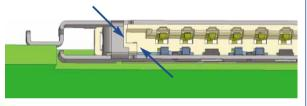
All components and materials comply with the requirements of EU Directive 2002/95/EC.

Applications

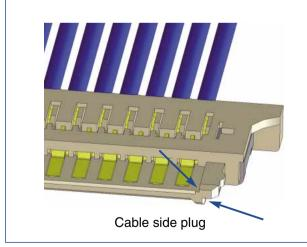
Notebook computers, desktop computers, Liquid Crystal Panels, LCD monitors and other devices requiring discrete wire connections with a low-profile high performance connectors.

■Incorrect insertion prevention

A vertically asymmetrical key form prevents reverse insertion.



Board side receptacle



■Specifications

Ratings	Current rating (Note 1)	Wire size	AWG 28 to 30: 1.0 A AWG 32: 0.8 A	Operating temperature range Operating humidity range	-40°C to +85°C (Note 2) RH 20% to 80%
	(Note 1)	Wile Size	AWG 36: 0.5 A	Storage temperature range	-10°C to +60°C (Note 3)
	Voltage rating		200 V AC	Storage humidity range	RH 40% to 70% (Note 3)

Item	Specification	Conditions
1. Insulation resistance	100 MΩ min.	100 V DC
2. Withstanding voltage	No flashover or insulation breakdown	500 V AC / 1 minute
3. Contact resistance	40 mΩ max.	20 mV max., at 1 mA.
4. Durability	Contact resistance: 80 mΩ max. No deformation of components affecting performance.	50 cycles
5. Vibration	No electrical discontinuity of 1 μ s or longer No damage, cracks or parts dislocation.	Frequency: 10 to 55 Hz, single amplitude of 0.75 mm, 10 cycles in each of the 3 axial directions
6. Shock	No electrical discontinuity of 1 μ s or longer No damage, cracks or parts dislocation.	Acceleration of 490 m/s², 11 ms duration, sine half-wave, 3 cycles in each of the 3 axis
7. Humidity	Contact resistance: 80 m Ω max., Insulation resistance: 50 M Ω min.	96 hours at 60 ±2°C, and humidity of 90% to 95%
8. Temperature cycle	Contact resistance: 80 m Ω max., Insulation resistance: 50 M Ω min. No damage, cracks or parts dislocation.	-55°C → 5 to 35 °C → 85 °C → 5 to 35 °C Times: 30 min. → 2 min. to 3 min. → 30 min. → 2min. to 3 min. 5 cycle
Resistance to soldering heat	No deformation of components affecting performance.	Reflow : At the recommended temperature profile Manual soldering : 300℃ for 3 seconds

- Note 1: The current rating will differ depending on the wire size used.
- Note 2: Includes temperature rise caused by current flow.
- Note 3: The term "storage" refers to products stored for a long period prior to mounting and use. The operating temperature and humidity range covers the non-conducting condition of connectors after board mounting and the

temporary storage conditions of transportation, etc.

■Material

Plug

Part	Material	Finish	Remarks
Insulator	Polyamide	Color: Beige	UL94V-0
Ground plate	Stainless steel	Tin plated	
Crimp contact	Phosphor bronze	Gold plated	

Receptacle

Part	Material	Finish	Remarks
Insulator	Polyamide or LCP (Note 4)	Color: Beige or black (Note 5)	UL94V-0
Contacts	Phosphor bronze	Gold plated	
Ground contact	Stainless steel	Tin plated	
Shell	Stairliess steel	Tin plated or gold plated (Note 6)	UL94V-0

- Note 4: Low profile receptacles MDF76KBW and MDF76LBRW are polyamide.
 - High profile receptacles MDF76TW, MDF76URW, and MDF76GW are LCP.
- Note 5: Low profile receptacles MDF76KBW, MDF76TW, and MDF76GW are beige.
 - Reverse mounting MDF76LBRW and MDF76URW are black.
- Note 6: Low profile receptacles MDF76KBW and MDF76LBRW have tin plating on the solder leads.
 - High profile receptacles MDF76TW, MDF76URW and MDF76GW have gold plating on the solder leads.

■Ordering information

●Plug

•Receptacle

$$\frac{\text{MDF76}}{\bullet} \ \frac{\#}{@} - \frac{\#}{\$} \ \frac{P}{•} - \frac{1}{•} \ \frac{C}{•}$$

$$\frac{MDF76}{1} \frac{**}{2} - \frac{*}{6} \frac{S}{4} - \frac{1}{6} \frac{H}{6}$$

Series Name : MDF76	Number of contacts : 30
2 Form type	Connector type
Plug Blank : Standard	P : Plug
Receptacle (Low profile)	S : Receptalce
KBW : Standard, mid-mount	6 Contact pitch : 1 mm
LBRW : Reverse, mid-mount	6 Housing type
Receptacle (High profile)	C : Crimp
TW : Standard, mid-mount	H : Right angle SMT
URW : Reverse, mid-mount	
GW : Standard, top board	

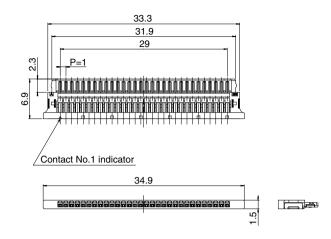
Contacts

MDF76 -
$$\frac{2836}{10}$$
 PCF A

Applicable conductor	Plating
2836 : AWG# 28 to 36	A : Gold plated
2 Packaging	
PCF : Male crimp contact / reel	

■Plug (Discrete cable)



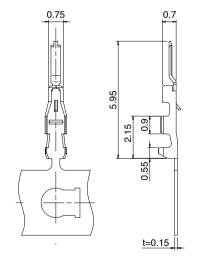


Shown terminated

- · Supplied in bag. (100 pieces/bag)
- · Contacts supplied separate

Part Number Insulator Color RoHS CL No. Number of contacts MDF76-30P-1C 547-0918-1 30 Beige YES

■Crimp contact



Part Number	CL No.	Packaging	Quantity	Finish	RoHS
MDF76-2836PCFA(41)	547-0919-4-41	Reel	1 Reel / 30,000	Gold plated	YES

● Applicable wire (Tin plated annealed copper wire)

Wire size (Stranded wire conductor)	Jacket diameter
AWG#28 (7 / 0.127mm)	0.6mm max.
AWG#30 (7 / 0.10mm)	
AWG#32 (7 / 0.08mm)	
AWG#36 (7 / 0.05mm)	0.4mm max.

Note: When using other than the recommended wire, contact nearest Hirose sales representative.

●Tools

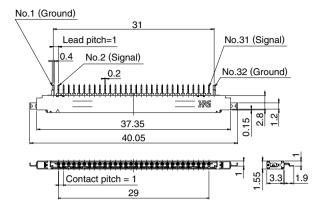
Туре	Part Number	CL No.
Applicator	AP105-MDF76-2836P	901-4613-1
Press	CM-105	901-0005-4
Extraction tool	DF-C-PO(B)	550-0179-2

All dimensions: mm

■Receptacles (Low profile)

●Right angle, Standard, mid-mount, SMT



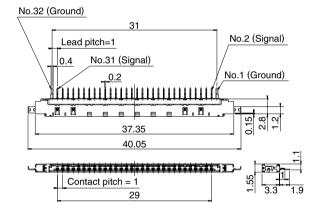


All dimensions: mm

Part Number	CL No.	Number of contacts	Insulator Color	Packaging	Above the mounting surface	RoHS
MDF76KBW-30S-1H(55)	547-0606-9-55	30	Beige	3,000 pcs. / reel	1.0 mm	YES

●Right angle, Reverse, mid-mount, SMT



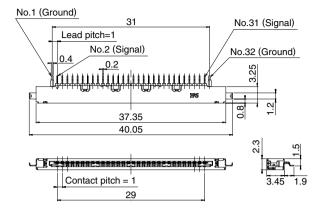


Part Number	CL No.	Number of contacts	Insulator Color	Packaging	Above the mounting surface	RoHS
MDF76LBRW-30S-1H(55)	547-0607-1-55	30	Black	3,000 pcs. / reel	1.1 mm	YES

■Receptacles (High profile)

●Right angle, Standard, mid-mount, SMT



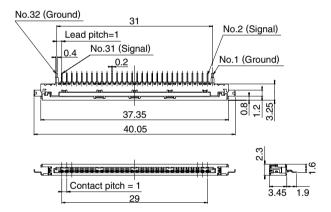


All dimensions: mm

Part Number	CL No.	Number of contacts	Insulator Color	Packaging	Above the mounting surface	RoHS
MDF76TW-30S-1H(55)	547-0912-5-55	30	Beige	2,500 pcs. / reel	1.5 mm	YES

●Right angle, Reverse, mid-mount, SMT




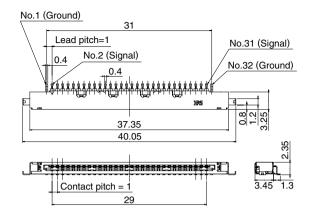


Part Number	CL No.	Number of contacts	Insulator Color	Packaging	Above the mounting surface	RoHS
MDF76URW-30S-1H(55)	547-0913-8-55	30	Black	2,500 pcs. / reel	1.6 mm	YES

■Receptacles (High profile)

•Right angle, Standard, top board, SMT





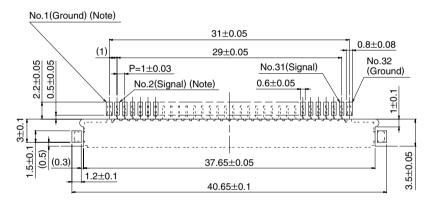
All dimensions: mm

Part Number	CL No.	Number of contacts	Insulator Color	Packaging	Above the mounting surface	RoHS
MDF76GW-30S-1H(55)	547-0916-6-55	30	Beige	2,500 pcs. / reel	2.35 mm	YES

■Recommended PCB mounting pattern

•Mid-mount

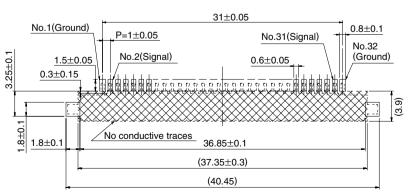
For receptacles: MDF76KBW-30S-1H(**) MDF76LBRW-30S-1H(**) MDF76TW-30S-1H(**) MDF76URW-30S-1H(**)



Note: For MDF76LBRW, MDF76URW, No.32 (Ground and No. 31 (Signal) are on left side.

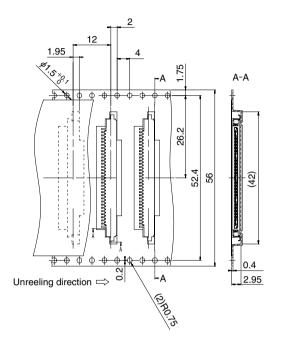
●Top board

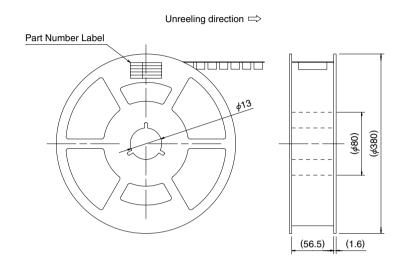
For receptacles: MDF76GW-30S-1H(**)



■Packaging Specifications

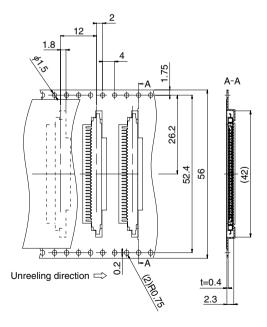
♦MDF76TW-30S-1H(55) MDF76URW-30S-1H(55) MDF76GW-30S-1H(55)

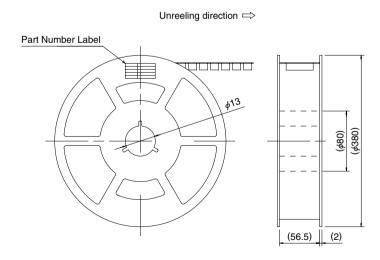




All dimensions: mm

♦MDF76KBW-30S-1H(55) MDF76LBRW-30S-1H(55)





● Usage Recommendations

1.Recommended temperature profile	Temperature (°C) 10sMAX
	255°CMAX
	220°C
	180°C
	150
	100
	Time (Seconds)
	Note 1: Up to 2 cycles of Reflow soldering is possible under the same conditions, provided that there is a return to normal
	temperature between the first and second cycle. Note 2: The temperature profile indicates the board surface
	temperature at the point of contacts with the connector terminals.
2.Recommended manual soldering	300±10°C for 3 seconds
3.Recommended screen thickness and open	Thickness: 0.15 mm
area ratio	Open area ratio: 100%
4.Board warpage	Maximum of 0.03 mm at the connector center, with both ends of the connector as reference points.
5.Cleaning conditions	Refer to "Nylon Connector Use Handbook".
6. Wire preparation and contact crimping	Refer to "Nylon Connector Use Handbook".
	The crimp contact termination must be performed using specified tools. All dimensions and crimp conditions are listed in applicable Crimp
	Condition Table and Crimping Quality Standards Manual.
7.Crimped contact extraction	■ Insert the contact retention tool in the insulator body and carefully lift the molded-in retention tab while pulling on the wire at the same time (Fig. 1).
	Do not deflect the molded-in retention tab more than is needed to release
	the contact. The tab should return to its initial position after the contact is removed.
	Note: If the tab is not returning to it's initial position carefully push I back
	before inserting the crimped contact.
	Permanent breakage of the molded-in retention tab will require replacement of the entire plug.
	Contact extraction tool
	Plug Molded-in contact retention tab
	Pull-out
	Figure 1. Contact Extraction

8.Crimped contact insertion	Contact must be inserted horizontally oriented as shown on Fig. 2 Do NOT attempt to insert crimped contact in any other direction. Horizontal insertion! MDF76-30P-1C Plug MDF76-2836PCFA(41) Crimped contact Figure 2. Crimped Contact Insertion
9.Connector mating / unmating	Mating / unmating of the connectors should be done in the direction parallel to the receptacle's mounting surface. Do not attempt to mate/unmate in any other direction. Note: The connectors will self-guide themselves within the 20° angle, as shown in Fig. 3. MDF76 # W-30S-1H(**) Receptacle PCB Figure 3. Angular mating / unmating
10.Precautions	Do not mate / unmate the connectors when the receptacle is NOT mounted on the PC board. Differences in color shade of molded components will not affect form, fit or function. Contact HRS if additional information is required.

USA:

HIROSE ELECTRIC (U.S.A.), INC. Headquarters

2688 Westhills Court, Simi Valley, CA 93065-6235

Phone: 1-805-522-7958 Fax: 1-805-522-3217 http://www.hiroseusa.com

USA:

HIROSE ELECTRIC (U.S.A.), INC. Chicago Office

2777 Finley Road, Suite 28 Downers Grove, IL

Phone: 1-630-916-1455 Fax: 1-630-916-1451 http://www.hiroseusa.com

GERMANY:

HIROSE ELECTRIC GmbH

Herzog-Carl-Strasse 4 D-73760 Ostfildern

(Scharnhauser Park) Phone: 49-711-4560-02-1 Fax: 49-711-4560-02-299 http://www.hirose.de

UNITED KINGDOM:

HIROSE ELECTRIC UK LTD.

Crownhill Business Centre 22 Vincent Avenue

Crownhill, Milton Keynes MK8 OAB

Phone: 44-1908-305400 Fax: 44-1908-305401 http://www.hirose.co.uk

CHINA:

HIROSE ELECTRIC CO., LTD. Shenzhen Office

Room 1902-05, Office Tower Shun Hing Square, DiWang Commercial Centre 5002 ShenNanDong Road, ShenZhen

Phne: 86-755-8207-0851 Fax: 86-755-8207-0873 http://www.hirose-china.com.cn

SINGAPORE:

HIROSE ELECTRIC CO., LTD.

10 Anson Road #26-16 International Plaza 079903

Phone: 65-6324-6113 Fax: 65-6324-6123

http://www.hirose-singapore.com.sg

USA:

HIROSE ELECTRIC (U.S.A.), INC. North California Office

20400 Stevens Creek Blvd., Ste 250, Cupertino,

CA 95014

Phone: 1-408-253-9640 Fax: 1-408-253-9641 http://www.hiroseusa.com

HIROSE ELECTRIC (U.S.A.), INC. New York Office

510 Broadhollow Road, Suite 305, Melville, NY

11747

Phone: 1-516-249-5259 http://www.hiroseusa.com

THE NETHERLANDS:

HIROSE ELECTRIC EUROPE B.V.

Beechavenue 46.1119 PV

Schiphol-Rijk

Phone: 31-20-6557490 Fax: 31-20-6557469 http://www.hiroseeurope.com

CHINA:

HIROSE ELECTRIC CO., LTD. Beijing Office

Unit 1605, Block A, ZhuBang2000 BusinessCenter, No.100, Balizhuang Xili, Chaoyang District, Beijing, 10025

Phone: 86-10-5165-9332 Fax: 86-10-8586-1418 http://www.hirose-china.com.cn

HONG KONG:

HIROSE ELECTRIC CO., LTD.

Unit 1102, Energy Plaza, 92 Granville Road,

Tsim Sha Tsui East, Kowloon Phone: 852-2803-5338 Fax: 852-2591-6560

http://www.hirose-hongkong.com.hk

KOREA:

HIROSE KOREA CO., LTD.

(#2NA311,Shihwa Industrial Complex),1261-10, Jeoungwhang-Dong, Shihung-City, Kyunggi-Do 429-450

Phone: 82-31-496-7000,7124 Fax: 82-31-496-7100 http://www.hirose.co.kr

USA:

HIROSE ELECTRIC (U.S.A.), INC. Dallas Office

1701 N. Greenville Ave. Ste 817, Richardson, TX

Phone: 1-469-330-9200 Fax: 1-469-330-9205 http://www.hiroseusa.com

HIROSE ELECTRIC (U.S.A.), INC. Detroit Office (Automotive)

37650 Professional Center Drive, Suite 120A,

Livonia, MI 48154 Phone: 1-734-542-9963 Fax: 1-734-542-9964 http://www.hiroseusa.com

FINLAND:

Hirose Electric Europe B.V. Finland Office

Teknobulevardi 3-5 01530 VANTAA Phone: 358-9-2517-8459 Fax: 358-9-2517-8460 http://www.hiroseeurope.com

CHINA:

HIROSE ELECTRIC (SHANGHAI) CO., LTD.

1501-02, Cross Tower Building 318 Fuzhou Road,

Huang Pu District Shanghai, 200001

Phone: 86-21-6391-3355 Fax: 86-21-6391-3335 http://www.hirose-china.com.cn

TAIWAN:

HIROSE ELECTRIC TAIWAN CO., LTD.

No.28 Lane 247 Sec. 2 Yen Ping N,Rd.Taipei

Phone: 886-2-2557-7351,7352 Fax: 886-2-2552-9851

http://www.hirose-taiwan.com.tw



HIROSE ELECTRIC CO.,LTD.

5-23,OSAKI 5-CHOME,SHINAGAWA-KU,TOKYO 141-8587,JAPAN PHONE: 81-3-3491-9741, FAX: 81-3-3493-2933

http://www.hirose.com

http://www.hirose-connectors.com