

Chipsmall Limited consists of a professional team with an average of over 10 year of expertise in the distribution of electronic components. Based in Hongkong, we have already established firm and mutual-benefit business relationships with customers from, Europe, America and south Asia, supplying obsolete and hard-to-find components to meet their specific needs.

With the principle of "Quality Parts, Customers Priority, Honest Operation, and Considerate Service", our business mainly focus on the distribution of electronic components. Line cards we deal with include Microchip, ALPS, ROHM, Xilinx, Pulse, ON, Everlight and Freescale. Main products comprise IC, Modules, Potentiometer, IC Socket, Relay, Connector. Our parts cover such applications as commercial, industrial, and automotives areas.

We are looking forward to setting up business relationship with you and hope to provide you with the best service and solution. Let us make a better world for our industry!



## Contact us

Tel: +86-755-8981 8866 Fax: +86-755-8427 6832

Email & Skype: info@chipsmall.com Web: www.chipsmall.com

Address: A1208, Overseas Decoration Building, #122 Zhenhua RD., Futian, Shenzhen, China







## **&TDK**

# 3-terminal Filters(SMD) For Signal Line

#### Conformity to RoHS Directive

## MEM Series MEM2012D Type

This chip type EMC filter eliminates the noise component from a communication line. This noise component can be eliminated by inserting this products in series with the communication line. In comparison to earlier multilayer chip EMC filters, signal waveform distortion is low after the signal has passed through the filter. Therefore this filter can be used for high speed pulse signal circuits and wide band analog RGB circuits.

#### **FEATURES**

- Small size (L2×W1.25×T0.85mm).
- · Steep attenuation characteristic.
- · Low distortion of signal after passing through filter.
- SMD product that can use taped packaging for automatic mounting.
- · Capable of reflow soldering.

### **TEMPERATURE RANGES**

#### **APPLICATIONS**

Single line noise elimination for PCs, CRTs, LC display panels, printers, game machines, DVD equipment, etc.

#### PRODUCT IDENTIFICATION

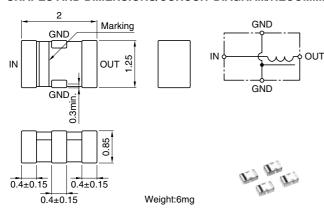
 $\frac{\text{MEM}}{(1)} \frac{2012}{(2)} \frac{\text{D}}{(3)} \frac{201R}{(4)} \frac{\text{X}}{(5)}$ 

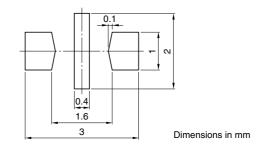
- (1) Series name
- (2) Dimensions LxW
- (3) Material code
- (4) Cutoff frequency 201R:200MHz
- (5) TDK internal code

#### **PACKAGING STYLE AND QUANTITIES**

Packaging style	Quantity
Taping	4000 pieces / reel

#### SHAPES AND DIMENSIONS/CURCUIT DIAGRAM/RECOMMENDED PC BOARD PATTERN

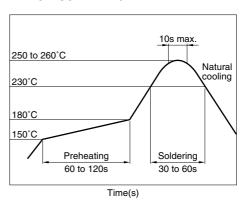




#### **ELECTRICAL CHARACTERISTICS**

Part No.	Rated voltage Edc (V)	Rated current Idc (mA)	Cutoff frequency (MHz)typ.	Attenuation (GHz)typ. [20dB min.]
MEM2012D201R	25	200	200	0.8 to 2
MEM2012D301R	25	200	300	0.9 to 2
MEM2012D401R	25	200	400	1 to 2
MEM2012D501R	25	200	500	1.1 to 2

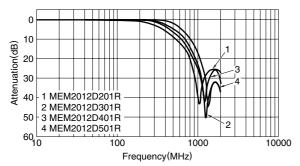
# RECOMMENDED SOLDERING CONDITION REFLOW SOLDERING



- Conformity to RoHS Directive: This means that, in conformity with EU Directive 2002/95/EC, lead, cadmium, mercury, hexavalent chromium, and specific bromine-based flame retardants, PBB and PBDE, have not been used, except for exempted applications.
- Please contact our Sales office when your application are considered the following:
  The device's failure or malfunction may directly endanger human life (e.g. application for automobile/aircraft/medical/nuclear power devices, etc.)



# TYPICAL ELECTRICAL CHARACTERISTICS ATTENUATION vs. FREQUENCY CHARACTERISTICS



<sup>•</sup> All specifications are subject to change without notice.