imall

Chipsmall Limited consists of a professional team with an average of over 10 year of expertise in the distribution of electronic components. Based in Hongkong, we have already established firm and mutual-benefit business relationships with customers from, Europe, America and south Asia, supplying obsolete and hard-to-find components to meet their specific needs.

With the principle of "Quality Parts, Customers Priority, Honest Operation, and Considerate Service", our business mainly focus on the distribution of electronic components. Line cards we deal with include Microchip, ALPS, ROHM, Xilinx, Pulse, ON, Everlight and Freescale. Main products comprise IC, Modules, Potentiometer, IC Socket, Relay, Connector. Our parts cover such applications as commercial, industrial, and automotives areas.

We are looking forward to setting up business relationship with you and hope to provide you with the best service and solution. Let us make a better world for our industry!



Contact us

Tel: +86-755-8981 8866 Fax: +86-755-8427 6832 Email & Skype: info@chipsmall.com Web: www.chipsmall.com Address: A1208, Overseas Decoration Building, #122 Zhenhua RD., Futian, Shenzhen, China



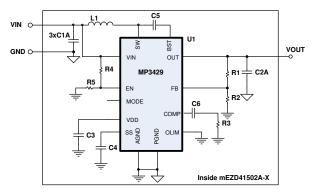


2.7V - 13V Input, 2A, Step-Up Power Supply



mEZ Product Options:

- 1. Ready-to-Use products 2. Do-It-Yourself.
- 2. Do-It-Yourself. <u>Manufacture</u> assistance
 - is provided



Block Diagram

ELECTRICAL CHARACTERISTICS

FEATURES

- Up to 13V Input Voltage
- 5V, 12V, 15V Output Options
- 2A Continuous Output Current
- Open Design Files and BOM
- 600kHz Fixed Frequency
 - High Efficiency
 - Over-Temperature Protection
- ORDERING INFORMATION

Part Number	Input Voltage (V)	Output Voltage (V)	Output Current (A)
MEZD41502A-A	2.7 - 4.2	5	2
MEZD41502A-B	2.7 - 10	12	2
MEZD41502A-C	3.4 - 13	15	2

mEZD4150xA-x FAMILY PRODUCTS

Part Number	Input Voltage (V)	Output Voltage (V)	Output Current (A)
mEZD41501A-X	2.7 - 13	5, 12, 15	1
mEZD41502A-X	2.7 - 13	5, 12, 15	2
mEZD41503A-X	2.7 - 10	5, 12	3

	mEZD41502A-A	2.7V to 4.2V
Input Voltage Range	mEZD41502A-B	2.7V to 10V
	mEZD41502A-C	3.4V to 13V
Output Voltage Set Accuracy		±2.2%
	$V_{IN}=3.3V,V_{OUT}=5V,I_{OUT}=2A$	27mV (Typ.)
Output Voltage Ripple	$V_{IN}=6.6V, V_{OUT}=12V, I_{OUT}=1A$	60mV (Typ.)
	$V_{IN}=6.6V,V_{OUT}=15V,I_{OUT}=1A$	90mV (Typ.)
Line Regulation	V_{IN} from MIN to MAX, $I_{OUT} = 1A$	±0.3%
Load Regulation	I_{OUT} from MIN to MAX, $V_{\text{IN}} = 6.6 \text{V}$	±0.5%
	$V_{IN}=3.3V,V_{OUT}=5V,I_{OUT}=2A$	97.2%
Efficiency	$V_{IN} = 6.6V, V_{OUT} = 12V, I_{OUT} = 2A$	97.4%
	$V_{IN}=6.6V,V_{OUT}=15V,I_{OUT}=2A$	96.7%
Switching Frequency	Typical switching frequency	600kHz
Short-Circuit Protection	No output short allowed	-
Operating Temperature Range		0 to 85°C
Over-Temperature Protection	OTP	150°C
Calculated MTBF	MIL-HDBK-217F	4185x10 ³ hrs

 mEZD41502A-X Rev. 1.3
 www.MonolithicPower.com

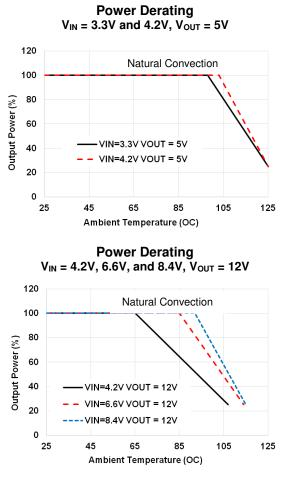
 4/20/2017
 MPS Proprietary Information.
 Patent Protected. Unauthorized Photocopy and Duplication Prohibited.

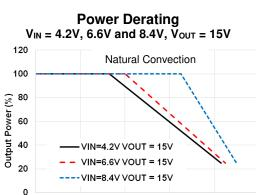
 Preliminary Specifications Subject to Change
 © 2017 MPS. All Rights Reserved.



2.7V - 13V Input, 2A, Step-Up Power Supply

TYPICAL PERFORMANCE CURVES





65

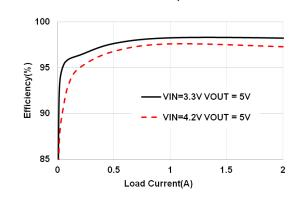
Ambient Temperature (OC)

85

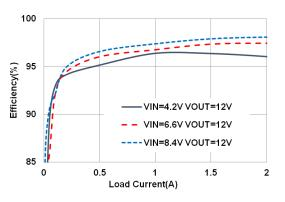
25

45

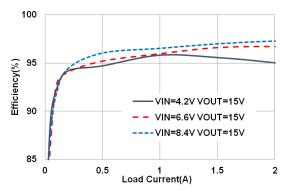
Efficiency vs. Load Current VIN = 3.3V and 4.2V, VOUT = 5V



Efficiency vs. Load Current VIN = 4.2V, 6.6V, and 8.4V, VOUT = 12V



Efficiency vs. Load Current V_{IN} = 4.2V, 6.6V and 8.4V, V_{OUT} = 15V



 mEZD41502A-X Rev. 1.3
 www.MonolithicPower.com

 4/20/2017
 MPS Proprietary Information.
 Patent Protected. Unauthorized Photocopy and Duplication Prohibited.

 Preliminary Specifications Subject to Change
 © 2017 MPS. All Rights Reserved.

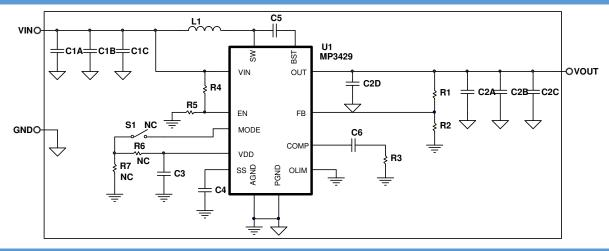
125

105



2.7V - 13V Input, 2A, Step-Up Power Supply

DO-IT-YOURSELF SCHEMATIC



BILL OF MATERIALS

Item	Qty	RefDes	Value	Description	Package	Manufacturer	Manufacturer P/N
1	3		00.LE	Ceramic Cap., 10V, X7R (A)	1206	Murata	GRM31CR71A226ME15L
1	3	C1A, C1B, C1C	22µF	Ceramic Cap., 25V, X7R (B,C)	1206	Murata	GRM31ER71E226KE15L
2	3	C2A, C2B, C2C	22µF	Ceramic Cap., 10V, X7R (A)	1210	Murata	GRM32ER71A226KE20L
2	3	02A, 02B, 020	ΖΖμι	Ceramic Cap., 25V, X7R (B,C)	1210	Murata	GRM32ER71E226KE15L
3	2	C2D, C5	100nF	Ceramic Cap., 25V, X7R	0603	Murata	GRM188R71E104KA01D
6	1	C3	4.7μF	Ceramic Cap., 6.3V, X5R	0603	Murata	GRM188R60J475KE19D
5	1	C4	22nF	Ceramic Cap., 25V, X7R	0603	Murata	GRM188R71E223JA01D
7	4	00	8.2nF(A)		0000	Munata	GRM188R71H822KA01D
/	1	C6	6.8nF(B,C)	Ceramic Cap., 50V, X7R	0603	Murata	GRM188R71H682KA01D
8	1	R1	750kΩ	Film Res, 1%	0603	YAGEO	RC0603FR-07750KL
			187kΩ(A)				RC0603FR-07187KL
9	1	R2	68kΩ(B)	Film Res, 1%	0603	YAGEO	RC0603FR-0768KL
			53.6kΩ(C)				RC0603FR-0753K6L
10		DO	3kΩ(A)		0000	VACEO	RC0603FR-073KL
10	1	R3	10kΩ(B,C)	Film Res, 1%	0603	YAGEO	RC0603FR-0710KL
11	1	R4	30kΩ	Film Res, 1%	0603	YAGEO	RC0603FR-0730KL
12	1	R5	34.8kΩ	Film Res, 1%	0603	YAGEO	RC0603FR-0734K8L
13	0	R6, R7	NC				
14	1	L1*	1.5µH	Irms = 19A, RDC = $3.3m\Omega$	11.5x10mm	Sumida	104CDMCCDS-1R5MC-ND
15	0	S1	NC				
16	1	U1	MP3429	Boost Converter	QFN	MPS	MP2420CL
16	I	01	MP3429	Boost Converter	3x4mm	MP5	MP3429GL
17	1	VIN,VOUT,GND	Connector	6-Pin Connector	2.54mm	Wurth	

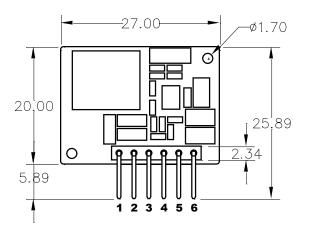
NOTE: A, B, C denote this value is specifically for mEZD41502A-A, mEZD41502A-B, mEZD41502A-C respectively.

* Or equivalent

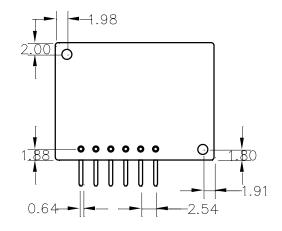


2.7V - 13V Input, 2A, Step-Up Power Supply

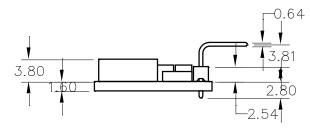
PRODUCT PACKAGE AND DIMENSIONS







BOTTOM VIEW



Pin	Designation	Function
1, 2	VIN	Input Voltage
3, 4	GND	Power Ground
5, 6	VOUT	Output Voltage

NOTE: Contact factory for different sizes of the boards (Quantity >2k).

For more information, Gerber files, and PCB layout, please contact <u>mEZsupport@monolithicpower.com</u>