

Chipsmall Limited consists of a professional team with an average of over 10 year of expertise in the distribution of electronic components. Based in Hongkong, we have already established firm and mutual-benefit business relationships with customers from, Europe, America and south Asia, supplying obsolete and hard-to-find components to meet their specific needs.

With the principle of "Quality Parts, Customers Priority, Honest Operation, and Considerate Service", our business mainly focus on the distribution of electronic components. Line cards we deal with include Microchip, ALPS, ROHM, Xilinx, Pulse, ON, Everlight and Freescale. Main products comprise IC, Modules, Potentiometer, IC Socket, Relay, Connector. Our parts cover such applications as commercial, industrial, and automotives areas.

We are looking forward to setting up business relationship with you and hope to provide you with the best service and solution. Let us make a better world for our industry!



Contact us

Tel: +86-755-8981 8866 Fax: +86-755-8427 6832

Email & Skype: info@chipsmall.com Web: www.chipsmall.com

Address: A1208, Overseas Decoration Building, #122 Zhenhua RD., Futian, Shenzhen, China











4.5V - 24V Input, 2A, DC/DC Power Supply

FEATURES

- 4.5V to 24V Wide Operating Input
- 2A Load Current
- Hiccup Short-Circuit Protection
- Over-/Under-Voltage Protection

ORDERING INFORMATION

- Over-Current Protection
- Over-Temperature Protection
- Open Design Files and BOM

AS OTHER PROPERTY.

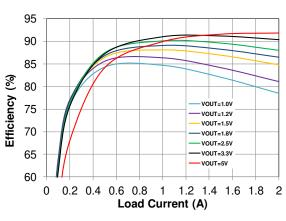
mEZ Product Options:

- 1. Ready-to-Use products
- 2. Do-lt-Yourself.
 Manufacture assistance
 is provided

V_{IN} 1 VIN VOUT 3 VOUT 3 VOUT 2 10μF

Typical Application Circuit

Efficiency vs. Load Current V_{IN}=12V, V_{OUT} = 1V - 5V



Input Voltage **Output Voltage Output Current Part Number** (V) A - F: 4.5 - 24 (V) (A) 1, 1.2, 1.5, 1.8, MEZD71202A-X 2 G: 6.5 - 24 2.5, 3.3, 5 **Output Voltage Options** B = 1.2VC = 1.5VA = 1.0VD = 1.8VE = 2.5VF = 3.3VG = 5.0V

mEZD712xx FAMILY PRODUCTS

Part Number	Input Voltage (V)	Output Voltage (V)	Output Current (A)
mEZD71201A-X	4.5 – 24	1, 1.2, 1.5, 1.8, 2.5, 3.3, 5	1
mEZD71202A-X	4.5 – 24	1, 1.2, 1.5, 1.8, 2.5, 3.3, 5	2
mEZD71203A-X	4.5 - 16	1, 1.2, 1.5, 1.8, 2.5, 3.3	3
mEZD71210A-A	4.5 – 17	1	10

_	_				
	_			TERIST	
		 	1-7-1		

Input Voltage Range	$V_{\text{IN_MIN}}$ higher than V_{OUT} by 1V	4.5 or 6.5 to 24V
Output Voltage Set Accuracy		±2.5% (Typ.)
Output Voltage Ripple	V_{IN} = 12V, V_{OUT} = 3.3V, Full Load	33.6mV
Line Regulation	$V_{\text{IN}} \text{from MIN}$ to MAX, $V_{\text{OUT}} \text{= } 3.3 \text{V}$	±1% (Typ.)
Load Regulation	I_{OUT} from MIN to MAX, V_{OUT} = 3.3 V	±1% (Typ.)
Switching Frequency	Typical Switching Frequency	400kHz
Short-Circuit Protection	Short Output to Ground	Hiccup Mode
Operating Temperature Range		-40 to 85°C
Over-Temperature Protection	ОТР	150°C
Rise Time	Vout from 0% to 90%	0.75ms (Typ.)
Calculated MTBF	MIL-HDBK-217F	4185x10 ³ hrs

NOTE: All electrical characteristics are tested under 25°C ambient temperature, V_{IN} =12V unless otherwise noted.



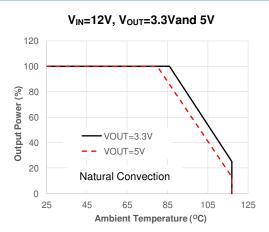


4.5V - 24V Input, 2A, DC/DC Power Supply

DO-IT-YOURSELF SCHEMATIC

C1 VIN L1 **BST** VOUT VIN SW LC2 R1 C3 C4 VOUT DIY71202-AX VCC ADD C5 AGND PGND GND Inside mEZD71202A-X

POWER DERATING

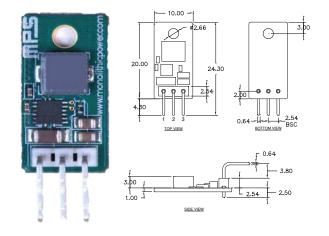


BILL OF MATERIALS

Item	Qty	RefDes	Value	Description	Package	Manufacturer	Manufacturer P/N
1	1	C1	0.22μF	Ceramic Cap., 16V, X5R	0402	muRata	GRM155R61C224KA12D
2	1	C2	4.7μF	Ceramic Cap., 50V, X7R	1206	muRata	GRM31CR71H475KA12L
3	2	C3, C4	22μF	Ceramic Cap., 10V, X7T/X5R	0805	muRata	GRM21BD71A226ME44L/ GRM21BR61A226ME51L
4	1	C5	1μF	Ceramic Cap., 10V, X5R	0402	muRata	GRM155R61A105KE01D
5	1	L1*	3.3μΗ	ldc 4.1A, DCR 27.3mΩ	5.5x5x3mm	Panasonics	ETQP3M3R3KVP
6	1	R1	499kΩ	Film Res., 1%	0402	Yageo	RC0402FR-07499KL
7	1	P1	3-pin	3-pin male connector, right angle	Bulk	MYIC	MPS010SRRA-3
8	1	U1		Synchronous Step-Down Converter	FCQFN3x3-16	MPS	DIY71202-AX**

^{*} Or equivalent. ** -X Output voltage options (A: 1.0V, B: 1.2V, C: 1.5V, D: 1.8V, E: 2.5V, F: 3.3V, G: 5.0V)

PRODUCT PACKAGE AND DIMENSIONS



Pin	Designation	Function
1	VIN	Input Voltage
2	GND	Power Ground
3	VOUT	Output Voltage

NOTE:

Contact factory for different sizes of the boards (Quantity>2k).

For more information, Gerber files, and PCB layout, please contact mezsupport@monolithicpower.com