

Chipsmall Limited consists of a professional team with an average of over 10 year of expertise in the distribution of electronic components. Based in Hongkong, we have already established firm and mutual-benefit business relationships with customers from, Europe, America and south Asia, supplying obsolete and hard-to-find components to meet their specific needs.

With the principle of "Quality Parts, Customers Priority, Honest Operation, and Considerate Service", our business mainly focus on the distribution of electronic components. Line cards we deal with include Microchip, ALPS, ROHM, Xilinx, Pulse, ON, Everlight and Freescale. Main products comprise IC, Modules, Potentiometer, IC Socket, Relay, Connector. Our parts cover such applications as commercial, industrial, and automotives areas.

We are looking forward to setting up business relationship with you and hope to provide you with the best service and solution. Let us make a better world for our industry!



Contact us

Tel: +86-755-8981 8866 Fax: +86-755-8427 6832

Email & Skype: info@chipsmall.com Web: www.chipsmall.com

Address: A1208, Overseas Decoration Building, #122 Zhenhua RD., Futian, Shenzhen, China









306 Constitution Drive Menlo Park, CA USA www.circuitprotection.com

Metal Hybrid PPTC Devices

Overtemperature Protection Device

Circuit Protection Devices

PRODUCT: MHP-TA15-9-90

DOCUMENT: SCD28377 REV LETTER: E

REV DATE: JULY 20, 2015

PAGE NO.: 1 OF 2

Specification Status: Released

Electrical Rating

Contact Rating	Maximum Breaking Current	Minimum Hold Voltage	Maximum Leakage Current	
DC9V/25A	DC5V/80A	3V	200mA	
(6000 cycles)	(100 cycles)	3 V		

Leads: Copper based alloy

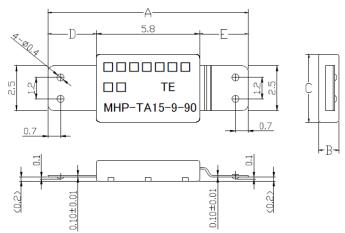
Case: LCP

Marking:

• □ □ □ □ □ □ - Lot Identification

•□□ TE – Control Number, Company logo

•MHP-TA15-9-90 - Part Name



Notes

Unspecified dimensions, tolerance should be +/-0.1mm Dimensions in brackets are for reference

TABLE I. DIMENSIONS:

	Α		В	ВС		D		E	
	MIN	MAX	TYP	MIN	MAX	MIN	MAX	MIN	MAX
mm:	10.9	11.4	1.15	3.75	3.85	2.6	2.8	2.6	2.8

TABLE II. PERFORMANCE RATINGS:

OPERATION TEMPERATURE		RESET TEMPERATURE		RESISTANCE		HOLD CURRENT		
°C		°C		mohms @ 25°C		Amp @ 25°C	Amp @ 60°C	
MIN	TYP	MAX	MIN	$\triangle T^1$	TYP	MAX	MIN	MIN
85	90	95	≥40	≥10	2.5	5	15	9

¹ △T is the minimum temperature differential between the actual operation temperature of the device and the reset temperature



306 Constitution Drive Menlo Park, CA USA www.circuitprotection.com

Metal Hybrid PPTC Devices

Overtemperature Protection Device

Circuit Protection Devices

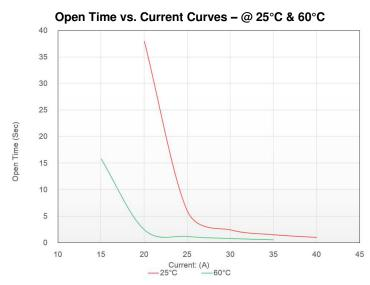
PRODUCT: MHP-TA15-9-90

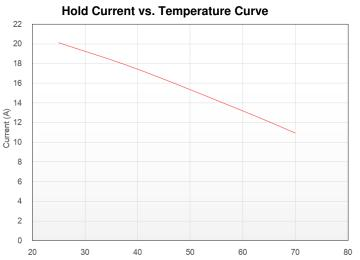
DOCUMENT: SCD28377 REV LETTER: E

REV DATE: JULY 20, 2015

PAGE NO.: 2 OF 2

ELECTRICAL PERFORMANCE (Typical):





Temperature (°C)

OPERATION TEMPERATURE RANGE

-30∼100°C

Agency Recognitions: UL Recognized File# E349829. CB Recognized File# US-23575-A1-UL

Reference Documents: PS300

Precedence: This specification takes precedence over documents referenced herein.

Effectivity: Reference documents shall be the issue in effect on the date of invitation for bid.

CAUTION

Please refer to the MHP-TA series device usage guidelines.

Using the products outside the recommended guidelines may result in device damage.

Operation beyond the rated voltage or current may result in rupture, electrical arcing or flame.

Materials Information

ROHS Compliant

ELV Compliant

Pb-Free

Halogen Free*

Directive 2002/95/EC Compliant Directive 2000/53/EC Compliant





Information furnished is believed to be accurate and reliable. However, users should independently evaluate the suitability of and test each product selected for their own applications. Tyco Electronics Corporation and its affiliates in the TE Connectivity Ltd. group of companies ("TE") reserves the right to change or update, without notice, any information contained in this publication; to change, without notice, the design, construction, processing, or specification of any product; and to discontinue or limit production or distribution of any product. This publication supersedes and replaces all information previously supplied. Without express written consent by an officer of TE, TE does not authorize the use of any of its products as components in nuclear facility applications, aerospace, or in critical life support devices or systems. TE expressly disclaims all implied warranties regarding the information contained herein, including, but not limited to, any implied warranties of merchantability or fitness for a particular purpose. TE's only obligations are those in the TE Standard Terms and Conditions of Sale and in no case will TE be liable for any incidental, indirect, or consequential damages arising from the sale, resale, use, or misuse of its products.

© 2015 Tyco Electronics Corporation, a TE Connectivity Ltd. company. All rights reserved.

^{*}Halogen Free refers to: Br≤900ppm, Cl≤900ppm, Br+Cl≤1500ppm.