imall

Chipsmall Limited consists of a professional team with an average of over 10 year of expertise in the distribution of electronic components. Based in Hongkong, we have already established firm and mutual-benefit business relationships with customers from, Europe, America and south Asia, supplying obsolete and hard-to-find components to meet their specific needs.

With the principle of "Quality Parts, Customers Priority, Honest Operation, and Considerate Service", our business mainly focus on the distribution of electronic components. Line cards we deal with include Microchip, ALPS, ROHM, Xilinx, Pulse, ON, Everlight and Freescale. Main products comprise IC, Modules, Potentiometer, IC Socket, Relay, Connector. Our parts cover such applications as commercial, industrial, and automotives areas.

We are looking forward to setting up business relationship with you and hope to provide you with the best service and solution. Let us make a better world for our industry!



Contact us

Tel: +86-755-8981 8866 Fax: +86-755-8427 6832 Email & Skype: info@chipsmall.com Web: www.chipsmall.com Address: A1208, Overseas Decoration Building, #122 Zhenhua RD., Futian, Shenzhen, China





MIC2981/2982

High-Voltage High-Current Source Driver Array

General

The MIC2981/82 is an 8-channel, high-voltage, high-current source driver array ideal for switching high-power loads from logic-level TTL, CMOS, or PMOS control signals.

These drivers can manage multiple loads of up to 50V and 500mA, limited only by package power dissipation.

Micrel's MIC2981/82 features inputs compatible with 5V TTL and 5V to 15V CMOS or PMOS logic outputs. Micrel's dual-marked device replaces either UDN2981 or UDN2982 devices.

The MIC2981/82 is available in the 18-pin plastic DIP and 18-lead wide SOP package. Both devices operate in the industrial temperature range.

Features

- Output voltage to 50V
- Output current to 500mA
- Transient-protected outputs
- Integral clamp diodes
- TTL, CMOS, or PMOS compatible inputs

Applications

- · Relay and solenoid switching
- · Stepping motor
- · LED and incandescent displays

Ordering Information

Reference	Part Number Manufacturing*	PbFree	Temperature Range	Package
MIC2981BN**	MIC2981/82BN	MIC2981/82YN	-40°C to +85°C	18-pin DIP
MIC2982BN**	MIC2981/82BN	MIC2981/82YN	–40°C to +85°C	18-pin DIP
MIC2981BWM**	MIC2981/82BWM	MIC2981/82YWM	–40°C to +85°C	18-pin wide SOP
MIC2982BWM**	MIC2981/82BWM	MIC2981/82YWM	–40°C to +85°C	18-pin wide SOP

* Order entry P/N.

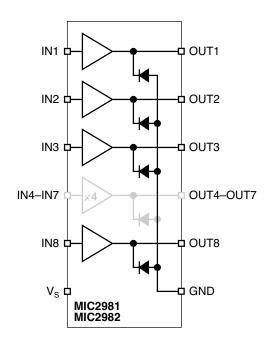
**Orders for MIC2981BN or MIC2982BN will be filled with dual-marked MIC2981/82BN.

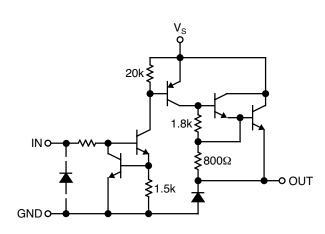
**Orders for MIC2981YN or MIC2982YN will be filled with dual-marked MIC2981/82YN.

**Orders for MIC2981BWM or MIC2982BWM will be filled with dual-marked MIC2981/82BWM.

**Orders for MIC2981YWM or MIC2982YWM will be filled with dual-marked MIC2981/82YWM.

Functional Diagrams

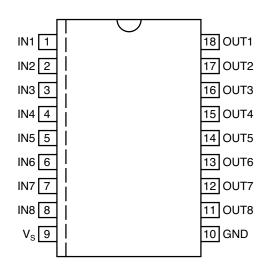




Typical MIC2891/2982 Source Driver

Micrel, Inc. • 2180 Fortune Drive • San Jose, CA 95131 • USA • tel + 1 (408) 944-0800 • fax + 1 (408) 474-1000 • http://www.micrel.com

Pin Configuration



18-Pin DIP (N) 18-Pin Wide SOP (WM)

Pin Description

Pin No.	Pin No.	Pin Name Pin Function
1–8	IN1–IN8	Input 1 through Input 8: Base drive to driver input transistor.
9	V _S	Supply Input
10	GND	Ground
11–18	OUT8–OUT1	Output 8 through Output 1: Emitter of Darlington driver output.

Absolute Maximum Ratings

Supply Voltage (V _S)	50V
Output Voltage (V _{CE})	50V
Continuous Output Current (I _C)	500mA
Input Voltage (V _{IN})	
MIC2981/82	30V
Ground Current (I _{GND})	3A
Junction Temperature (T _J)	+150°C
Storage Temperature (T _S)	. –65°C to +150°C

Operating Ratings

Supply Voltage (V _S)	5V to 50V
Ambient Temperature (T _A)	–40°C to +85°C
Package Thermal Resistance	
PDIP θ _{.IA}	56°C/W
SOP θ_{JA}	84°C/W

Electrical Characteristics^(Note 3)

$V_{S} = 50V, T_{A} = +25^{\circ}C, unless noted$	٧ _S	= 50V,	T_ =	= +25°C,	unless	noted
---	----------------	--------	------	----------	--------	-------

Symbol	Parameter Condition		Min	Тур	Max	Units
I _{CEX}	Output Leakage Current	$V_{IN} = 0.4V, T_A = +70^{\circ}C, \text{ Note 1}$			200	μΑ
V _{CE(sus)}	Output Sustaining Voltage	I _{OUT} = 45mA	35			V
V _{CE(sat)}	Collector-Emitter Saturation Voltage	$V_{IN} = 2.4V, I_{OUT} = 100mA$ $V_{IN} = 2.4V, I_{OUT} = 225mA$ $V_{IN} = 2.4V, I_{OUT} = 350mA$		1.7 1.8 1.9	2.0 2.1 2.2	V V V
I _{IN(on)}	Input Current	MIC2981 V _{IN} = 2.4V V _{IN} = 3.85		140 310	200 450	μΑ μΑ
		MIC2982 V _{IN} = 2.4V V _{IN} = 12V		140 1.25	200 1.93	μA mA
I _{OUT}	Output Source Current	V _{IN} = 2.4V, V _{CE} = 2.2V	350			mA
I _S	Supply Current	V _{IN} = 2.4, OUT1–8 = open, Note 1			10	mA
t _{ON}	Turn-On Delay	$0.5E_{IN}$ to $0.5E_{OUT}$, $R_{L} = 100\Omega$, $V_{S} = 35V$,		1.0	2.0	μs
t _{OFF}	Turn-Off Delay	$0.5E_{IN}$ to $0.5E_{OUT}$, $R_L = 100\Omega$, $V_S = 35V$, Note 2		5.0	10	μs
I _R	Clamp Diode Leakage Current	V _R = 50V, V _{IN} = 0.4V , Note 1			50	μΑ
V _F	Clamp Diode Forward Voltage	I _F = 350mA		1.5	2.0	V

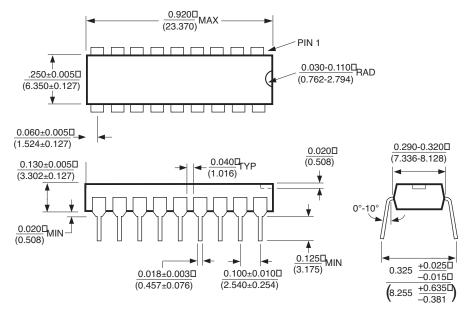
General Note: Devices are ESD protected; however, handling precautions are recommended.

Note 1: Applied to all 8 inputs simultaneously.

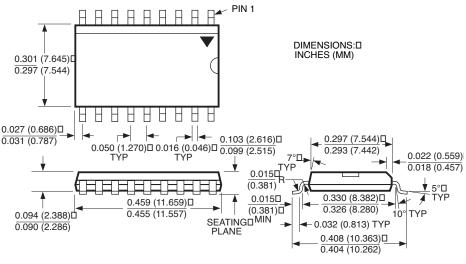
Note 2: Load conditions affect turnoff delay.

Note 3: Specification for packaged product only.

Package Information



18-Pin Plastic DIP (N)



18-Pin Wide SOP (WM)

MICREL INC. 2180 FORTUNE DRIVE SAN JOSE, CA 95131 USA

TEL + 1 (408) 944-0800 FAX + 1 (408) 474-1000 WEB http://www.micrel.com

This information furnished by Micrel in this data sheet is believed to be accurate and reliable. However no responsibility is assumed by Micrel for its use. Micrel reserves the right to change circuitry and specifications at any time without notification to the customer.

Micrel Products are not designed or authorized for use as components in life support appliances, devices or systems where malfunction of a product can reasonably be expected to result in personal injury. Life support devices or systems are devices or systems that (a) are intended for surgical implant into the body or (b) support or sustain life, and whose failure to perform can be reasonably expected to result in a significant injury to the user. A Purchaser's use or sale of Micrel Products for use in life support appliances, devices or systems is a Purchaser's own risk and Purchaser agrees to fully indemnify Micrel for any damages resulting from such use or sale.

© 1999 Micrel Incorporated