# imall

Chipsmall Limited consists of a professional team with an average of over 10 year of expertise in the distribution of electronic components. Based in Hongkong, we have already established firm and mutual-benefit business relationships with customers from, Europe, America and south Asia, supplying obsolete and hard-to-find components to meet their specific needs.

With the principle of "Quality Parts, Customers Priority, Honest Operation, and Considerate Service", our business mainly focus on the distribution of electronic components. Line cards we deal with include Microchip, ALPS, ROHM, Xilinx, Pulse, ON, Everlight and Freescale. Main products comprise IC, Modules, Potentiometer, IC Socket, Relay, Connector. Our parts cover such applications as commercial, industrial, and automotives areas.

We are looking forward to setting up business relationship with you and hope to provide you with the best service and solution. Let us make a better world for our industry!



# Contact us

Tel: +86-755-8981 8866 Fax: +86-755-8427 6832 Email & Skype: info@chipsmall.com Web: www.chipsmall.com Address: A1208, Overseas Decoration Building, #122 Zhenhua RD., Futian, Shenzhen, China





3-Pin Microprocessor Supervisor Circuit with Open-Drain Reset Output

#### **General Description**

The MIC803 is a single-voltage supervisor with open-drain reset output that provides accurate power supply monitoring and reset generation in microprocessor-based systems. The function of the device is to assert a reset signal if the power supply voltage drops below the reset threshold voltage, and retain this reset for the reset timeout period once the power supply increases above the reset threshold voltage.

The MIC803 consumes only  $4.5\mu$ A of supply current and offers three reset delay periods of 20ms, 140ms, and 1120ms (minimum). It features factory-programmed reset threshold levels from 2.63V to 4.63V to accommodate 3.0V, 3.3V, and 5.0V power supplies. It is available in the compact 3-pin SC-70 and SOT-23 packages.

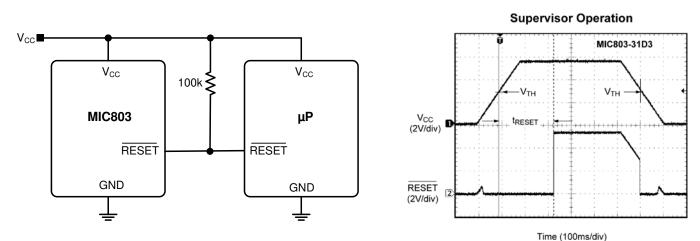
Datasheets and support documentation are available on Micrel's web site at: <u>www.micrel.com</u>.

#### Features

- 4.5µA supply current (typical) at 3.6V
- Open-drain /RESET output
- /RESET remains valid with  $V_{CC}$  as low as 1V
- 20ms, 140ms, or 1120ms (minimum) reset timeout options
- 2.63V to 4.63V preset voltage threshold options
- 2.5% voltage threshold accuracy over temperature
- 3-pin SC70-3 package (2.0mm × 2.1mm)
- 3-pin SOT-23 package (2.3mm × 2.9mm)
- -40°C to +125°C junction temperature range

#### **Applications**

- Critical microcomputer power monitoring
- Portable equipment
- Solid state drives
- Printers/computers
- Embedded controllers



#### Typical Application

Micrel Inc. • 2180 Fortune Drive • San Jose, CA 95131 • USA • tel +1 (408) 944-0800 • fax + 1 (408) 474-1000 • http://www.micrel.com

### Ordering Information<sup>(1)</sup>

Part Number Marking <sup>(2)</sup>		Nominal V <sub>TH</sub> (V)	Minimum t <sub>RESET</sub> <sup>(3)</sup> (ms)	Junction Temperature Range	Package	
MIC803-46D2VC3	<u>AS</u>	4.63	20	-40° to +125°C	SC70-3	
MIC803-44D2VC3	AP	4.38	20	-40° to +125°C	SC70-3	
MIC803-41D2VC3	<u>AK</u>	4.10	20	-40° to +125°C	SC70-3	
MIC803-40D2VC3	<u>A2</u>	4.00	20	-40° to +125°C	SC70-3	
MIC803-31D2VC3	AG	3.08	20	–40° to +125°C	SC70-3	
MIC803-30D2VC3	AV	3.00	20	-40° to +125°C	SC70-3	
MIC803-29D2VC3	AD	2.93	20	-40° to +125°C	SC70-3	
MIC803-26D2VC3	<u>AA</u>	2.63	20	–40° to +125°C	SC70-3	
MIC803-46D3VC3	<u>AT</u>	4.63	140	–40° to +125°C	SC70-3	
MIC803-44D3VC3	<u>AQ</u>	4.38	140	-40° to +125°C	SC70-3	
MIC803-41D3VC3	AM	4.10	140	-40° to +125°C	SC70-3	
MIC803-40D3VC3	<u>A5</u>	4.00	140	-40° to +125°C	SC70-3	
MIC803-31D3VC3	<u>A4</u>	3.08	140	–40° to +125°C	SC70-3	
MIC803-30D3VC3	<u>AX</u>	3.00	140	–40° to +125°C	SC70-3	
MIC803-29D3VC3	AE	2.93	140	-40° to +125°C	SC70-3	
MIC803-26D3VC3	<u>AB</u>	2.63	140	-40° to +125°C	SC70-3	
MIC803-46D4VC3	<u>AU</u>	4.63	1120	-40° to +125°C	SC70-3	
MIC803-44D4VC3	AR	4.38	1120	-40° to +125°C	SC70-3	
MIC803-41D4VC3	AN	4.10	1120	-40° to +125°C	SC70-3	
MIC803-40D4VC3	<u>A6</u>	4.00	1120	–40° to +125°C	SC70-3	
MIC803-31D4VC3	AJ	3.08	1120	-40° to +125°C	SC70-3	
MIC803-30D4VC3	AZ	3.00	1120	-40° to +125°C	SC70-3	
MIC803-29D4VC3	<u>A3</u>	2.93	1120	-40° to +125°C	SC70-3	
MIC803-26D4VC3	<u>AC</u>	2.63	1120	-40° to +125°C	SC70-3	
MIC803-46D2VM3	<u>AS</u>	4.63	20	-40° to +125°C	SOT23-3	
MIC803-44D2VM3	AP	4.38	20	-40° to +125°C	SOT23-3	
MIC803-41D2VM3	<u>AK</u>	4.10	20	-40° to +125°C	SOT23-3	
MIC803-40D2VM3	<u>A2</u>	4.00	20	-40° to +125°C	SOT23-3	
MIC803-31D2VM3	AG	3.08	20	-40° to +125°C	SOT23-3	
MIC803-30D2VM3	AV	3.00	20	-40° to +125°C	SOT23-3	
MIC803-29D2VM3	<u>AD</u>	2.93	20	-40° to +125°C	SOT23-3	
MIC803-26D2VM3	AA	2.63	20	-40° to +125°C	SOT23-3	
MIC803-46D3VM3	AT	4.63	140	-40° to +125°C	SOT23-3	

#### Note:

 All devices available in tape and reel only. (Order entry PN, add TR. Example: MIC803-26D4VM3 TR) Standard/full reel quantity is 3,000 pieces. Reel diameter is 7 inches. Hub diameter is 2 inches. Width is 8mm.

2. Underbar symbol (\_) may not be to scale.

3. -40° to +85°C temperature range.

## Ordering Information<sup>(1)</sup> (Continued)

Part Number	Marking <sup>(2)</sup>	Nominal V <sub>тн</sub> (V)	Minimum t <sub>RESET</sub> <sup>(3)</sup> (ms)	Junction Temperature Range	Package
MIC803-44D3VM3	<u>AQ</u>	4.38	140	–40° to +125°C	SOT23-3
MIC803-41D3VM3	<u>AM</u>	4.10	140	–40° to +125°C	SOT23-3
MIC803-40D3VM3	<u>A5</u>	4.00	140	–40° to +125°C	SOT23-3
MIC803-31D3VM3	<u>A4</u>	3.08	140	-40° to +125°C	SOT23-3
MIC803-30D3VM3	AX	3.00	140	-40° to +125°C	SOT23-3
MIC803-29D3VM3	<u>AE</u>	2.93	140	–40° to +125°C	SOT23-3
MIC803-26D3VM3	<u>AB</u>	2.63	140	–40° to +125°C	SOT23-3
MIC803-46D4VM3	AU	4.63	1120	-40° to +125°C	SOT23-3
MIC803-44D4VM3	AR	4.38	1120	-40° to +125°C	SOT23-3
MIC803-41D4VM3	AN	4.10	1120	-40° to +125°C	SOT23-3
MIC803-40D4VM3	<u>A6</u>	4.00	1120	-40° to +125°C	SOT23-3
MIC803-31D4VM3	AJ	3.08	1120	-40° to +125°C	SOT23-3
MIC803-30D4VM3	AZ	3.00	1120	-40° to +125°C	SOT23-3
MIC803-29D4VM3	<u>A3</u>	2.93	1120	-40° to +125°C	SOT23-3
MIC803-26D4VM3	AC	2.63	1120	-40° to +125°C	SOT23-3

### Part Numbering Convention

#### MIC803-46D2VC3 TR

[				
			PACKAGE DESIGNATOR	TAPE AND REEL DESIGNATOR
46 = 4.63V 44 = 4.38V 41 = 4.10V 40 = 4.00V 31 = 3.08V 30 = 3.00V 29 = 2.93V 26 = 2.63V	D2 = 20ms D3 = 140ms D4 = 1120ms	RANGE: –40°C TO +125°C	C3 = SC70-3 M3 = SOT23-3	TR = 3,000 PIECES/REEL

### **Pin Configuration**



### **Pin Description**

Pin Number	Pin Name	Pin Function
1	GND	Ground Pin.
2	/RESET	/RESET goes low if V <sub>CC</sub> falls below the reset threshold (V <sub>TH</sub> ), and remains asserted for one timeout period after V <sub>CC</sub> exceeds V <sub>TH</sub> .
3	V <sub>CC</sub>	Power Supply Input and Monitored Voltage.

### Absolute Maximum Ratings<sup>(4)</sup>

Supply Voltage (V <sub>CC</sub> )	–0.3V to 6.0V
Reset Output (/RESET)	–0.3V to 6.0V
Input Current (V <sub>CC</sub> )	20mA
Output Current (/RESET)	20mA
Rate of Rise (V <sub>CC</sub> )	100V/μs
Junction Temperature (T <sub>J</sub> )	+150°C
Lead Temperature (soldering, 10s)	
Storage Temperature (T <sub>S</sub> )	
ESD Rating <sup>(6)</sup>	3kV

### **Operating Ratings**<sup>(5)</sup>

1.0V to 5.5V
0.0V to 5.5V
40°C to +125°C
260°C/W
203°C/W

### Electrical Characteristics<sup>(7)</sup>

For typical values,  $V_{CC} = 5.0V$  for MIC803-46/44/41/40,  $V_{CC} = 3.3V$  for MIC803-31/30/29,  $V_{CC} = 3.0V$  for MIC803-26;  $T_J = 25^{\circ}C$ , **Bold** values indicate  $-40^{\circ}C \le T_J \le +125^{\circ}C$ ; unless noted.

Parameter	Conditions		Min.	Тур.	Max.	Units
Power Supply Input						•
	$T_J = -40^{\circ}C \text{ to } +85^{\circ}C$		1.0		5.5	
Operating Voltage Range (V <sub>CC</sub> )	$T_{\rm J} = -40^{\circ} \text{C} \text{ to } +125^{\circ} \text{C}$		1.2		5.5	V
		$V_{CC} = 5.5V$ , No Load		5.5	15	
Cumply Current (L_)	$T_J = -40^{\circ}C \text{ to } +85^{\circ}C$	$V_{CC} = 3.6V$ , No Load		4.5	10	μA
Supply Current (I <sub>CC</sub> )	T <sub>J</sub> = +85°C to +125°C	V <sub>CC</sub> = 5.5V, No Load			18	
		V <sub>CC</sub> = 3.6V, No Load			13	
Voltage Threshold						
	MIC803-46	$T_J = -40^{\circ}C \text{ to } +85^{\circ}C$	4.50	4.63	4.75	- - - - - -
		$T_J = -40^{\circ}C \text{ to } +125^{\circ}C$	4.44		4.82	
	MIC803-44	$T_J = -40^{\circ}C \text{ to } +85^{\circ}C$	4.25	4.38	4.50	
		$T_J = -40^{\circ}C \text{ to } +125^{\circ}C$	4.20		4.56	
Depart Threshold $(V_{i})$	MIC803-41	$T_J = -40^{\circ}C \text{ to } +85^{\circ}C$	4.00	4.10	4.20	
Reset Threshold $(V_{TH})$		$T_{\rm J} = -40^{\circ}{\rm C} \text{ to } +125^{\circ}{\rm C}$	3.97		4.24	
	MIC803-40	$T_J = -40^{\circ}C \text{ to } +85^{\circ}C$	3.89	4.00	4.10	
		$T_J = -40^{\circ}C \text{ to } +125^{\circ}C$	3.80		4.20	
		$T_J = -40^{\circ}C \text{ to } +85^{\circ}C$	3.00	3.08	3.15	
	MIC803-31	$T_J = -40^{\circ}C \text{ to } +125^{\circ}C$	2.95		3.21	

#### Notes:

4. Exceeding the absolute maximum ratings may damage the device.

5. The device is not guaranteed to function outside its operating ratings.

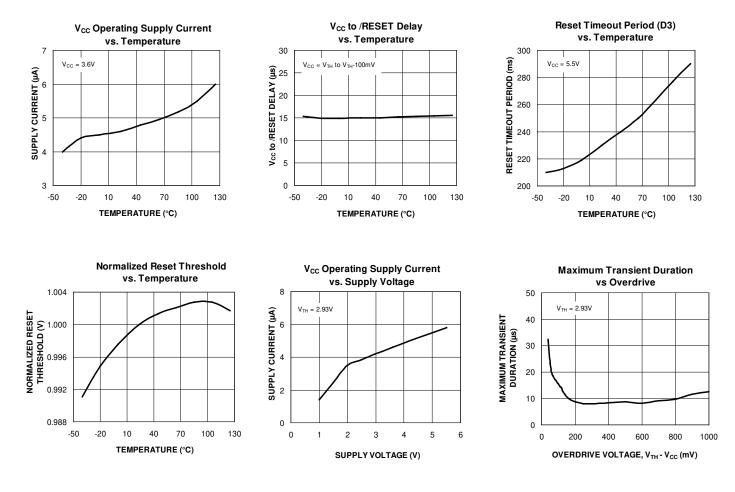
6. Devices are ESD sensitive. Handling precautions are recommended. Human body model,  $1.5k\Omega$  in series with 100pF.

7. Specification for packaged product only.

### Electrical Characteristics<sup>(7)</sup> (Continued)

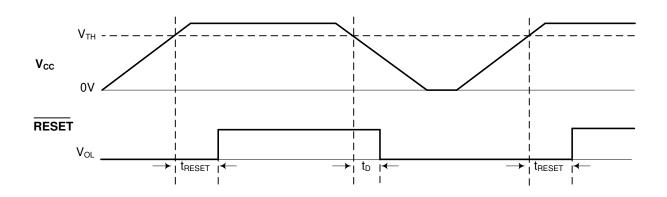
For typical values,  $V_{CC} = 5.0V$  for MIC803-46/44/41/40,  $V_{CC} = 3.3V$  for MIC803-31/30/29,  $V_{CC} = 3.0V$  for MIC803-26;  $T_J = 25^{\circ}C$ , **Bold** values indicate  $-40^{\circ}C \le T_J \le +125^{\circ}C$ ; unless noted.

Parameter	Conditions		Min.	Тур.	Max.	Units
Voltage Threshold (Continued	)					
	MIC803-30	$T_J = -40^{\circ}C \text{ to } +85^{\circ}C$	2.93	3.00	3.08	-
		$T_{\rm J} = -40^{\circ}C \text{ to } +125^{\circ}C$	2.90		3.11	
Pagat Thrashold (V)	MIC803-29	$T_J = -40^{\circ}C \text{ to } +85^{\circ}C$	2.82	2.93	3.00	V
Reset Threshold ( $V_{TH}$ )	WIIC603-29	$T_{\rm J} = -40^{\circ} {\rm C} \text{ to } +125^{\circ} {\rm C}$	2.81		3.05	
		$T_J = -40^{\circ}C \text{ to } +85^{\circ}C$	2.55	2.63	2.70	
	MIC803-26	$T_{J} = -40^{\circ}C \text{ to } +125^{\circ}C$	2.50		2.76	
Reset Time						
$V_{\text{CC}}$ to /RESET Delay (t_D)	$V_{CC} = V_{TH}$ to $(V_{TH} - 100mV)$			15		μs
	D2	$T_J = -40^{\circ}C \text{ to } +85^{\circ}C$	20	35	44	ms
		$T_{J} = -40^{\circ}C \text{ to } +125^{\circ}C$	16		48	
Depart Times ut Devied (t )	D3	$T_J = -40^{\circ}C \text{ to } +85^{\circ}C$	140	230	360	
Reset Timeout Period (t <sub>RESET</sub> )		$T_{J} = -40^{\circ}C \text{ to } +125^{\circ}C$	112		420	
	DA	$T_J = -40^{\circ}C \text{ to } +85^{\circ}C$	1120	1800	2400	
	D4	$T_{J} = -40^{\circ}C \text{ to } +125^{\circ}C$	900		3200	
Reset Output						
	$V_{CC} \geq 4.0V, \; I_{SINK} =$	0V, I <sub>SINK</sub> = 3.2mA			0.4	V
/RESET Output Voltage (V <sub>OL</sub> )	$V_{CC} > 2.5V, I_{SINK} = 1.2mA$				0.3	V
	$V_{CC} \ge 1.0V, I_{SINK} = 50 \mu A$				0.3	V
/RESET Output Leakage	V <sub>CC</sub> > V <sub>TH</sub> , /RESE	V <sub>CC</sub> > V <sub>TH</sub> , /RESET Deasserted			1	μA

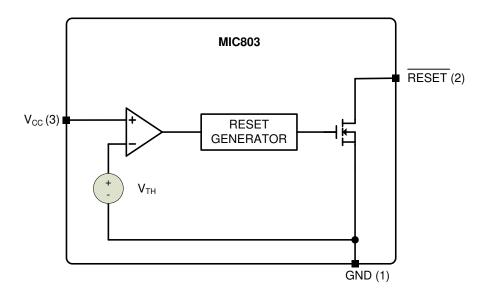


### Timing Diagram

Micrel, Inc.



### **Functional Diagram**



#### Application Information

#### **Microprocessor Reset**

The /RESET pin is asserted whenever  $V_{CC}$  falls below the reset threshold voltage,  $V_{TH}$ . The /RESET pin remains asserted for the duration of the reset timeout period  $(t_{\text{RESET}})$  after V<sub>CC</sub> has risen above the reset threshold voltage. The reset function ensures the microprocessor is properly reset and powers up in a known condition after a power failure. /RESET will remain valid with V<sub>CC</sub> as low as 1.0V.

The /RESET output is a simple open-drain N-channel MOSFET structure. A pull-up resistor must be used to pull this output up to some voltage. For most applications, this voltage will be the same power supply that supplies V<sub>CC</sub> to the MIC803. As shown in Figure 1, it is possible, however, to tie this resistor to some other voltage. This will allow the MIC803 to monitor one voltage while levelshifting the /RESET output to some other voltage. The pull-up voltage must be limited to 5.5V. The resistor must be small enough to supply current to the inputs and leakage paths that are driven by the /RESET output.

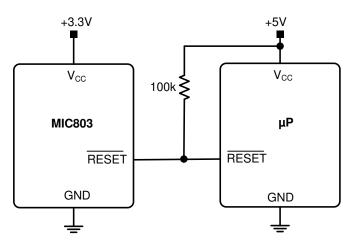
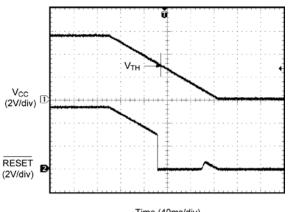


Figure 1. MIC803 Used in a Multiple Supply System

#### /RESET Valid at Low Voltage

As V<sub>CC</sub> drops to 0V, the MIC803 will no longer be able to pull the /RESET output low, and the pull-up resistor will pull the output high. The value of the pull-up resistor and the voltage it is connected to will affect the point at which this happens.



Time (40ms/div)

Figure 2. /RESET at Falling V<sub>CC</sub>

#### Wire ORing the /RESET Output

Since the /RESET output is open-drain, several reset sources can be wire-ORed, in parallel, to allow resets from multiple sources.

#### V<sub>cc</sub> Transients

The MIC803 is relatively immune to negative-going V<sub>CC</sub> glitches below the reset threshold (see Typical Characteristics. graph titled "Maximum Transient Duration vs. Overdrive"). As shown in Figure 3, the overdrive voltage is the difference between the threshold voltage and the minimum point of the V<sub>CC</sub> glitch. Typically, an overdrive of 100mV, with duration of 15µs or less will not cause a reset. If additional transient immunity is needed, a 0.1µF bypass capacitor can be placed as close as possible to the MIC803 on the VCC pin.

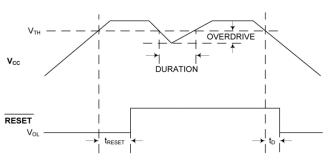
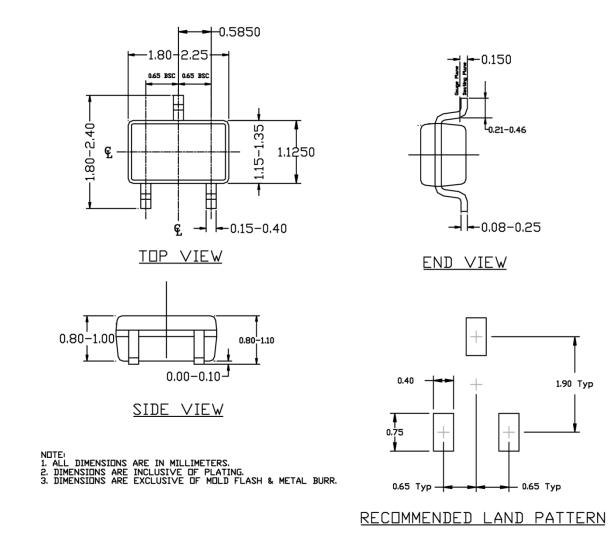


Figure 3. V<sub>CC</sub> Threshold

### Package Information and Recommended Landing Pattern<sup>(8)</sup>

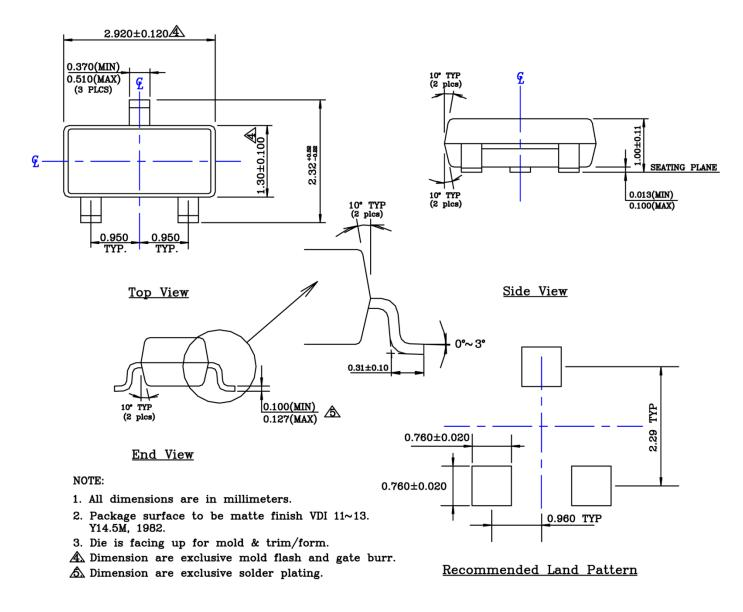


3-Pin SC70 (MM)

Note:

8. Package information is correct as of the publication date. For updates and most current information, go to www.micrel.com.

### Package Information and Recommended Landing Pattern<sup>(8)</sup>



3-Pin SOT-23 (MM)

#### MICREL, INC. 2180 FORTUNE DRIVE SAN JOSE, CA 95131 USA TEL +1 (408) 944-0800 FAX +1 (408) 474-1000 WEB <u>http://www.micrel.com</u>

Micrel, Inc. is a leading global manufacturer of IC solutions for the worldwide high performance linear and power, LAN, and timing & communications markets. The Company's products include advanced mixed-signal, analog & power semiconductors; high-performance communication, clock management, MEMs-based clock oscillators & crystal-less clock generators, Ethernet switches, and physical layer transceiver ICs. Company customers include leading manufacturers of enterprise, consumer, industrial, mobile, telecommunications, automotive, and computer products. Corporation headquarters and state-of-the-art wafer fabrication facilities are located in San Jose, CA, with regional sales and support offices and advanced technology design centers situated throughout the Americas, Europe, and Asia. Additionally, the Company maintains an extensive network of distributors and reps worldwide.

Micrel makes no representations or warranties with respect to the accuracy or completeness of the information furnished in this datasheet. This information is not intended as a warranty and Micrel does not assume responsibility for its use. Micrel reserves the right to change circuitry, specifications and descriptions at any time without notice. No license, whether express, implied, arising by estoppel or otherwise, to any intellectual property rights is granted by this document. Except as provided in Micrel's terms and conditions of sale for such products, Micrel assumes no liability whatsoever, and Micrel disclaims any express or implied warranty relating to the sale and/or use of Micrel products including liability or warranties relating to fitness for a particular purpose, merchantability, or infringement of any patent, copyright, or other intellectual property right.

Micrel Products are not designed or authorized for use as components in life support appliances, devices or systems where malfunction of a product can reasonably be expected to result in personal injury. Life support devices or systems are devices or systems that (a) are intended for surgical implant into the body or (b) support or sustain life, and whose failure to perform can be reasonably expected to result in a significant injury to the user. A Purchaser's use or sale of Micrel Products for use in life support appliances, devices or systems is a Purchaser's own risk and Purchaser agrees to fully indemnify Micrel for any damages resulting from such use or sale.

© 2010 Micrel, Incorporated.