imall

Chipsmall Limited consists of a professional team with an average of over 10 year of expertise in the distribution of electronic components. Based in Hongkong, we have already established firm and mutual-benefit business relationships with customers from, Europe, America and south Asia, supplying obsolete and hard-to-find components to meet their specific needs.

With the principle of "Quality Parts, Customers Priority, Honest Operation, and Considerate Service", our business mainly focus on the distribution of electronic components. Line cards we deal with include Microchip, ALPS, ROHM, Xilinx, Pulse, ON, Everlight and Freescale. Main products comprise IC, Modules, Potentiometer, IC Socket, Relay, Connector. Our parts cover such applications as commercial, industrial, and automotives areas.

We are looking forward to setting up business relationship with you and hope to provide you with the best service and solution. Let us make a better world for our industry!



Contact us

Tel: +86-755-8981 8866 Fax: +86-755-8427 6832 Email & Skype: info@chipsmall.com Web: www.chipsmall.com Address: A1208, Overseas Decoration Building, #122 Zhenhua RD., Futian, Shenzhen, China



Sidac High Voltage

Bidirectional Triggers

Bidirectional devices designed for direct interface with the ac power line. Upon reaching the breakover voltage in each direction, the device switches from a blocking state to a low voltage on–state. Conduction will continue like a Triac until the main terminal current drops below the holding current. The plastic axial lead package provides high pulse current capability at low cost. Glass passivation insures reliable operation.

Features

- High Pressure Sodium Vapor Lighting
- Strobes and Flashers
- Ignitors
- High Voltage Regulators
- Pulse Generators
- Used to Trigger Gates of SCR's and Triacs
- **%** Indicates UL Registered File #E210057
- These are Pb-Free Devices*

MAXIMUM RATINGS (T_J = 25° C unless otherwise noted)

Rating	Symbol	Value	Unit
Peak Repetitive Off–State Voltage (Sine Wave, 50 to 60 Hz, T_J = – 40 to 125°C) MKP1V120, MKP1V130, MKP1V160 MKP1V240		±90 ±180	V
On-State Current RMS (T _L = 80°C, Lead Length = 3/8", All Conduction Angles)	I _{T(RMS)}	±0.9	A
Peak Non-repetitive Surge Current (60 Hz One Cycle Sine Wave, T _J = 125°C)	I _{TSM}	±4.0	A
Operating Junction Temperature Range	TJ	-40 to +125	°C
Storage Temperature Range	T _{stg}	-40 to +150	°C

THERMAL CHARACTERISTICS

Characteristic	Symbol	Max	Unit
Thermal Resistance, Junction-to-Lead Lead Length = 3/8"	$R_{\theta JL}$	40	°C/W
Lead Solder Temperature (Lead Length \geq 1/16" from Case, 10 s Max)	ΤL	260	°C

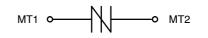
Stresses exceeding Maximum Ratings may damage the device. Maximum Ratings are stress ratings only. Functional operation above the Recommended Operating Conditions is not implied. Extended exposure to stresses above the Recommended Operating Conditions may affect device reliability.



ON Semiconductor®

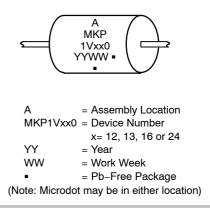
http://onsemi.com

SIDACS(9\) 0.9 AMPERES RMS 120 - 240 VOLTS





MARKING DIAGRAM



ORDERING INFORMATION

See detailed ordering and shipping information on page 2 of this data sheet.

*For additional information on our Pb-Free strategy and soldering details, please download the ON Semiconductor Soldering and Mounting Techniques Reference Manual, SOLDERRM/D.

Characteristic	Symbol	Min	Тур	Max	Unit
DFF CHARACTERISTICS		•			
Repetitive Peak Off–State Current $T_J = 25^{\circ}C$ (50 to 60 Hz Sine Wave) $V_{DRM} = 90 V$, MKP1V120, MKP1V130 and MKP1V160 $V_{DRM} = 180 V$, MKP1V240	I _{DRM}	-	_	5.0	μΑ
ON CHARACTERISTICS					-
	V _{BO}	110 120 150 220		130 140 170 250	V
Peak On–State Voltage (I_{TM} = 1 A Peak, Pulse Width \leq 300 µs, Duty Cycle \leq 2%)	V _{TM}	-	1.3	1.5	V
Dynamic Holding Current (Sine Wave, 50 to 60 Hz, R _L = 100 Ohm)	I _H	-	_	100	mA
Switching Resistance (Sine Wave, 50 to 60 Hz)	R _S	0.1	_	_	kΩ
DYNAMIC CHARACTERISTICS					-
Critical Rate-of-Rise of On-State Current, Critical Damped Waveform Circuit (I _{PK} = 130 Amps, Pulse Width = 10 μsec)	di/dt	-	120	-	A/μs

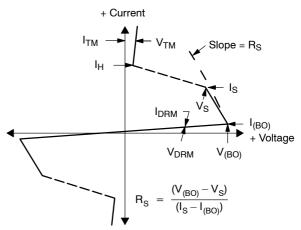
ORDERING INFORMATION

Device	Package*	Shipping [†]
MKP1V120RLG	DO-41, Axial Lead	5000 / Tape & Reel
MKP1V130RLG		5000 / Tape & Reel
MKP1V160G		1000 Units / Bulk
MKP1V160RLG		5000 / Tape & Reel
MKP1V240G		1000 Units / Bulk
MKP1V240RLG		5000 / Tape & Reel

*This package is inherently Pb-Free. †For information on tape and reel specifications, including part orientation and tape sizes, please refer to our Tape and Reel Packaging Specifications Brochure, BRD8011/D.

Voltage Current Characteristic of SIDAC (Bidirectional Device)

Symbol	Parameter
I _{DRM}	Off State Leakage Current
V _{DRM}	Off State Repetitive Blocking Voltage
V _{BO}	Breakover Voltage
I _{BO}	Breakover Current
Ι _Η	Holding Current
V _{TM}	On State Voltage
I _{TM}	Peak on State Current



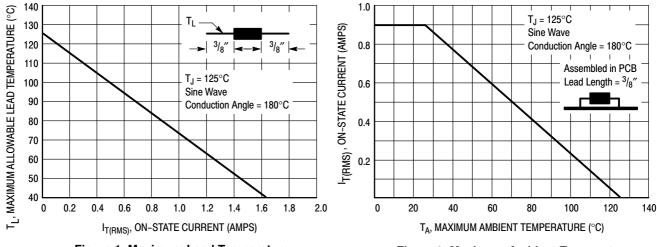

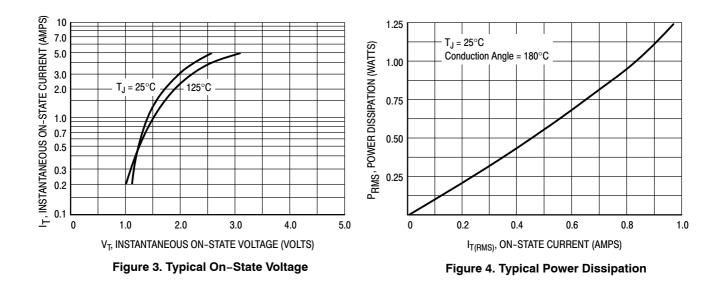


Figure 1. Maximum Lead Temperature





THERMAL CHARACTERISTICS

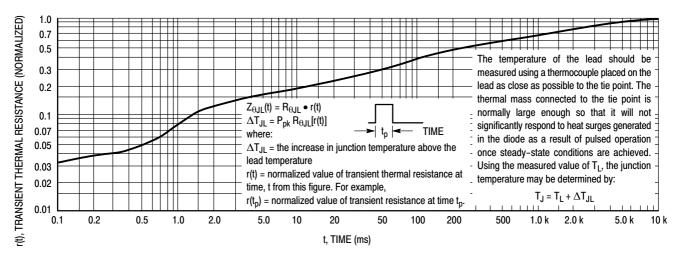
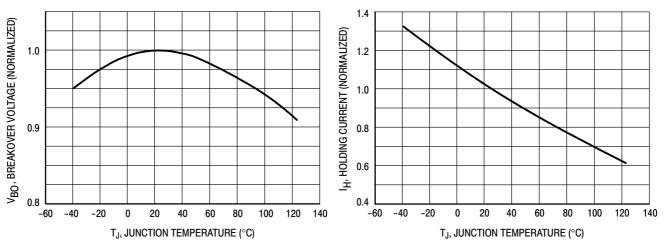


Figure 5. Thermal Response







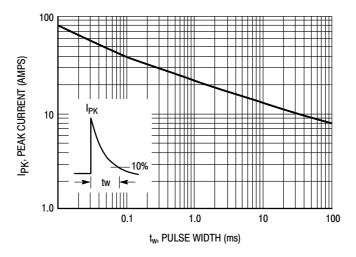
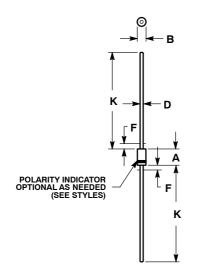


Figure 8. Pulse Rating Curve

PACKAGE DIMENSIONS

AXIAL LEAD CASE 59–10 ISSUE U



NOTES: 1. DIMENSIONING AND TOLERANCING PER ANSI

- Y14.5M, 1982. 2. CONTROLLING DIMENSION: INCH.
- 3. ALL RULES AND NOTES ASSOCIATED WITH JEDEC DO-41 OUTLINE SHALL APPLY
- 4. POLARITY DENOTED BY CATHODE BAND.
- 5. LEAD DIAMETER NOT CONTROLLED WITHIN F DIMENSION.

	INCHES		MILLIMETERS	
DIM	MIN	MAX	MIN	MAX
Α	0.161	0.205	4.10	5.20
в	0.079	0.106	2.00	2.70
D	0.028	0.034	0.71	0.86
F		0.050		1.27
ĸ	1.000		25.40	

STYLE 2: NO POLARITY

ON Semiconductor and a reregistered trademarks of Semiconductor Components Industries, LLC (SCILLC). SCILLC owns the rights to a number of patents, trademarks, copyrights, trade secrets, and other intellectual property. A listing of SCILLC's product/patent coverage may be accessed at www.onsemi.com/site/pdf/Patent–Marking.pdf. SCILLC reserves the right to make changes without further notice to any products herein. SCILLC makes no warranty, representation or guarantee regarding the suitability of its products herein. SCILLC makes no warranty, representation or guarantee regarding the suitability of its products herein. SCILLC makes no warranty, representation or guarantee regarding the suitability of its products herein. SCILLC makes no warranty, representation or guarantee regarding the suitability of its products herein. SCILLC makes no warranty, representation or guarantee regarding the suitability of its products herein. SCILLC makes no warranty, representation or guarantee regarding the suitability of its products herein. SCILLC dates here and/or specifications can and do vary in different applications and actual performance may vary over time. All operating parameters which may be provided in SCILLC date sheets and/or specifications can and do vary in different applications intended for surgical implant into the body, or other applications intended to support or sustain life, or for any other application in stinted to support or sustain life, or for any other application, Buyer shall indemnify and hold SCILLC and its officers, employees, subsidiaries, affiliates, and distributors harmless against all claims, costs, damages, and expenses, and reasonable attorney fees arising out of, directly or indirectly, any claim of personal injury or death masociated with such unintended or unauthorized use, even if such claim alleges that SCILLC was negligent regarding the design or manufacture of the part. SCILLC mays can be even if such claim alleges that SCILLC was negligent regarding the design or manufacture of th

PUBLICATION ORDERING INFORMATION

LITERATURE FULFILLMENT:

Literature Distribution Center for ON Semiconductor P.O. Box 5163, Denver, Colorado 80217 USA Phone: 303–675–2175 or 800–344–3860 Toll Free USA/Canada Fax: 303–675–2176 or 800–344–3867 Toll Free USA/Canada Email: orderlit@onsemi.com N. American Technical Support: 800–282–9855 Toll Free USA/Canada Europe, Middle East and Africa Technical Support:

Phone: 421 33 790 2910 Japan Customer Focus Center Phone: 81-3-5817-1050 ON Semiconductor Website: www.onsemi.com

Order Literature: http://www.onsemi.com/orderlit

For additional information, please contact your local Sales Representative