

Chipsmall Limited consists of a professional team with an average of over 10 year of expertise in the distribution of electronic components. Based in Hongkong, we have already established firm and mutual-benefit business relationships with customers from, Europe, America and south Asia, supplying obsolete and hard-to-find components to meet their specific needs.

With the principle of "Quality Parts, Customers Priority, Honest Operation, and Considerate Service", our business mainly focus on the distribution of electronic components. Line cards we deal with include Microchip, ALPS, ROHM, Xilinx, Pulse, ON, Everlight and Freescale. Main products comprise IC, Modules, Potentiometer, IC Socket, Relay, Connector. Our parts cover such applications as commercial, industrial, and automotives areas.

We are looking forward to setting up business relationship with you and hope to provide you with the best service and solution. Let us make a better world for our industry!



# Contact us

Tel: +86-755-8981 8866 Fax: +86-755-8427 6832

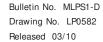
Email & Skype: info@chipsmall.com Web: www.chipsmall.com

Address: A1208, Overseas Decoration Building, #122 Zhenhua RD., Futian, Shenzhen, China











# MODEL MLPS1 and MLPS2 - MICRO-LINE POWER SUPPLIES

PROVIDES POWER FOR THE MICRO-LINE SERIES

MLPS1: 12 VDC OUTPUT @ 400 mA

MLPS2: 24 VDC OUTPUT @ 200 mA

• EASILY ATTACHED TO BACK OF DT8, CUB4 AND CUB5



**UL Recognized Component,** File # E179259





## **DESCRIPTION**

The Model MLPS power supplies are designed to attach to the rear of the Micro-Line Series. The MLPS1 provides a 12 VDC output, while the MLPS2 provides a 24 VDC output. Both supplies can be powered from an 85-250 VAC source.

Caution: The maximum output current of the MLPS1 is 400 mA and the MLPS2 is 200 mA. Check the specifications of the specific counter(s)/indicators(s) and sensors(s) being used to ensure that total current requirements do not exceed the respective values of the power supplies.

#### SAFETY SUMMARY

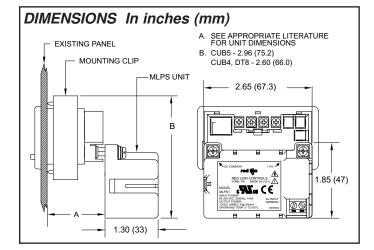
All safety related regulations, local codes and instructions that appear in the manual or on equipment must be observed to ensure personal safety and to prevent damage to either the instrument or equipment connected to it. If equipment is used in a manner not specified by the manufacturer, the protection provided by the equipment may be impaired.



CAUTION: Risk of Danger. Read complete instructions prior to installation and operation of the unit.



CAUTION: Risk of electric shock



# ORDERING INFORMATION

MODEL NO.	DESCRIPTION	PART NUMBER
MLPS1	+12 VDC Micro Line/Sensor Power Supply	MLPS1000
MLPS2	+24 VDC Micro Line/Sensor Power Supply	MLPS2000

#### **SPECIFICATIONS**

- 1. **POWER REQUIREMENTS:** 85-250 VAC, 50/60 Hz, 14 VA.
- 2. POWER OUTPUT:

MLPS1: +16 VDC max @ 4 mA; 11.5 VDC min @ 400 mA MLPS2: +26 VDC max @ 0 mA; 22 VDC min @ 200 mA

**ENVIRONMENTAL CONDITIONS:** 

Operating Temperature: 0 to 60°C Storage Temperature: -30 to 75°C

Operating and Storage Humidity: 85% max. (non-condensing) from 0°C

to 50°C.

Altitude: Up to 2000 meters

4. CERTIFICATIONS AND COMPLIANCES:

**SAFETY** 

UL Recognized Component, File # E179259, UL61010-1, CAN/CSA-

C22.2 No. 61010-1

Recognized to U.S. and Canadian requirements under the Component Recognition Program of Underwriters Laboratories, Inc.

Output meets Class 2 power requirements per UL 1310.

IECEE CB Scheme Test Report # E179259-V2-S1

Issued by Underwriters Laboratories, Inc.

IEC 61010-1, EN 61010-1: Safety requirements for electrical equipment for measurement, control, and laboratory use, Part 1.

#### ELECTROMAGNETIC COMPATIBILITY

Emissions and Immunity to EN 61326: Electrical Equipment for Measurement, Control and Laboratory use.

Immunity to Industrial Location

immunity to industrial Loca	ations:	
Electrostatic discharge	EN 61000-4-2	Criterion A
		4 kV contact discharge
		8 kV air discharge
Electromagnetic RF fields	EN 61000-4-3	Criterion A
_		10 V/m
Fast transients (burst)	EN 61000-4-4	Criterion A
		2 kV power
		1 kV signal
Surge	EN 61000-4-5	Criterion B
		1 kV L-L.
		2 kV L&N-E power
		1 kV signal
RF conducted interference	EN 61000-4-6	Criterion A
		3 V/rms
Voltage dip/interruptions	EN 61000-4-11	Criterion A
		0.5 cycle
Emissions:		,
	EN 55011	Class B

- 1. Criterion A: Normal operation within specified limits.
- 2. Criterion B: Temporary loss of performance from which the unit selfrecovers
- 5. CONSTRUCTION: High impact black plastic. Mounting hardware included. Installation Category II, Pollution Degree 2.
- CONNECTION: Two position terminal block which accepts one 14 AWG wire (torque terminal screws to 5 inch-lbs. [0.56 N-m]).
- 7. **WEIGHT:** 2 oz (47 g)

### INSTALLATION ENVIRONMENT

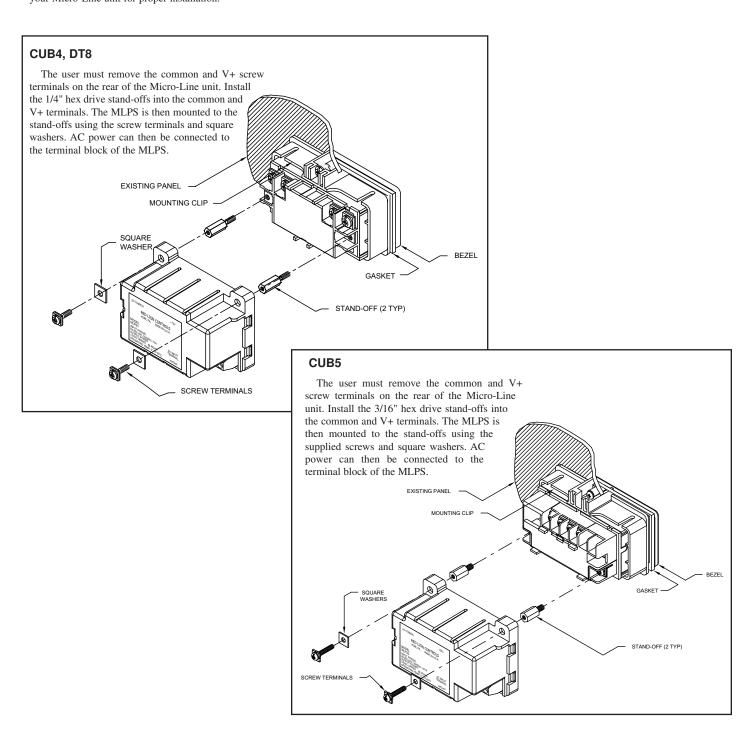
The unit should be installed in a location that does not exceed the maximum operating temperature and provides good air circulation. Placing the unit near devices that generate excessive heat should be avoided.

#### Installation Procedure

The MLPS is shipped with all the necessary hardware to mount to the rear of an installed Micro-Line unit. Refer to the instructions that correspond to your Micro-Line unit for proper installation.

#### **TROUBLESHOOTING**

For further technical assistance, contact technical support at the appropriate company numbers listed.



Red Lion Controls Headquarters 20 Willow Springs Circle York PA 17406 Tel +1 (717) 767-6511 Fax +1 (717) 764-0839

 Red Lion Controls
India
54, Vishvas Tenement
GST Road, New Ranip,
Ahmedabad-382480 Gujarat, India
Tel + 91 987 954 0503
Fax + 91 79 275 31 350

Red Lion Controls China Unit 101, XinAn Plaza Building 13, No.99 Tianzhou Road ShangHai, P.R. China 200223 Tel +86 21 6113-3688 Fax +86 21 6113-3683