imall

Chipsmall Limited consists of a professional team with an average of over 10 year of expertise in the distribution of electronic components. Based in Hongkong, we have already established firm and mutual-benefit business relationships with customers from, Europe, America and south Asia, supplying obsolete and hard-to-find components to meet their specific needs.

With the principle of "Quality Parts, Customers Priority, Honest Operation, and Considerate Service", our business mainly focus on the distribution of electronic components. Line cards we deal with include Microchip, ALPS, ROHM, Xilinx, Pulse, ON, Everlight and Freescale. Main products comprise IC, Modules, Potentiometer, IC Socket, Relay, Connector. Our parts cover such applications as commercial, industrial, and automotives areas.

We are looking forward to setting up business relationship with you and hope to provide you with the best service and solution. Let us make a better world for our industry!



Contact us

Tel: +86-755-8981 8866 Fax: +86-755-8427 6832 Email & Skype: info@chipsmall.com Web: www.chipsmall.com Address: A1208, Overseas Decoration Building, #122 Zhenhua RD., Futian, Shenzhen, China







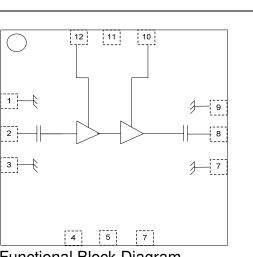
Features:

- Frequency Range: 6 22 GHz
- P1dB: 18.5 dBm @Vdd=5V
- P3dB: 19.5 dBm @Vdd=5V
- Gain: 14 dB
- Vdd =3 to 6 V
- Ids = 130 mA
- Input and Output Fully Matched to 50 Ω

Applications:

- Communication systems
- Microwave instrumentations
- ECM

Description:



Functional Block Diagram

The MMA-062020 is a broadband GaAs MMIC general purpose gain block for 19.5dBm saturated maximum output power and high gain over full 6 to 22GHz frequency range. This amplifier was optimally designed for broadband applications requiring flat gain with excellent input and output port matches.

Absolute Maximum Ratings: (Ta= 25 °C)*

SYMBOL	PARAMETERS	UNITS	Min.	Max.
Vd1, Vd2	Drain-Supply Voltage	V		6.5
ld1	Drain Supply Current	mA		70
ld2	Drain Supply Current	mA		84
Pin max	RF Input Power	dBm		20
Tch	Channel Temperature	°C		+150
Tstg	Storage Temperature	°C		-55 to +165
Tmax	Max. Assembly Temp (60 sec max)	°C		+300

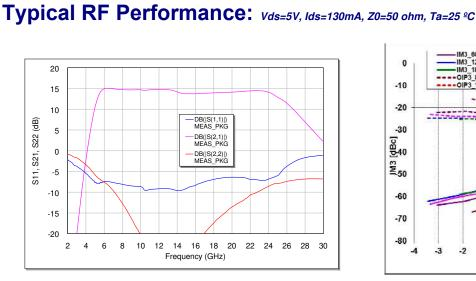
*Operation of this device above any one of these parameters may cause permanent damage.



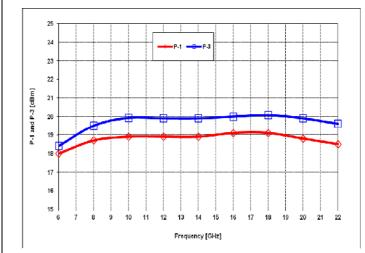


Electrical Specifications: Vds=5V, Ids=130mA, Ta=25 °C Z0=50 ohm					
Parameter	Units	Typical Data			
Frequency Range	GHz	6 - 22			
Gain (Typ / Min)	dB	14 / 13.5			
Gain Flatness (Typ / Max)	+/-dB	0.8 / 1			
Input RL(Typ/ Max)	dB	8/6			
Output RL(Typ/ Max)	dB	10/7			
Output P1dB(Typ/ Min)	dBm	18.5/18			
Output IP3 (1)	dBm	28			
Output Psat(Typ/ Min)	dBm	19.5/18.5			
Operating Current at P1dB (Typ/ Max)	mA	130 / 132			
Thermal Resistance	°C / W	65			
(1) Output IP3 is measured with two tones at outp	ut power of 0 dBm/tone separate	d by 20 MHz.			

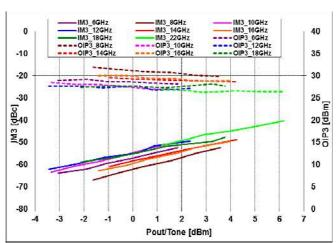




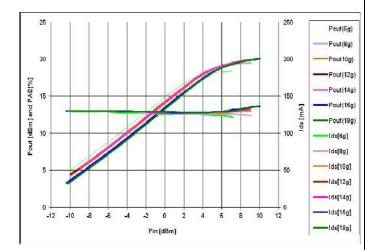
S11[dB], S21[dB], and S22[dB] vs. Frequency



P-1 and Psat vs. Frequency



IM3 level [dBc] vs. Output power/tone [dBm]

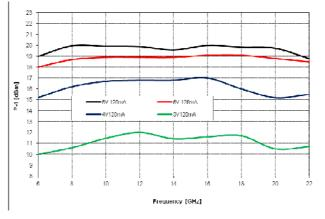


Pout[dBm], Gain[dB], and Ids[mA] vs. Input power [dBm]

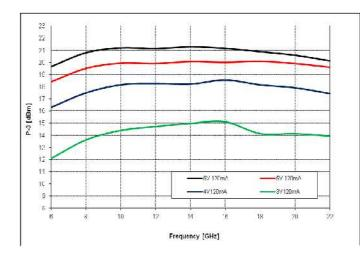
MicroWave Technology, Inc. an IXYS Company, 4268 Solar Way, Fremont, CA 94538 510-651-6700 FAX 510-651-2208 WEB <u>www.mwtinc.com</u> MMA-062020 Rev3.8 data sheet is subject to change without notice. All rights reserved © 2007 Please visit MwT website <u>www.mwtinc.com</u> for information on other MwT MMIC products. Page 3 of 10, Updated 10/10



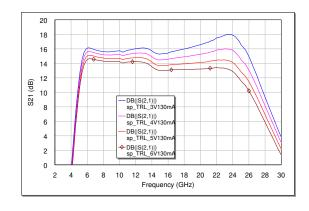
Typical Bias dependent RF Performance:



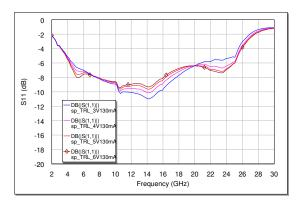
Bias dependent P1 vs. Frequency



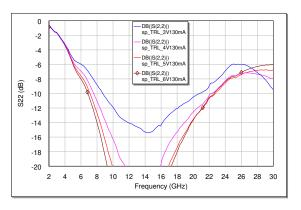
Bias dependent P-3 vs. Frequency



S21(dB) over voltage



S11(dB) over Voltage

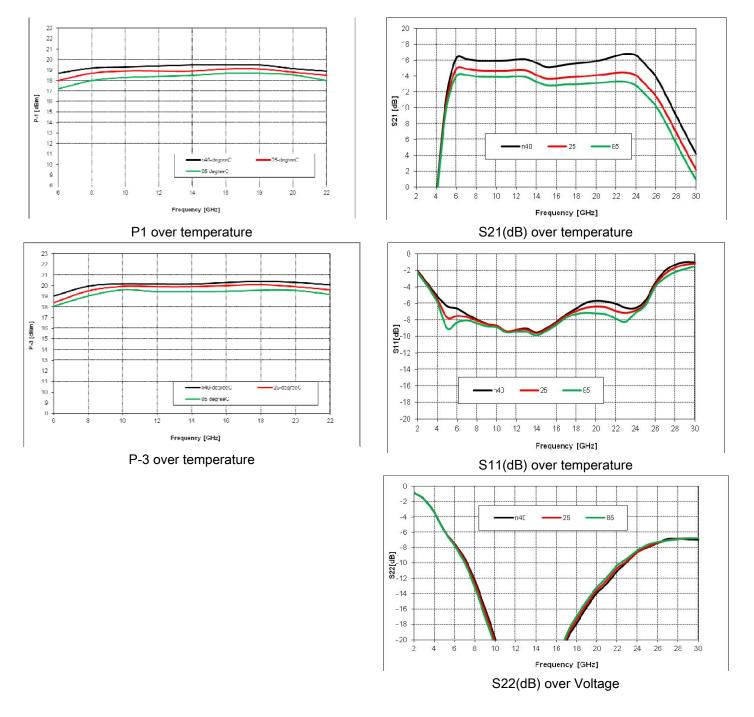


S22(dB) over Voltage

MicroWave Technology, Inc. an IXYS Company, 4268 Solar Way, Fremont, CA 94538 510-651-6700 FAX 510-651-2208 WEB <u>www.mwtinc.com</u> MMA-062020 Rev3.8 data sheet is subject to change without notice. All rights reserved © 2007 Please visit MwT website <u>www.mwtinc.com</u> for information on other MwT MMIC products. Page 4 of 10, Updated 10/10



Typical Over Temperature RF Performance: Vds=5V, Ids=130mA, Z0=50 ohm, Ta=25 °C







Applications

The MMA062020-C3 is a GaAS PHEMT amplifier designed for Class-A condition, flat gain performance from 6GHz to 22GHz. It is applicable for cascadable gain stage for EW amplifiers, buffer stages, LO drivers, and transmitter amplifiers used in commercial communication systems. This amplifier is provided as a 3x3mm QFN package, and the packaged amplifier is fully compatible with industry standard high volume surface mount PCB assembly processes.

Biasing and Operation

The **MMA0622020-C3** is normally biased with a single positive supply voltage connected to both Vd1 and Vd2 pins. The recommended drain supply voltages are 3 to 6 volts. RF input and output ports are DC decoupled internally. Typical DC supply connection with bi-passing capacitors for the **MMA062020-C3** is shown in following pages.

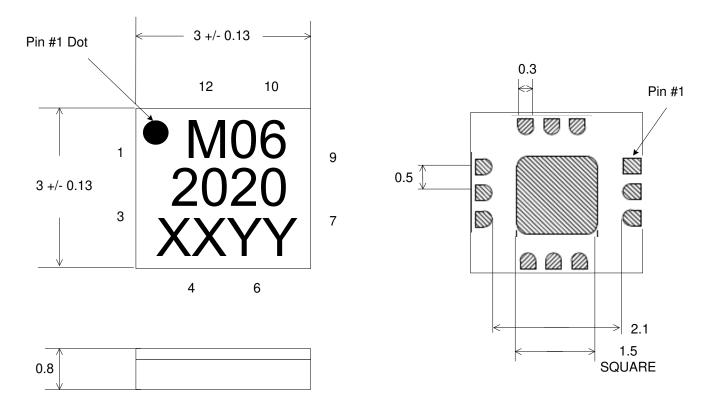
Assembly Techniques

GaAs MMICs are ESD sensitive. ESD preventive measures must be employed in all aspects of storage, handling, and assembly. MMIC ESD precautions, handling considerations, die attach and bonding methods are critical factors in successful GaAs MMIC performance and reliability.





Package Pin-out:

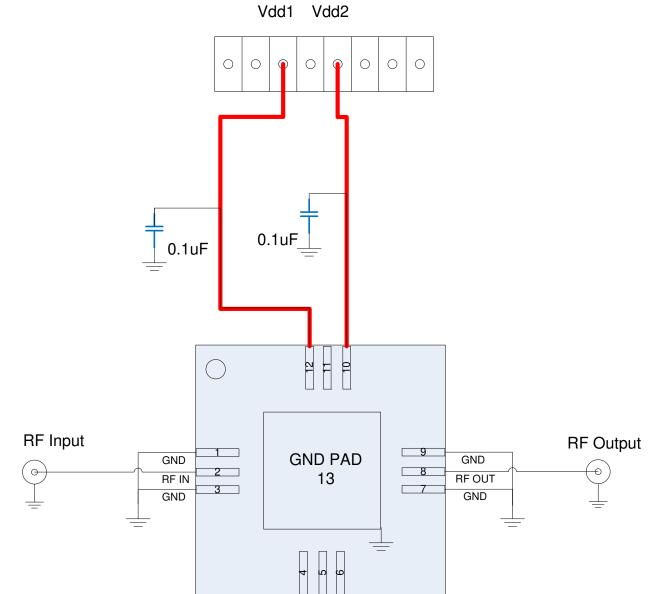


Pin	Description
2	RF Input
8	RF Output
12	Vd1
10	Vd2
1, 3, 7, 9, 13 (center pad)	Ground
4, 5, 6, 11	N/C





Application Circuit:

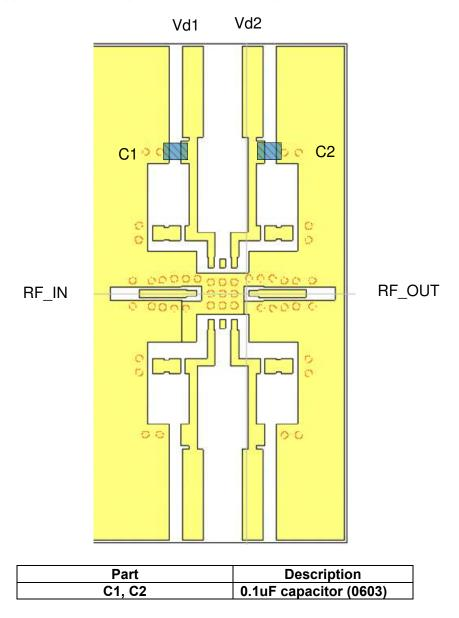






Recommended Application Board Design:

Board Material is 10mil (Dielectric) thickness Rogers 4350B with 0.5oz cupper clads. Board is soldered on a gold plated solid cupper block and adequate heat-sinking is required for 0.7W total maximum power dissipation.





Recommended Application Board Design:

Board Material is 10mil (Dielectric) thickness Rogers 4350B with 0.5oz cupper clads. The board material and mounting pattern, as defined in the data sheet, optimizes RF performance and is strongly recommended. An electronic drawing of the land pattern is available upon request from *MwT* Sales & Application Engineering.

