

Chipsmall Limited consists of a professional team with an average of over 10 year of expertise in the distribution of electronic components. Based in Hongkong, we have already established firm and mutual-benefit business relationships with customers from, Europe, America and south Asia, supplying obsolete and hard-to-find components to meet their specific needs.

With the principle of "Quality Parts, Customers Priority, Honest Operation, and Considerate Service", our business mainly focus on the distribution of electronic components. Line cards we deal with include Microchip, ALPS, ROHM, Xilinx, Pulse, ON, Everlight and Freescale. Main products comprise IC, Modules, Potentiometer, IC Socket, Relay, Connector. Our parts cover such applications as commercial, industrial, and automotives areas.

We are looking forward to setting up business relationship with you and hope to provide you with the best service and solution. Let us make a better world for our industry!



# Contact us

Tel: +86-755-8981 8866 Fax: +86-755-8427 6832

Email & Skype: info@chipsmall.com Web: www.chipsmall.com

Address: A1208, Overseas Decoration Building, #122 Zhenhua RD., Futian, Shenzhen, China









**Micro Commercial Components** 



Micro Commercial Components 20736 Marilla Street Chatsworth

CA 91311

Phone: (818) 701-4933 Fax: (818) 701-4939

# **MMBD4448V**

## **Features**

- Fast Switching Speed
- For General Purpose Switching Applications
- High Conductance
- Surface Mount Package Ideally Suited for Automatic Insertion
- Lead Free Finish/Rohs Compliant ("P"Suffix designates RoHS Compliant. See ordering information)
- Epoxy meets UL 94 V-0 flammability rating
- Moisture Sensitivity Level 1
- Halogen free available upon request by adding suffix "-HF"

## **Maximum Ratings**

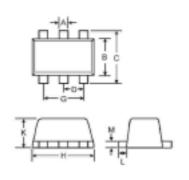
Symbol	Parameter	Rating	Unit
$V_{RM}$	Non-Repetitive Peak Reverse Voltage	100	>
$V_{RRM}$	Peak Repetitive Reverse Voltage		
$V_{RWM}$	Working Peak Reverse Voltage	80	V
$V_R$	DC Blocking Voltage		
$V_{R(RMS)}$	RMS Reverse Voltage	57	V
I <sub>FM</sub>	Forward Continuous Current	500	mA
I <sub>O</sub>	Average Rectified Output Current	250	mA
I <sub>FSM</sub>	Peak Forward Surge Current @1.0 μ s	4.0	Α
	@1.0s	2.0	A
R₀ <sub>JA</sub>	Thermal Resistance Junction to Ambient	833	°C/W
$P_{D}$	Power dissipation	150	mW
TJ	Junction Temperature	150	$^{\circ}$
T <sub>STG</sub>	Storage Temperature	-65 to +150	$^{\circ}$

#### Electrical Characteristics @ 25°C Unless Otherwise Specified

Symbol	Parameter	Min	Max	Test Conditions	
$V_{(BR)}$	Reverse Breakdown Voltage	80V		I <sub>R</sub> =2.5 μ A	
I <sub>R</sub>	Reverse Voltage Leakage Current		0.1 µ A 25nA	$V_R=70V$ $V_R=20V$	
$V_{F}$	Forward Voltage		0.72V 0.855V 1.0V 1.25mV	I <sub>F</sub> =5mA I <sub>F</sub> =10mA I <sub>F</sub> =100mA I <sub>F</sub> =150mA	
Ст	Total Capacitance		3.5pF	$V_R=6V$ , $f=1MHZ$	
t <sub>rr</sub>	Reverse Recovery Time		4ns	$V_R=6V$ , $I_F=5mA$	

# 150mW Switching Diodes

## **SOT-563**

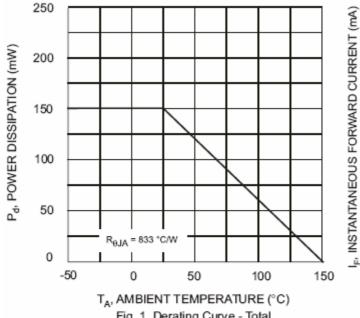


DIMENSIONS						
	INCHES		MM			
DIM	MIN	MAX	MIN	MAX	NOTE	
Α	.006	.011	0.15	0.30		
В	.043	.049	1.10	1.25		
С	.061	.067	1.55	1.70		
D	.020		0.50			
G	.035	.043	0.90	1.10		
Н	.059	.067	1.50	1.70		
K	.022	.023	0.56	0.60		
L	.004	.011	0.10	0.30		
М	.004	.007	0.10	0.18		

## MMBD4448V

# ·*M*·*C*·*C*·





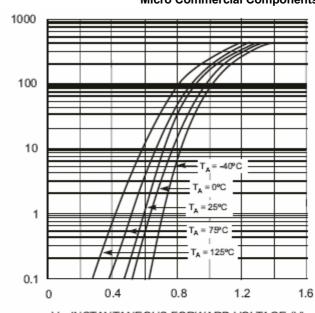
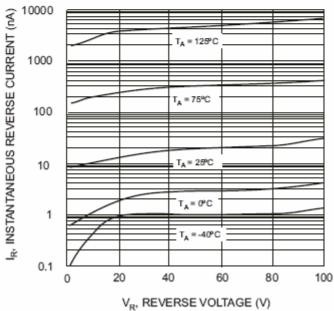


Fig. 1, Derating Curve - Total

V<sub>F</sub>, INSTANTANEOUS FORWARD VOLTAGE (V) Fig. 2 Typical Forward Characteristics



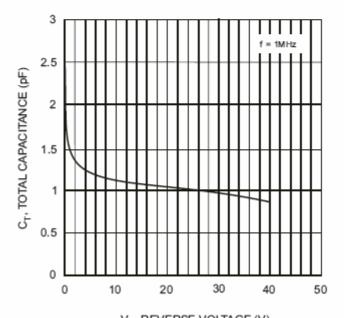
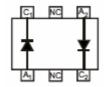


Fig. 3 Typical Reverse Characteristics

V<sub>R</sub>, REVERSE VOLTAGE (V) Fig. 4 Typical Capacitance vs. Reverse Voltage



**MARKING: KAL** 



#### **Micro Commercial Components**

### **Ordering Information:**

Device	Packing	
Part Number-TP	Tape&Reel: 3Kpcs/Reel	

Note: Adding "-HF" suffix for halogen free, eg. Part Number-TP-HF

#### \*\*\*IMPORTANT NOTICE\*\*\*

**Micro Commercial Components Corp.** reserves the right to make changes without further notice to any product herein to make corrections, modifications, enhancements, improvements, or other changes. **Micro Commercial Components Corp.** does not assume any liability arising out of the application or use of any product described herein; neither does it convey any license under its patent rights, nor the rights of others. The user of products in such applications shall assume all risks of such use and will agree to hold **Micro Commercial Components Corp.** and all the companies whose products are represented on our website, harmless against all damages.

#### \*\*\*LIFE SUPPORT\*\*\*

MCC's products are not authorized for use as critical components in life support devices or systems without the express written approval of Micro Commercial Components Corporation.

#### \*\*\*CUSTOMER AWARENESS\*\*\*

Counterfeiting of semiconductor parts is a growing problem in the industry. Micro Commercial Components (MCC) is taking strong measures to protect ourselves and our customers from the proliferation of counterfeit parts. MCC strongly encourages customers to purchase MCC parts either directly from MCC or from Authorized MCC Distributors who are listed by country on our web page cited below. Products customers buy either from MCC directly or from Authorized MCC Distributors are genuine parts, have full traceability, meet MCC's quality standards for handling and storage. MCC will not provide any warranty coverage or other assistance for parts bought from Unauthorized Sources. MCC is committed to combat this global problem and encourage our customers to do their part in stopping this practice by buying direct or from authorized distributors.