

Chipsmall Limited consists of a professional team with an average of over 10 year of expertise in the distribution of electronic components. Based in Hongkong, we have already established firm and mutual-benefit business relationships with customers from, Europe, America and south Asia, supplying obsolete and hard-to-find components to meet their specific needs.

With the principle of "Quality Parts, Customers Priority, Honest Operation, and Considerate Service", our business mainly focus on the distribution of electronic components. Line cards we deal with include Microchip, ALPS, ROHM, Xilinx, Pulse, ON, Everlight and Freescale. Main products comprise IC, Modules, Potentiometer, IC Socket, Relay, Connector. Our parts cover such applications as commercial, industrial, and automotives areas.

We are looking forward to setting up business relationship with you and hope to provide you with the best service and solution. Let us make a better world for our industry!



Contact us

Tel: +86-755-8981 8866 Fax: +86-755-8427 6832

Email & Skype: info@chipsmall.com Web: www.chipsmall.com

Address: A1208, Overseas Decoration Building, #122 Zhenhua RD., Futian, Shenzhen, China







MMBTA92



Small signal PNP transistor

Datasheet - production data

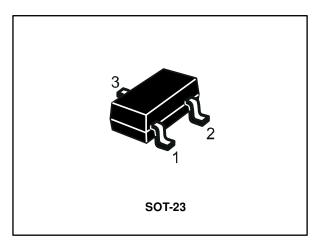
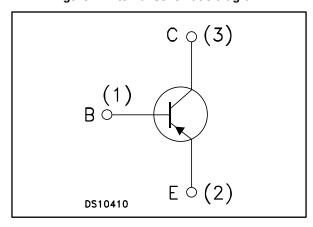


Figure 1: Internal schematic diagram



Features

- Miniature SOT-23 plastic package for surface mounting circuits
- Tape and reel packaging
- The NPN complementary type is MMBTA42

Applications

- Video amplifier circuits (rgb cathode current control)
- Telephone wireline interface (hook switches, dialer circuits)

Description

The device is manufactured in Epitaxial Planar technology.

Table 1: Device summary

| Order code | rder code Marking Packag | | Packaging |
|------------|------------------------------|--------|---------------|
| MMBTA92 | A92 | SOT-23 | Tape and reel |

Contents MMBTA92

Contents

| 1 | Absolut | te maximum ratings | 3 |
|---|----------|------------------------|---|
| 2 | Electric | eal characteristics | 4 |
| 3 | Package | e mechanical data | 5 |
| | 3.1 | SOT-23 mechanical data | 6 |
| 4 | Revisio | n history | 8 |

1 Absolute maximum ratings

 $(T_{case} = 25$ °C unless otherwise specified)

Table 2: Absolute maximum rating

| Symbol | Parameter | Value | Unit |
|------------------|--|------------|------|
| V _{CBO} | Collector-base voltage (I _E = 0) | -300 | V |
| V _{CEO} | Collector-emitter voltage (I _B = 0) | -300 | V |
| V _{EBO} | Emitter-base voltage (I _C = 0) | -5 | V |
| Ic | Collector current | -0.5 | Α |
| I _{CM} | Collector peak current (t _P < 5ms) | -0.6 | Α |
| P _{tot} | Total dissipation at T _{amb} = 25°C | 350 | mW |
| Tstg | Storage temperature | -65 to 150 | °C |
| TJ | Max. operating junction temperature | 150 | °C |

Table 3: Thermal data

| Symbol | Parameter | Value | Unit |
|---------------|---|-------|------|
| $R_{thj-amb}$ | Thermal resistance junction-ambient max (1) | 357.1 | °C/W |

Notes:

⁽¹⁾Device mounted on PCB area of 1 cm².

Electrical characteristics MMBTA92

2 Electrical characteristics

(T_{case} = 25°C unless otherwise specified)

Table 4: Electrical characteristics

| Symbol | Parameter | Test conditions | Min. | Тур. | Max. | Unit |
|-------------------------------------|---|---|------|------|------|------|
| Ісво | Collector cut-off current (I _E =0) | V _{CB} = -200 V | | | -100 | vA |
| V _{(BR)CBO} | Collector-base breakdown voltage (I _E =0) | I _C = -100 μA | -300 | | | > |
| V _{(BR)CEO} ⁽¹⁾ | Collector-emitter breakdown voltage (I _B =0) | I _C = -1 mA | -300 | | | > |
| V _{(BR)EBO} | Emitter-base breakdown voltage (I _C =0) | I _C = -100 μA | -5 | | | > |
| V _{CE(sat)} | Collector-emitter saturation voltage | I _C = -20 mA, I _B = -2 mA | | | -0.5 | V |
| V _{BE(sat)} | Base-emitter saturation voltage | $I_C = -20 \text{ mA}, I_B = -2 \text{ mA}$ | | | -0.9 | V |
| h _{FE} | DC current gain | I _C = -1 mA; V _{CE} = -10 V | 25 | | | |
| | | $I_{C} = -10 \text{ mA};$ $V_{CE} = -10 \text{ V}$ | 40 | | | |
| | | $I_{C} = -30 \text{ mA},$ $V_{CE} = -10 \text{ V}$ | 40 | | | |
| f⊤ | Transition frequency | $I_C = -10 \text{ mA};$ $V_{CE} = -20 \text{ V};$ $f = 100 \text{ MHz}$ | 50 | | | MHz |
| Ссво | Collector-base capacitance $(I_E = 0)$ | V _{CB} = -20 V, f = 1 MHz | | 6 | | pF |

Notes:

 $^{^{(1)}}$ Pulse test: pulse duration = 300 μ s, duty cycle \leq 1.5 %

3 Package mechanical data

In order to meet environmental requirements, ST offers these devices in different grades of ECOPACK® packages, depending on their level of environmental compliance. ECOPACK® specifications, grade definitions and product status are available at: www.st.com. ECOPACK® is an ST trademark.



3.1 SOT-23 mechanical data

Figure 2: SOT-23 mechanical drawing

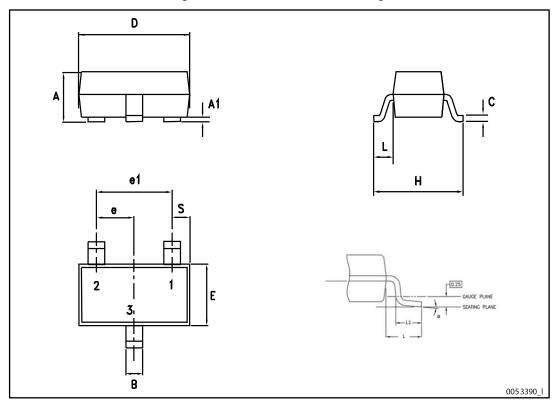


Table 5: SOT-23 mechanical data

| Dim. | mm | | |
|------|-----------|------|------|
| | Min. | Тур. | Max. |
| Α | 0.89 | | 1.40 |
| A1 | 0 | | 0.10 |
| В | 0.30 | | 0.51 |
| С | 0.085 | | 0.18 |
| D | 2.75 | | 3.04 |
| е | e 0.85 | | 1.05 |
| e1 | e1 1.70 | | 2.10 |
| Е | 1.20 | | 1.75 |
| Н | 2.10 | | 3.00 |
| L | 0.60 | | |
| S | 0.35 0.65 | | 0.65 |
| L1 | 0.25 0.55 | | 0.55 |
| a | 0° 8° | | 8° |

2.89 0.97 0.99 50T-23 footp_1

Figure 3: SOT-23 recommended footprint



Dimensions are in mm.

Revision history MMBTA92

4 Revision history

Table 6: Document revision history

| Date | Revision | Changes |
|-------------|----------|---|
| 06-Jan-2003 | 2 | |
| 08-Nov-2007 | 3 | Updated mechanical data. |
| 07-May-2014 | 4 | Updated Section 3: "Package mechanical data". |

Please Read Carefully

Information in this document is provided solely in connection with ST products. STMicroelectronics NV and its subsidiaries ("ST") reserve the right to make changes, corrections, modifications or improvements, to this document, and the products and services described herein at any time, without notice.

All ST products are sold pursuant to ST's terms and conditions of sale.

Purchasers are solely responsible for the choice, selection and use of the ST products and services described herein, and ST assumes no liability whatsoever relating to the choice, selection or use of the ST products and services described herein.

No license, express or implied, by estoppel or otherwise, to any intellectual property rights is granted under this document. If any part of this document refers to any third party products or services it shall not be deemed a license grant by ST for the use of such third party products or services, or any intellectual property contained therein or considered as a warranty covering the use in any manner whatsoever of such third party products or services or any intellectual property contained therein.

UNLESS OTHERWISE SET FORTH IN ST'S TERMS AND CONDITIONS OF SALE ST DISCLAIMS ANY EXPRESS OR IMPLIED WARRANTY WITH RESPECT TO THE USE AND/OR SALE OF ST PRODUCTS INCLUDING WITHOUT LIMITATION IMPLIED WARRANTIES OF MERCHANTABILITY, FITNESS FOR A PARTICULAR PURPOSE (AND THEIR EQUIVALENTS UNDER THE LAWS OF ANY JURISDICTION), OR INFRINGEMENT OF ANY PATENT, COPYRIGHT OR OTHER INTELLECTUAL PROPERTY RIGHT.

ST PRODUCTS ARE NOT DESIGNED OR AUTHORIZED FOR USE IN: (A) SAFETY CRITICAL APPLICATIONS SUCH AS LIFE SUPPORTING, ACTIVE IMPLANTED DEVICES OR SYSTEMS WITH PRODUCT FUNCTIONAL SAFETY REQUIREMENTS; (B) AERONAUTIC APPLICATIONS; (C) AUTOMOTIVE APPLICATIONS OR ENVIRONMENTS, AND/OR (D) AEROSPACE APPLICATIONS OR ENVIRONMENTS. WHERE ST PRODUCTS ARE NOT DESIGNED FOR SUCH USE, THE PURCHASER SHALL USE PRODUCTS AT PURCHASER'S SOLE RISK, EVEN IF ST HAS BEEN INFORMED IN WRITING OF SUCH USAGE, UNLESS A PRODUCT IS EXPRESSLY DESIGNATED BY ST AS BEING INTENDED FOR "AUTOMOTIVE, AUTOMOTIVE SAFETY OR MEDICAL" INDUSTRY DOMAINS ACCORDING TO ST PRODUCT DESIGN SPECIFICATIONS. PRODUCTS FORMALLY ESCC, QML OR JAN QUALIFIED ARE DEEMED SUITABLE FOR USE IN AEROSPACE BY THE CORRESPONDING GOVERNMENTAL AGENCY.

Resale of ST products with provisions different from the statements and/or technical features set forth in this document shall immediately void any warranty granted by ST for the ST product or service described herein and shall not create or extend in any manner whatsoever, any liability of ST.

ST and the ST logo are trademarks or registered trademarks of ST in various countries.

Information in this document supersedes and replaces all information previously supplied.

The ST logo is a registered trademark of STMicroelectronics. All other names are the property of their respective owners.

© 2014 STMicroelectronics - All rights reserved

STMicroelectronics group of companies

Australia - Belgium - Brazil - Canada - China - Czech Republic - Finland - France - Germany - Hong Kong - India - Israel - Italy - Japan - Malaysia - Malta - Morocco - Philippines - Singapore - Spain - Sweden - Switzerland - United Kingdom - United States of America

www.st.com

