

Chipsmall Limited consists of a professional team with an average of over 10 year of expertise in the distribution of electronic components. Based in Hongkong, we have already established firm and mutual-benefit business relationships with customers from, Europe, America and south Asia, supplying obsolete and hard-to-find components to meet their specific needs.

With the principle of "Quality Parts, Customers Priority, Honest Operation, and Considerate Service", our business mainly focus on the distribution of electronic components. Line cards we deal with include Microchip, ALPS, ROHM, Xilinx, Pulse, ON, Everlight and Freescale. Main products comprise IC, Modules, Potentiometer, IC Socket, Relay, Connector. Our parts cover such applications as commercial, industrial, and automotives areas.

We are looking forward to setting up business relationship with you and hope to provide you with the best service and solution. Let us make a better world for our industry!



Contact us

Tel: +86-755-8981 8866 Fax: +86-755-8427 6832

Email & Skype: info@chipsmall.com Web: www.chipsmall.com

Address: A1208, Overseas Decoration Building, #122 Zhenhua RD., Futian, Shenzhen, China







Installation Tools and Accessories

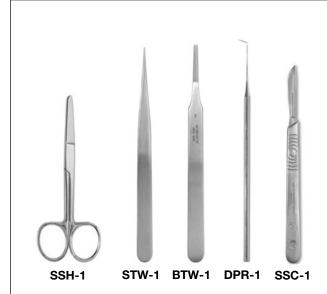


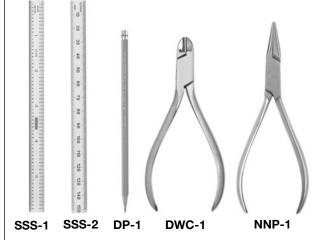
General Information and Selection

There is a strong element of craftsmanship involved in making consistently successful strain gage installations. As for any other field, this craft has its own special tools and working materials—found by seasoned professionals to be most effective for achieving the desired results. The installation accessories described on this and the following pages represent the distillation of many years' experience in determining the most appropriate tool or material for each task in the gage installation process.

Every accessory item listed here has been thoroughly tested and evaluated in the Micro-Measurements Applications Engineering Laboratory for quality and reliability, for ease of use, and for compatibility with all other Micro-Measurements products. It should be noted that the instruction bulletins supplied for gages, adhesives, protective coatings, etc. assume the availability of these accessories to the user, since such is generally the case for an experienced practitioner in a well-equipped laboratory.

TOOLS





SSH-1 SURGICAL SHEARS:

Chromium steel, 4-1/2 in (115 mm) long, with one sharp pointed blade and one blunt-end blade.

STW-1 TWEEZERS:

Stainless steel, 4-1/2 in (115 mm) long. Rugged, precision ground sharp ends. Primarily used for handling leadwires.

BTW-1 TWEEZERS:

Stainless steel, 4-1/2 in (115 mm) long. Antimagnetic; acid and corrosion resistant. Thin, flat blunt ends ideal for safe handling of strain gages.

DPR-1 DENTAL PROBE:

Stainless steel "pick". Flexible 75° pointed tip.

SSC-1 SURGICAL SCALPEL AND BLADE:

Stainless steel, uses SSC-2 snap-in replacement blade.

SSC-2 REPLACEMENT SCALPEL BLADES:

Five blades per package. Not shown.

SSS-1 STEEL SCALE:

6 in (150 mm) long, satin-chromed finish. Graduated in inches (1/32, 1/64, 1/10, 1/100).

SSS-2 STEEL SCALE:

6 in (150 mm) long, satin-chromed finish. Graduated in inches (1/10, 1/100) and millimeters (0.5, 1).

DP-1 4-H DRAFTING PENCIL:

For gage layout.

DWC-1 DIAGONAL CUTTERS:

Stainless steel, 4-1/2 in (115 mm) long, precision cutter for wire up to AWG No. 18 (1 mm diameter).

NNP-1 NEEDLE-NOSED PLIERS:

Nickel-chrome plated, 4-1/2 in (115 mm) long, with serrated needle-nosed jaws.


ATS-2 GAGE APPLICATION TOOL SET:

Includes one of each item plus one additional DPR-1 Dental Probe. Durable, polypropylene box. Not shown.

Installation Tools and Accessories



General Information and Selection



GT-11 CAMEL'S HAIR BRUSH

3/8 in (9.5 mm).

SPT-1 STAINLESS STEEL MIXING SPATULA

Double blade. Overall length 8 in (200 mm).

SPT-2 STAINLESS STEEL MIXING SPATULA:

Single blade. Overall length 7-3/4 in (195 mm). Wooden handle.

MHG-1 MASTER MITE HEAT GUN:

Lightweight, compact, perfectly balanced. 2 lb (0.9 kg) with nozzle attached. 8-7/8 x 7 in (225 x 180 mm). Quiet, brush- less-type shaded pole motor rated for continuous duty. Three interchangeable nozzle heating elements control average outlet temperature 1/2 in (13 mm) from nozzle at +500°F (+260°C), +650°F (+345°C), or +800°F (+425°C). Air- cooled barrel. Three-conductor grounded linecord. Slip-on deflector completely surrounds shrinkable tubing (HST-1) with heat. Pinpoint adapter directs heat without affecting adjacent areas. 120Vac, 60Hz. Maximum current draw 5.4 amps.

MHG-2 MASTER MITE HEAT GUN:

Same as above, except 220 Vac.

GENERAL-PURPOSE TAPES AND MATERIALS



PCT-3M GAGE INSTALLATION TAPE:

For gage handling. Compatible with the cure temperature ranges of all MM adhesives up to $400^{\circ}F$ ($204^{\circ}C$). 3/4 in x 72 yd (19 mm x 65 m).

Three ordering options:

PCT-3M: Tape only.

PCT-3MD: Tape and hand dispenser*.

PCT-3D: Hand dispenser* only.

*This portable, high impact, durable plastic hand-held tape dispenser features a hand brake in the core.

PDT-3 PAPER DRAFTING TAPE:

For soldering mask, and lead positioning. 0.75 in x 400 in (19 mm x 10.1 m).

PLY-001 Kapton® Film:


For electrical insulation, $4 \times 10 \times 0.001$ in thick $(100 \times 250 \times 0.02 \text{ mm thick})$.

Store all at or near +75°F (+24°C).

Installation Tools and Accessories

General Information and Selection

HIGH-TEMPERATURE TAPES AND MATERIALS



MJG-2 MYLAR® TAPE:

For gage handling with heat-curing resin systems. Compatible with the cure temperature ranges of all MM adhesives up to 400°F (204°C). 1/2 in x 216 ft (13 mm x 66 m).

TFT-2 THERMOSETTING [+340°F (+170°C)] FIBERGLASS TAPE:

For electrical insulation at high temperatures. 1/2 ln x 180 ft (13 mm x 55 m).

FGC-1 WOVEN FIBERGLASS CLOTH:

Bound edges. For lead anchoring when used in conjunction with M-Bond adhesives and M-Coat protective coatings. 0.015 in x 1 in x 50 yd (0.4 mm x 25 mm x 46 m).

TFE-2 HIGH MODULUS TFE TEFLON® WITH SILICONE MASTIC:

1/2 in x 108 ft (13 mm x 33 m).

Store all at or near +75°F (+24°C).

CLAMPING SUPPLIES



HSC-1 SPRING CLAMP:

Maximum Opening: 1 in (25 mm).

Maximum Recommended Opening: 1/2 in (13 mm). Nominal Clamp Force at Recommended Opening: 20 lbf (89 N).

HSC-2 SPRING CLAMP:

Maximum Opening: 2 in (51 mm).

Maximum Recommended Opening: 1 in (25 mm). **Nominal Clamp Force at Recommended Opening:** 24 lbf (107 N).

HSC-3 SPRING CLAMP:

Maximum Opening: 3 in (76 mm).

Maximum Recommended Opening: 1-1/2 in (38 mm). Nominal Clamp Force at Recommended Opening: 30 lbf (133 N).



GT-12 NEG'ATOR CONSTANT FORCE EXTENSION SPRING CLAMP:

 $1\times0.006\times38$ in (25 mm x 0.4 mm x 0.97 m) stainless steel band, drum I.D. 1.16 in (30 mm), 10.6 lb (47 N) load.

TFE-1 TEFLON FILM:

0.003 in x 1 in x 50 ft (0.08 mm x 25 mm x 15 m).

GT-14 PRESSURE PADS AND BACKUP PLATES:

Kit of 12 Silicone Rubber Pads $3/32 \times 1/2 \times 1-1/4$ in $(2.5 \times 13 \times 32 \text{ mm})$, and 12 aluminum plates, $1/8 \times 1/2 \times 1-1/4$ in $(3 \times 13 \times 32 \text{ mm})$.

SGP-1 SILICONE RUBBER:

Three pieces, each 3/32 x 1 x 6 in (2.5 x 25 x 150 mm).

SGP-2 SILICONE RUBBER:

One piece, 3/32 x 6 x 6 in (2.5 x 150 x 150 mm).

Mylar and Teflon are Registered Trademarks of DuPont.



Legal Disclaimer Notice

Vishay Precision Group, Inc.

Disclaimer

ALL PRODUCTS. PRODUCT SPECIFICATIONS AND DATA ARE SUBJECT TO CHANGE WITHOUT NOTICE.

Vishay Precision Group, Inc., its affiliates, agents, and employees, and all persons acting on its or their behalf (collectively, "VPG"), disclaim any and all liability for any errors, inaccuracies or incompleteness contained herein or in any other disclosure relating to any product.

The product specifications do not expand or otherwise modify VPG's terms and conditions of purchase, including but not limited to, the warranty expressed therein.

VPG makes no warranty, representation or guarantee other than as set forth in the terms and conditions of purchase. To the maximum extent permitted by applicable law, VPG disclaims (i) any and all liability arising out of the application or use of any product, (ii) any and all liability, including without limitation special, consequential or incidental damages, and (iii) any and all implied warranties, including warranties of fitness for particular purpose, non-infringement and merchantability.

Information provided in datasheets and/or specifications may vary from actual results in different applications and performance may vary over time. Statements regarding the suitability of products for certain types of applications are based on VPG's knowledge of typical requirements that are often placed on VPG products. It is the customer's responsibility to validate that a particular product with the properties described in the product specification is suitable for use in a particular application. You should ensure you have the current version of the relevant information by contacting VPG prior to performing installation or use of the product, such as on our website at vpgsensors.com.

No license, express, implied, or otherwise, to any intellectual property rights is granted by this document, or by any conduct of VPG.

The products shown herein are not designed for use in life-saving or life-sustaining applications unless otherwise expressly indicated. Customers using or selling VPG products not expressly indicated for use in such applications do so entirely at their own risk and agree to fully indemnify VPG for any damages arising or resulting from such use or sale. Please contact authorized VPG personnel to obtain written terms and conditions regarding products designed for such applications.

Product names and markings noted herein may be trademarks of their respective owners.

Copyright Vishay Precision Group, Inc., 2014. All rights reserved.

Document No.: 63999 Revision: 15-Jul-2014