

Chipsmall Limited consists of a professional team with an average of over 10 year of expertise in the distribution of electronic components. Based in Hongkong, we have already established firm and mutual-benefit business relationships with customers from, Europe, America and south Asia, supplying obsolete and hard-to-find components to meet their specific needs.

With the principle of "Quality Parts, Customers Priority, Honest Operation, and Considerate Service", our business mainly focus on the distribution of electronic components. Line cards we deal with include Microchip, ALPS, ROHM, Xilinx, Pulse, ON, Everlight and Freescale. Main products comprise IC, Modules, Potentiometer, IC Socket, Relay, Connector. Our parts cover such applications as commercial, industrial, and automotives areas.

We are looking forward to setting up business relationship with you and hope to provide you with the best service and solution. Let us make a better world for our industry!



Contact us

Tel: +86-755-8981 8866 Fax: +86-755-8427 6832

Email & Skype: info@chipsmall.com Web: www.chipsmall.com

Address: A1208, Overseas Decoration Building, #122 Zhenhua RD., Futian, Shenzhen, China

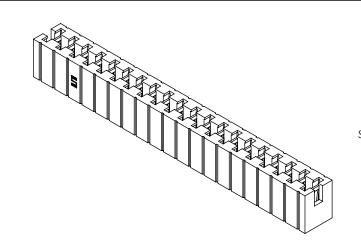






REVISION M

DO NOT SCALE FROM THIS PRINT

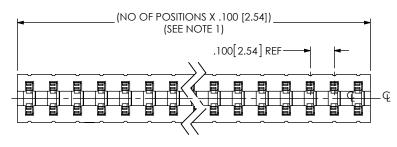


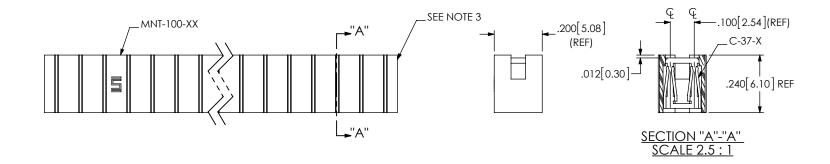
MNT-1XX-XX-X No OF POSITION --01 THRU -20 LEAD STYLE SPECIFY COLOR IN BODY SUFFIX -XX BK = BLACK

PLATING SPECIFICATION

-T: MATTE TIN

-T. MATTE TIN
-G: 10µ" GOLD IN CONTACT
AREA, MATTE TIN ON REMAINDER
-H: 30µ" GOLD IN CONTACT
AREA, MATTE TIN REMAINDER





NOTES:

- 1. MULTI-CUT WIDTH TOLERANCED TO \pm .005 [0.13] REPRESENTS A CRITICAL DIMENSION. ROTO-CUT WIDTH TOLERANCED TO \pm .010 [0.25].
- 2. MINIMUM RETENTION: 24 oz
- 3. ENDWALL AFTER CUTTING .0245±.010 [.622±.25] 4. .015[0.38] MAXIMUM CUT FLASH. LOOSE CUT FLASH MUST BE REMOVED.

UNLESS OTHERWISE SPECIFIED, DIMENSIONS ARE IN INCHES.

TOLERANCES ARE: DECIMALS **ANGLES**

.XX: ±.01[.3] .XXX: ±.005[.13] .XXXX: ±.0020[.051]

PROPRIETARY NOTE THIS DOCUMENT CONTAINS CONFIDENTIAL AND PROPRIETARY INFORMATION AND ALL DESIGN,

MANUFACTURING, REPRODUCTION, USE, PATENT RIGHTS
AND SALES RIGHTS ARE EXPRESSLY RESERVED BY SAMTEC, INC. THIS DOCUMENT SHALL NOT BE DISCLOSED, IN WHOLE OR PART, TO ANY UNAUTHORIZED PERSON OR ENTITY NOR REPRODUCED, TRANSFERRED OR INCORPORATED IN ANY OTHER PROJECT IN ANY MANNER WITHOUT THE EXPRESS

SHEET SCALE: 3:1

DO NOT SCALE DRAWING

INSULATOR: LCP, UL 94 V-O, COLOR BLACK

50% REGRIND TERMINAL: BeCu, 1/2 HARD, AGE HARDENED



520 PARK EAST BLVD, NEW ALBANY, IN 47150 PHONE: 812-944-6733 FA e-Mail info@SAMTEC.com FAX: 812-948-5047

.050 .050 EDGE MOUNT SOCKET STRIP DUAL ROW ASSEMBLY

MNT-1XX-XX-X

BY: KOLB

2-20-89

SHEET 1 OF 1

F:\DWG\MISC\MKTG\MNT-1XX-XX-X-MKT.SLDDRW