# imall

Chipsmall Limited consists of a professional team with an average of over 10 year of expertise in the distribution of electronic components. Based in Hongkong, we have already established firm and mutual-benefit business relationships with customers from, Europe, America and south Asia, supplying obsolete and hard-to-find components to meet their specific needs.

With the principle of "Quality Parts, Customers Priority, Honest Operation, and Considerate Service", our business mainly focus on the distribution of electronic components. Line cards we deal with include Microchip, ALPS, ROHM, Xilinx, Pulse, ON, Everlight and Freescale. Main products comprise IC, Modules, Potentiometer, IC Socket, Relay, Connector. Our parts cover such applications as commercial, industrial, and automotives areas.

We are looking forward to setting up business relationship with you and hope to provide you with the best service and solution. Let us make a better world for our industry!



# Contact us

Tel: +86-755-8981 8866 Fax: +86-755-8427 6832 Email & Skype: info@chipsmall.com Web: www.chipsmall.com Address: A1208, Overseas Decoration Building, #122 Zhenhua RD., Futian, Shenzhen, China



# **MP725 Surface Mount Power Film Resistors**

# D-Pak Style Surface Mount Power Package including Metal Tab - 0.020 ohm to 1.00 Kohm

Use your thermal design experience with power semiconductors in D-Pak style power packages. This experience will help you get the most out of this unique family of surface mount power resistors. The thermal design issues are the same where power handling capability is based on the case temperature which is maintained in your design.

MP725 Surface Mount Power Film Resistors introduce our proven Micronox<sup>®</sup> resistance film system in the widely accepted D-Pak style surface mount power package. The non-inductive design makes this resistor ideal in high frequency communications, power switching circuits, and snubbers.

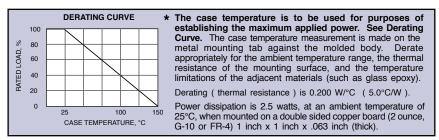
The special performance features of our patented MP725 Surface Mount Power Film Resistors include:

• D-Pak style power package for surface mount applications.

• Metal tab assists in post surface mount soldering inspection.

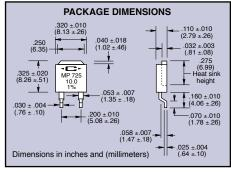
- Resistance values to 0.020 ohm for current sense applications.
- Non-Inductive Design.
- Up to 25 Watt power rating at +25°C case temperature.
- · Resistor element is electrically isolated from the metal heat sink tab.

Model No.	Power Rating	Dielect. Strength V <sub>RMS</sub> AC	Max. Voltage	Resis Min.	tance Max.	Terminal
MP725	25 Watts *	1,500	200	0.020 Ω	1.00K	Solderable



## Standard Resistance Values:

0.020 Ω	0.25 Ω	3.00 Ω	25.0 Ω	<b>150</b> Ω
0.025 Ω	0.30 Ω	3.30 Ω	27.0 Ω	200 Ω
0.030 Ω	0.33 Ω	4.00 Ω	30.0 Ω	250 Ω
0.033 Ω	0.40 Ω	5.00 Ω	33.0 Ω	300 Ω
0.040 Ω	0.50 Ω	7.50 Ω	40.0 Ω	330 Ω
0.050 Ω	0.75 Ω	8.00 Ω	47.0 Ω	400 Ω
0.075 Ω	1.00 Ω	10.0 Ω	50.0 Ω	470 Ω
0.10 Ω	1.50 Ω	12.0 Ω	56.0 Ω	500 Ω
0.15 Ω	2.00 Ω	15.0 Ω	75.0 Ω	560 Ω
0.20 Ω	2.50 Ω	20.0 Ω	<b>100</b> Ω	750 Ω
			120 Ω	1.00 K



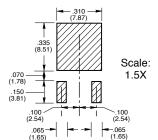
Certain products shown in this catalog are covered by one or more patents, there are also patents pending.

Applications Engineering 17271 North Umpqua Hwy. Roseburg, Oregon 97470-9422 Phone: (541) 496-0700 Fax: (541) 496-0408 Custom resistance values can be manufactured for high quantity applications. Please contact Caddock Applications Engineering.

#### Measurement Note:

For the specifications, resistance measurement shall be made at the foot of surface mount formed terminal.


#### FOOTPRINT FOR SOLDERABLE CONTACT AREA



**Soldering Note:** During surface mount soldering the soldering temperature profile must not cause the metal tab of this device to exceed 220°C.

e-mail: caddock@caddock.com • web: www.caddock.com

For Caddock Distributors listed by country see caddock.com/contact/dist.html



### Specifications:

**Resistance Tolerance:**  $\pm 1\%$  for  $0.050\Omega$  up to  $1.00K\Omega$ ,  $\pm 5\%$  for  $0.020\Omega$  up to  $0.049\Omega$  (5% and 20% are available for most resistance values).

#### **Temperature Coefficient:**

TC referenced to +25°C,  $\Delta$ R taken at +150°C 0.50 ohm and above, -20 to +80 ppm/°C 0.050 ohm to 0.49 ohm, 0 to +200 ppm/°C 0.020 ohm to 0.049 ohm, 0 to +300 ppm/°C

Thermal Shock: Mil-Std-202, Method 107, Cond. F,  $\Delta R \pm (0.5 \text{ percent} + 0.0005 \text{ ohm}) \text{ max}.$ 

**Momentary Overload:** 1.5 times rated power with applied voltage not to exceed 1.5 times maximum continuous operating voltage for 5 seconds,  $\Delta R \pm (0.5 \text{ percent} + 0.0005 \text{ ohm}) \text{ max}.$ 

**Load Life:** 2,000 hours at rated power,  $\Delta R \pm (1.0 \text{ percent} + 0.0005 \text{ ohm})$ . Power rating dependent upon case temperature. See derating curve.

**Moisture Resistance:** Mil-Std-202, Method 106,  $\Delta R \pm (0.5 \text{ percent} + 0.0005 \text{ ohm}) \text{ max}.$ 

**Shock:** 100G, Mil-Std-202, Method 213, Cond. I,  $\Delta R \pm (0.4 \text{ percent} + 0.0005 \text{ ohm}) \text{ max}.$ 

Vibration, High Frequency: Mil-Std-202, Method 204, Cond. D,  $\Delta R \pm (0.4 \text{ percent} + 0.0005 \text{ ohm}) \text{ max}.$ 

**Terminal Strength:** Mil-Std-202, Method 211, Cond. A (Pull Test) 5 lbs.,  $\Delta R \pm (0.2 \text{ percent} + 0.0005 \text{ ohm})$  max.

**Insulation Resistance:** 10,000 Megohms min. The resistor is electrically isolated from the metal tab.

**DWV:** The dielectric strength rating of 1500  $V_{rms}AC$  is based upon connections made between terminals shorted and either the metal surface the part is mounted to or a metal clip in contact with the top surface of the part.

#### Packaging Note:

ELECTRONICS. INC

Quantities of 250 pieces or greater will be supplied in tape and reel packaging. The full reel quantity is 1250 pieces.

## Ordering Information:



Sales and Corporate Office 1717 Chicago Avenue Riverside, California 92507-2364 Phone: (951) 788-1700 Fax: (951) 369-1151

© 2004 Caddock Electronics, Inc.