

Chipsmall Limited consists of a professional team with an average of over 10 year of expertise in the distribution of electronic components. Based in Hongkong, we have already established firm and mutual-benefit business relationships with customers from, Europe, America and south Asia, supplying obsolete and hard-to-find components to meet their specific needs.

With the principle of "Quality Parts, Customers Priority, Honest Operation, and Considerate Service", our business mainly focus on the distribution of electronic components. Line cards we deal with include Microchip, ALPS, ROHM, Xilinx, Pulse, ON, Everlight and Freescale. Main products comprise IC, Modules, Potentiometer, IC Socket, Relay, Connector. Our parts cover such applications as commercial, industrial, and automotives areas.

We are looking forward to setting up business relationship with you and hope to provide you with the best service and solution. Let us make a better world for our industry!



# Contact us

Tel: +86-755-8981 8866 Fax: +86-755-8427 6832

Email & Skype: info@chipsmall.com Web: www.chipsmall.com

Address: A1208, Overseas Decoration Building, #122 Zhenhua RD., Futian, Shenzhen, China







# **Large-Current Power Inductors MPLC**



#### **Overview**

The KEMET MPLC metal composite inductors offer large inductance values for use in DC to DC switching power supplies. These inductors offer superior permeability when compared to technologies based on ferrite cores. The round wire design allows for higher inductance compared to other wire designs.

## **Applications**

- · Switching DC-DC power supplies
- · Notebook computers
- Tablets
- · Embedded computer systems
- HDTVs
- · DVD and BluRay players





# **Part Number System**

MPLC	0730	L	1R0
Series	Size Code	Inductor	Inductance Code µH
MPLC	0730 1040		R = decimal point Example: 1R0 = 1.0 μH

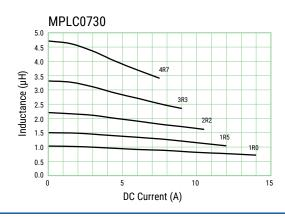


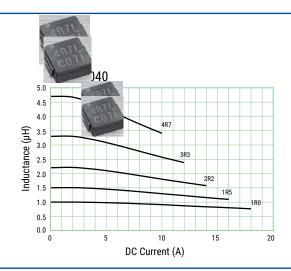
## **Table 1 - Ratings & Part Number Reference**

Part Number	Inductance (µH)	Inductance	DC Resistance	Rated Current (A)		
Part Number	at 100 kHz	Tolerance	(mΩ) Maximum	Irms <sup>1</sup> (Ref.)	Isat² (Ref.)	
MPLC0730L1R0	1.0	±20%	9.0	10.6	11.0	
MPLC0730L1R5	1.5	±20%	15.0	8.6	8.8	
MPLC0730L2R2	2.2	±20%	19.0	7.3	8.2	
MPLC0730L3R3	3.3	±20%	30.0	5.7	6.5	
MPLC0730L4R7	4.7	±20%	41.0	5.0	5.6	
MPLC1040L1R0	1.0	±20%	5.5	14.3	16.2	
MPLC1040L1R5	1.5	±20%	7.0	12.4	12.7	
MPLC1040L2R2	2.2	±20%	10.0	10.5	11.0	
MPLC1040L3R3	3.3	±20%	14.0	8.8	9.3	
MPLC1040L4R7	4.7	±20%	19.0	8.0	8.0	

<sup>&</sup>lt;sup>1</sup> T = 40 K rise at rated current.

# **DC-Superposed Characteristics**





## **Dimensions**

Part Number	Dimensions (mm)	Land Pattern
MPLC0730	7.7 Maximum  7.8 Maximum  7.9 Maximum  7.1 Maximum  7.1 Maximum  7.1 Maximum  7.2 Maximum  7.3 Maximum  7.4 Maximum  7.5 Maximum  7.7 Maximum  7.7 Maximum  7.8 Maximum  7.8 Maximum  7.9 Maximum  7.0 M	20 + 20 + 20 +
MPLC1040	11.5 Maximum  12.5 Maximum  4.0 Maximum  (2.1)	3.8 6.0 3.8

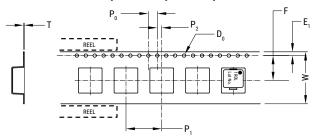
Operating temperature range: -20°C to +120°C (Include self temperature rise)

<sup>&</sup>lt;sup>2</sup> Inductance drop 20% at rated current.



# **Taping Specification**

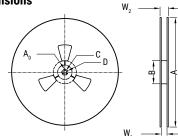
#### Dimensions of indented square hole plastic tape



Case	Reel		Dimensions (mm)							
Size Quar	Quantity		W	F	E,	P <sub>1</sub>	P <sub>2</sub>	P <sub>0</sub>	øD <sub>0</sub>	Т
MPLC0730 1,00	1 000	Tolerance	±0.3	±0.1	±0.1	±0.1	±0.1	±0.1	±0.05	±0.05
	1,000	Nominal	16.0	7.5	1.75	12.0	2.0	4.0	1.55	0.4
MPLC1040	EOO	Tolerance	±0.3	±0.1	±0.1	±0.1	±0.1	±0.1	±0.05	±0.05
	500	Nominal	24.0	11.5	1.75	16.0	2.0	4.0	1.55	0.4

# **Reel Specifications**





Case		Dimensions (mm)								
Size		A	В	C	D	A <sub>0</sub>	r	W <sub>1</sub>	W <sub>2</sub>	
MPLC0730	Tolerance	±5.0	±5.0	±0.5	±0.8	±0.5		±1.0	±1.0	
	Nominal	ø330	ø80	ø13.0	ø21.0	2.0	R1.0	17.5	21.5	
MPLC1040	Tolerance	±2.0	±1.0	±0.5	±0.8	±0.5		±2.0	±3.0	
	Nominal	ø330	ø80	ø13.5	ø21.0	2.0	R1.0	24.4	30.4	



### **Handling Precautions**

Inductors should be stored in normal working environments. While the inductors themselves are quite robust in other environments, solderability will be degraded by exposure to high temperatures, high humidity, corrosive atmospheres, and long term storage.

KEMET recommends that maximum storage temperature not exceed 40°C and maximum storage humidity not exceed 70% relative humidity. Atmospheres should be free of chlorine and sulfur bearing compounds. Temperature fluctuations should be minimized to avoid condensation on the parts. For optimized solderability, inductors' stock should be used promptly, preferably within six months of receipt.

### **Export Control**

#### For customers in Japan

For products which are controlled items subject to the "Foreign Exchange and Foreign Trade Law" of Japan, the export license specified by the law is required for export.

#### For customers outside Japan

Inductors should not be used or sold for use in the development, production, stockpiling or utilization of any conventional weapons or mass-destruction weapons (nuclear, chemical, biological weapons or missiles), or any other weapons.



## **KEMET Electronics Corporation Sales Offices**

For a complete list of our global sales offices, please visit www.kemet.com/sales.

#### **Disclaimer**

All product specifications, statements, information and data (collectively, the "Information") in this datasheet are subject to change. The customer is responsible for checking and verifying the extent to which the Information contained in this publication is applicable to an order at the time the order is placed.

All Information given herein is believed to be accurate and reliable, but it is presented without guarantee, warranty, or responsibility of any kind, expressed or implied.

Statements of suitability for certain applications are based on KEMET Electronics Corporation's ("KEMET") knowledge of typical operating conditions for such applications, but are not intended to constitute – and KEMET specifically disclaims – any warranty concerning suitability for a specific customer application or use. The Information is intended for use only by customers who have the requisite experience and capability to determine the correct products for their application. Any technical advice inferred from this Information or otherwise provided by KEMET with reference to the use of KEMET's products is given gratis, and KEMET assumes no obligation or liability for the advice given or results obtained.

Although KEMET designs and manufactures its products to the most stringent quality and safety standards, given the current state of the art, isolated component failures may still occur. Accordingly, customer applications which require a high degree of reliability or safety should employ suitable designs or other safeguards (such as installation of protective circuitry or redundancies) in order to ensure that the failure of an electrical component does not result in a risk of personal injury or property damage.

Although all product-related warnings, cautions and notes must be observed, the customer should not assume that all safety measures are indicted or that other measures may not be required.