imall

Chipsmall Limited consists of a professional team with an average of over 10 year of expertise in the distribution of electronic components. Based in Hongkong, we have already established firm and mutual-benefit business relationships with customers from, Europe, America and south Asia, supplying obsolete and hard-to-find components to meet their specific needs.

With the principle of "Quality Parts, Customers Priority, Honest Operation, and Considerate Service", our business mainly focus on the distribution of electronic components. Line cards we deal with include Microchip, ALPS, ROHM, Xilinx, Pulse, ON, Everlight and Freescale. Main products comprise IC, Modules, Potentiometer, IC Socket, Relay, Connector. Our parts cover such applications as commercial, industrial, and automotives areas.

We are looking forward to setting up business relationship with you and hope to provide you with the best service and solution. Let us make a better world for our industry!



Contact us

Tel: +86-755-8981 8866 Fax: +86-755-8427 6832 Email & Skype: info@chipsmall.com Web: www.chipsmall.com Address: A1208, Overseas Decoration Building, #122 Zhenhua RD., Futian, Shenzhen, China





Freescale Semiconductor Data Sheet: Technical Data Pressure MPX5700 Rev 10, 10/2012

Integrated Silicon Pressure Sensor On-Chip Signal Conditioned, Temperature Compensated and Calibrated

The MPX5700 series piezoresistive transducer is a state-of-the-art monolithic silicon pressure sensor designed for a wide range of applications, but particularly those employing a microcontroller or microprocessor with A/D inputs. This patented, single element transducer combines advanced micromachining techniques, thin-film metallization, and bipolar processing to provide an accurate, high level analog output signal that is proportional to the applied pressure.

Features

- 2.5% Maximum Error over 0° to 85°C
- · Ideally Suited for Microprocessor or Microcontroller-Based Systems
- · Available in Absolute, Differential and Gauge Configurations
- Patented Silicon Shear Stress Strain Gauge
- Durable Epoxy Unibody Element

MPX5700 Series

0 to 700 kPa (0 to 101.5 psi) 15 to 700 kPa (2.18 to 101.5 psi) 0.2 to 4.7 V Output

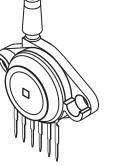
	ORDERING INFORMATION							
Device Name	Case	# of Ports		Pressure Type			Device	
	No.	None	Single	Dual	Gauge	Differential	Absolute	Name
Unibody Package (MPX5	700 Series)							
MPX5700A	867	•					•	MPX5700A
MPX5700AP	867B		•				•	MPX5700AP
MPX5700AS	867E		•				•	MPX5700A
MPX5700ASX	867F		•				•	MPX5700A
MPX5700D	867	•				•		MPX5700D
MPX5700DP	867C			•		•		MPX5700DP
MPX5700GP	867B		•		•			MPX5700GP
MPX5700GP1 ⁽¹⁾	867B		•		•			MPX5700GP
MPX5700GS	867E		•		•			MPX5700D

1. MPX5700GP1 has 90 degree lead form.

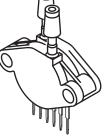
UNIBODY PACKAGES



MPX5700A/D CASE 867-08



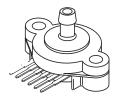
MPX5700AP/GP/GP1 CASE 867B-04



MPX5700DP CASE 867C-05



MPX5700AS/GS CASE 867E-03



MPX5700ASX CASE 867F-03

© 2007-2009, 2012 Freescale Semiconductor, Inc. All rights reserved.





Operating Characteristics

Table 1. Operating Characteristics ($V_S = 5.0 \text{ Vdc}$, $T_A = 25^{\circ}\text{C}$ unless otherwise noted, P1 > P2. Decoupling circuit shown in required to meet electrical specifications.)

Characteristi	C	Symbol	Min	Тур	Max	Unit
Pressure Range ⁽¹⁾	Gauge, Differential: MPX5700D Absolute: MPX5700A	P _{OP}	0 15		700 700	kPa
Supply Voltage ⁽²⁾		V _S	4.75	5.0	5.25	Vdc
Supply Current		۱ ₀	_	7.0	10	mAdc
Zero Pressure Offset ⁽³⁾	Gauge, Differential (0 to 85°C) Absolute (0 to 85°C)	V _{off}	0.088 0.184	0.2	0.313 0.409	Vdc
Full Scale Output ⁽⁴⁾	(0 to 85°C)	V _{FSO}	4.587	4.7	4.813	Vdc
Full Scale Span ⁽⁵⁾	(0 to 85°C)	V _{FSS}	_	4.5	—	Vdc
Accuracy ⁽⁶⁾	(0 to 85°C)	_	_		±2.5	%V _{FSS}
Sensitivity		V/P	_	6.4	—	mV/kPa
Response Time ⁽⁷⁾		t _R	_	1.0	—	ms
Output Source Current at Full Scale Output		I _{O+}	_	0.1	—	mAdc
Warm-Up Time ⁽⁸⁾				20		ms

1. 1.0 kPa (kiloPascal) equals 0.145 psi.

2. Device is ratiometric within this specified excitation range.

3. Offset (V_{off}) is defined as the output voltage at the minimum rated pressure.

- 4. Full Scale Output (V_{FSO}) is defined as the output voltage at the maximum or full rated pressure.
- 5. Full Scale Span (V_{FSS}) is defined as the algebraic difference between the output voltage at full rated pressure and the output voltage at the minimum rated pressure.
- 6. Accuracy (error budget) consists of the following:

Linearity: Output deviation from a straight line relationship with pressure over the specified pressure range.

Temperature Hysteresis: Output deviation at any temperature within the operating temperature range, after the temperature is cycled to and from the minimum or maximum operating temperature points, with zero differential pressure applied.

Pressure Hysteresis: Output deviation at any pressure within the specified range, when this pressure is cycled to and from the minimum or maximum rated pressure, at 25°C.

TcSpan: Output deviation over the temperature range of 0° to 85°C, relative to 25°C.

TcOffset: Output deviation with minimum rated pressure applied, over the temperature range of 0° to 85°C, relative to 25°C.

Variation from Nominal: The variation from nominal values, for Offset or Full Scale Span, as a percent of V_{FSS}, at 25°C.

- 7. Response Time is defined as the time for the incremental change in the output to go from 10% to 90% of its final value when subjected to a specified step change in pressure.
- 8. Warm-up Time is defined as the time required for the device to meet the specified output voltage after the pressure has been stabilized.



Maximum Ratings

Table 2. Maximum Ratings⁽¹⁾

Parametrics	Symbol	Value	Unit
Maximum Pressure ⁽²⁾ (P2 \leq 1 Atmosphere)	P1 _{max}	2800	kPa
Storage Temperature	T _{stg}	-40 to +125	°C
Operating Temperature	Τ _Α	-40 to +125	°C

1. Maximum Ratings apply to Case 867 only. Extended exposure at the specified limits may cause permanent damage or degradation to the device.

2. This sensor is designed for applications where P1 is always greater than, or equal to P2. P2 maximum is 500 kPa.

Figure 1 shows a block diagram of the internal circuitry integrated on a pressure sensor chip.

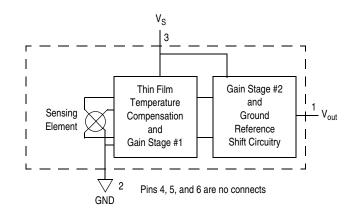


Figure 1. Fully Integrated Pressure Sensor Schematic



On-chip Temperature Compensation and Calibration

Figure 3. illustrates both the Differential/Gauge and the Absolute Sensing Chip in the basic chip carrier (Case 867). A fluorosilicone gel isolates the die surface and wire bonds from the environment, while allowing the pressure signal to be transmitted to the sensor diaphragm. (For use of the MPX5700D in a high-pressure cyclic application, consult the factory.)

The MPX5700 series pressure sensor operating characteristics, and internal reliability and qualification tests are based on use of dry air as the pressure media. Media, other than dry air, may have adverse effects on sensor performance and long-term reliability. Contact the factory for information regarding media compatibility in your application.

Figure 2. shows the sensor output signal relative to pressure input. Typical, minimum, and maximum output curves are shown for operation over a temperature range of 0° to 85° C using the decoupling circuit shown in . The output will saturate outside of the specified pressure range.

shows the recommended decoupling circuit for interfacing the output of the integrated sensor to the A/D input of a microprocessor or microcontroller. Proper decoupling of the power supply is recommended.

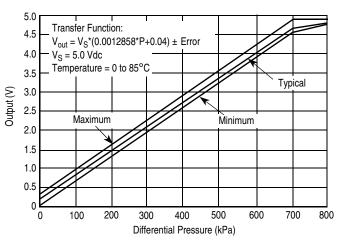
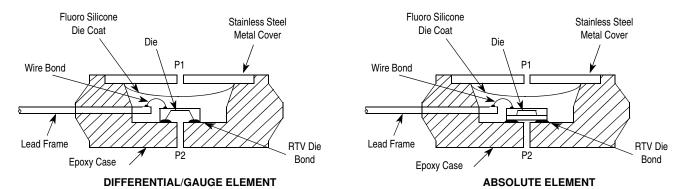



Figure 2. Output vs. Pressure Differential





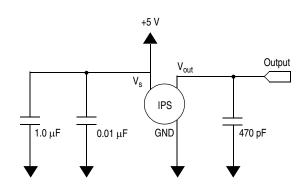


Figure 4. Recommended Power Supply Decoupling and Output Filtering (For additional output filtering, please refer to Application Note AN1646)



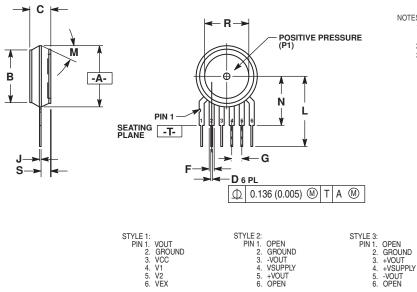
PRESSURE (P1)/VACUUM (P2) SIDE IDENTIFICATION TABLE

Freescale designates the two sides of the pressure sensor as the Pressure (P1) side and the Vacuum (P2) side. The Pressure (P1) side is the side containing fluorosilicone gel which protects the die from harsh media. The Freescale MPX pressure sensor is designed to operate with positive differential pressure applied, P1 > P2.

The Pressure (P1) side may be identified by using the following table.

Part Number	Case Type	Pressure (P1) Side Identifier
MPX5700A/D	867	Stainless Steel Cap
MPX5700DP	867C	Side with Part Marking
MPX5700GP/AP	867B	Side with Port Attached
MPX5700GS/AS	867E	Side with Port Attached
MPX5700ASX	867F	Side with Port Attached





NOTES:

DIMENSIONING AND TOLERANCING PER ANSI Y14.5M, 1982.

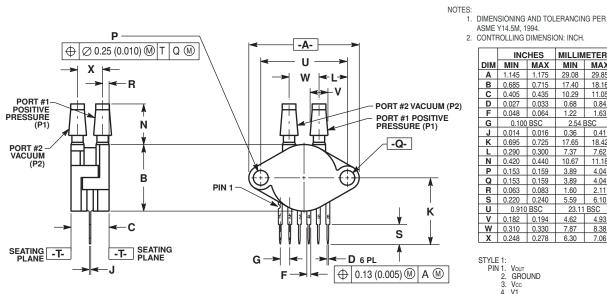
2. CONTROLLING DIMENSION: INCH.

DIMENSION -A- IS INCLUSIVE OF THE MOLD STOP RING, MOLD STOP RING NOT TO EXCEED

16.00 (0.630).

	INC	HES	MILLIM	ETERS
DIM	MIN	MAX	MIN	MAX
Α	0.595	0.630	15.11	16.00
В	0.514	0.534	13.06	13.56
С	0.200	0.220	5.08	5.59
D	0.027	0.033	0.68	0.84
F	0.048	0.064	1.22	1.63
G	0.100 BSC		2.54 BSC	
J	0.014	0.016	0.36	0.40
L	0.695	0.725	17.65	18.42
Μ	30° 1	MON	30° N	MOM
Ν	0.475	0.495	12.07	12.57
R	0.430	0.450	10.92	11.43
S	0.090	0.105	2.29	2.66

CASE 867-08 ISSUE N BASIC ELEMENT

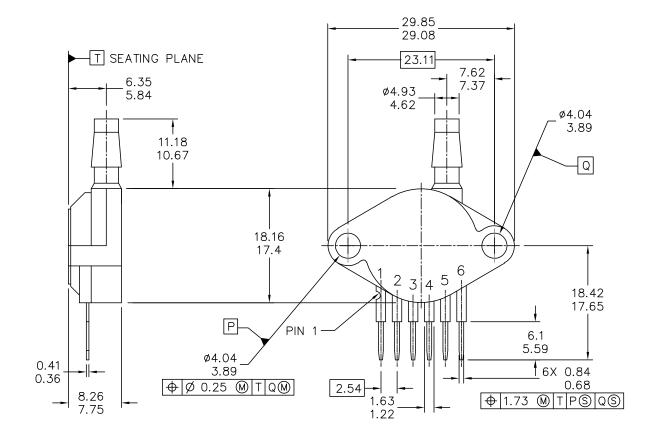


	INC	HES	MILLIN	IETERS	
DIM	MIN	MAX	MIN	MAX	
Α	1.145	1.175	29.08	29.85	
в	0.685	0.715	17.40	18.16	
c	0.405	0.435	10.29	11.05	
D	0.027	0.033	0.68	0.84	
F	0.048	0.064	1.22	1.63	
G	0.100) BSC	2.54	BSC	
ſ	0.014	0.016	0.36	0.41	
κ	0.695	0.725	17.65	18.42	
Г	0.290	0.300	7.37	7.62	
Ν	0.420	0.440	10.67	11.18	
Ρ	0.153	0.159	3.89	4.04	
Ø	0.153	0.159	3.89	4.04	
R	0.063	0.083	1.60	2.11	
S	0.220	0.240	5.59	6.10	
U	0.910) BSC	23.11	BSC	
V	0.182	0.194	4.62	4.93	
W	0.310	0.330	7.87	8.38	
Х	0.248	0.278	6.30	7.06	

STYLE 1: PIN 1. Vout 2. GROUND 3. Vcc 4. V1 5. V2 6. Vex

CASE 867C-05 ISSUE F PRESSURE AND VACUUM SIDES PORTED (DP)





G FREESCALE SEMICONDUCTOR, INC. ALL RIGHTS RESERVED.	MECHANICA	L OUTLINE	PRINT VERSION NO	IT TO SCALE
TITLE:	DOCUMENT NE	1: 98ASB42796B	RE∨∶G	
SENSOR, 6 LEAD UNIBO	CASE NUMBER	2: 867B-04	28 JUL 2005	
AP & GP 01ASB09087B		STANDARD: NE	IN-JEDEC	

PAGE 1 OF 2

CASE 867B-04 ISSUE G PRESSURE SIDE PORTED (AP, GP)

R

MPX5700



NOTES:

- 1. DIMENSIONS ARE IN MILLIMETERS.
- 2. DIMENSIONS AND TOLERANCES PER ASME Y14.5M-1994.
- 3. 867B-01 THRU -3 OBSOLETE, NEW STANDARD 867B-04.

STYLE 1:

PIN	1:	V OUT
	2:	GROUND
	3:	VCC
	4:	V1
	5:	V2
	6:	V EX

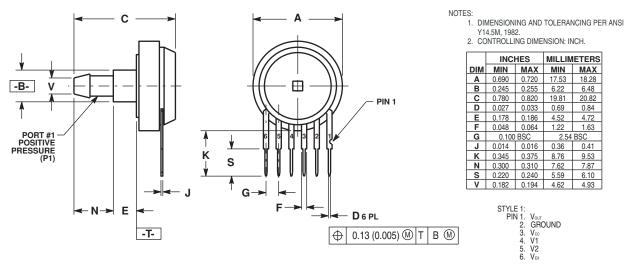
© FREESCALE SEMICONDUCTOR, INC. ALL RIGHTS RESERVED.		LOUTLINE	PRINT VERSION NO	T TO SCALE
TITLE:	DOCUMENT NO: 98ASB42796B REV: G			
SENSOR, 6 LEAD UNIBO	CASE NUMBER: 867B-04 28 JUL 20			
AP & GP 01ASB09	STANDARD: NO	DN-JEDEC		

PAGE 2 OF 2

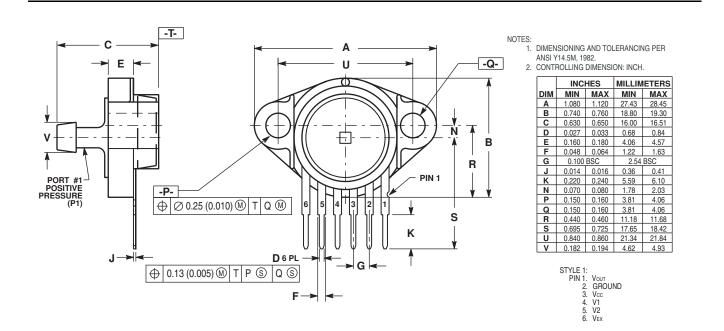
CASE 867B-04 ISSUE G PRESSURE SIDE PORTED (AP, GP)

MPX5700





CASE 867E-03 ISSUE D PRESSURE SIDE PORTED (AS, GS)



CASE 867F-03 ISSUE D PRESSURE SIDE AXIAL PORT (ASX)



Table 3. Revision History

Revision number	Revision date	Description of changes
10	10/2012	 On page 1, added a table note to the Ordering Information table indicating that the device MPX5700GP1 has 90 degree lead form.



How to Reach Us:

Home Page: freescale.com

Web Support: freescale.com/support Information in this document is provided solely to enable system and software implementers to use Freescale products. There are no express or implied copyright licenses granted hereunder to design or fabricate any integrated circuits based on the information in this document.

Freescale reserves the right to make changes without further notice to any products herein. Freescale makes no warranty, representation, or guarantee regarding the suitability of its products for any particular purpose, nor does Freescale assume any liability arising out of the application or use of any product or circuit, and specifically disclaims any and all liability, including without limitation consequential or incidental damages. "Typical" parameters that may be provided in Freescale data sheets and/or specifications can and do vary in different applications, and actual performance may vary over time. All operating parameters, including "typicals," must be validated for each customer application by customer's technical experts. Freescale does not convey any license under its patent rights nor the rights of others. Freescale sells products pursuant to standard terms and conditions of sale, which can be found at the following address: freescale.com/salestermsandconditions.

Freescale, the Freescale logo, Energy Efficient Solutions logo, are trademarks of Freescale Semiconductor, Inc., Reg. U.S. Pat. & Tm. Off. Xtrinsic is a trademark of Freescale Semiconductor, Inc. All other product or service names are the property of their respective owners.

© 2012 Freescale Semiconductor, Inc.

