

Chipsmall Limited consists of a professional team with an average of over 10 year of expertise in the distribution of electronic components. Based in Hongkong, we have already established firm and mutual-benefit business relationships with customers from, Europe, America and south Asia, supplying obsolete and hard-to-find components to meet their specific needs.

With the principle of "Quality Parts, Customers Priority, Honest Operation, and Considerate Service", our business mainly focus on the distribution of electronic components. Line cards we deal with include Microchip, ALPS, ROHM, Xilinx, Pulse, ON, Everlight and Freescale. Main products comprise IC, Modules, Potentiometer, IC Socket, Relay, Connector. Our parts cover such applications as commercial, industrial, and automotives areas.

We are looking forward to setting up business relationship with you and hope to provide you with the best service and solution. Let us make a better world for our industry!



Contact us

Tel: +86-755-8981 8866 Fax: +86-755-8427 6832

Email & Skype: info@chipsmall.com Web: www.chipsmall.com

Address: A1208, Overseas Decoration Building, #122 Zhenhua RD., Futian, Shenzhen, China







Micro-Miniature Interface Connectors For Power Supply/Signaling

MQ172 Series





1. Ultra Miniature/Low Profile SMT Design

With dimensions of $3.9 \text{mm}(H) \times 6.4 \text{mm}$ (W) x 6mm (D) for the 3 contact type, this series is ideal for today's miniature, lightweight electronic products.

2. Automatic Mounting:

SMT receptacles are packaged in embossed tape and reel for automatic pick and place installation.

3. Reliable contact:

The 2-point contact design and lead construction provide a contact which is resistant to vibration and shocks.

4. High current capacity:

Unique contact design ensures high current capacity (e.g., 3A for 3-position), small as it is.

5. Positive Locking

Use of a snap-lock system provides the sensation of locking at the time of insertion.

6. Wide variety of suitable cables:

A wide selection of cable types can be utilized since the plug is of the soldered wiring type.


Additionally, the plug case and cord bushing are integrated into a one piece body, allowing for easy assembly by simply pressing the case into place after the harness work.

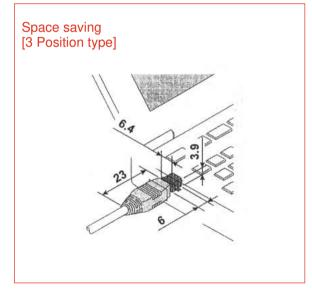
6. Keys for preventing incorrect insertion:

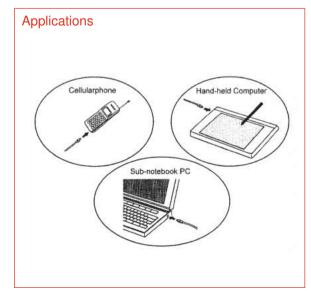
Both 3 and 4-contact types have keys to prevent incorrect insertion.

■Applications

Portable remote terminals, portable telephones, PHS(personal handy phone system), Notebook PCs, Electronic measuring instruments, etc.







■Product Specifications

RATINGS

Rated Current: 3A (Note.1)

Rated Voltage: DC 30V or less

AC 40V or less

DESCRIPTION	SPECIFICATIONS		REQUIREMENTS
1. Insulation resistance	1000MΩ or more	Should be measured at DC 100V.	
2. Voltage resistance	No flashover/dielectric Breakdown	Should be powered at AC 250V for 1 minute.	
3. Contact resistance	30mΩ or less	Measured at 10mA.	
4. Vibration	No instantaneous electric	10~55Hz, one-sided amplitude 0.75mm, 3	
resistance	Disconnection of 1µsec or more	directions for 2 hours, respectively	
5. Humidity	Contact resistance: 50mΩ or less	Leave under the condition of 40±2°C in temperature	
resistance	Insulation resistance: $10M\Omega$ or more	and of 90-95% in humidity for 96 hours.	
6. Temperature cycle	Contact resistance: 50mΩ or less	(-55°C: 30 minutes→15-35°C:max. 5 minutes→85°C:	
	Insulation resistance: 1000MΩ or more	30 minutes	→ 15-35°C:max. 5 minutes) 5 cycles
7. Plugging/ unplugging life	Contact resistance: 50mΩ or less	5,000 times	
8. Heat resistance of	No fusion of resin section affecting performance	SMT type	reflow: at recommended temp. profile
soldering		manual soldering	Temperature of soldering iron:
		(receptacle and	350℃3 sec.
		plug)	

(Note.1) For 4-contact type, rated current is 2A, or 3A for optional 2 terminals and 0.5A for other 2 terminals.

(Note.2) Above-stated specifications are typical of this series. For respective formal contract, please refer to "Delivery Specifications".

■Material Quality

Parts	Material	Processing	Remarks
Dielectric	Synthetic resin	Black color	UL94V-0
Terminal	Phosphor	Engagement areaGold plating of 0.2µm	
	bronze	Lead sectionSolder-plating	
Cover case(plug)	Synthetic resin	Black color	UL94V-0
Metal fittings(receptacle)	Stainless steel		
Lock case(plug)	Stainless steel		

■Ordering information

ORECEPTACLE

 $\frac{MQ172}{0} \frac{X}{2} - \frac{4}{6} \frac{P}{4} \frac{A}{6} \frac{(66)}{6}$

●PLUG

 $\frac{MQ172}{0} \frac{X}{2} - \frac{4}{6} \frac{S}{4} \frac{A}{6} - \frac{CV}{6} \frac{(50)}{8}$

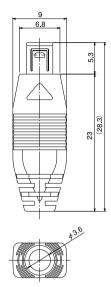
■Plugs

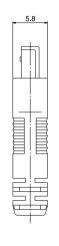
●3-Position type

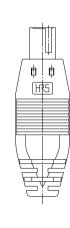


Parts No.	HRS No.	RoHS
MQ172-3SA-CV(50)	CL206-0951-7-50	YES

No.1 No.3 No.2



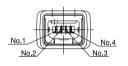


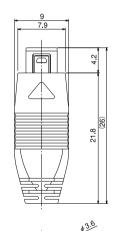


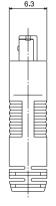
●4-Position type

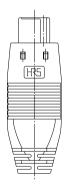


Parts No.	HRS No.	RoHS
MQ172X-4SA-CV(50)	CL206-2001-9-50	YES









■Harness Tool

Tool name	Parts No.	HRS No.	Parts name of adaptive plugs	Adaptive cable
Cable caulking jig	MQ172-3S/CK-MP	CL902-2069-4	MQ172-3SA-CV(50)	Outside diameter: \$\phi 3.5\$
	MQ172-4S/CK-MP	CL902-2070-3	MQ172X-4SA-CV(50)	AWG#24-#32

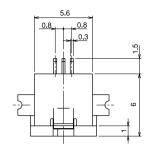
(Note.) As the crimp height after crimping depends on cable type, please consult factory about your designated cable.

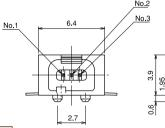


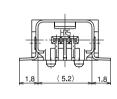
■Receptacles

●3-Position type







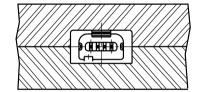


Parts No.	HRS No.	RoHS
MQ172-3PA-(**)	CL206-0950-4(**)	YES

** (55): tray-based packing
(66): embossed tape packing
(1 reel = 1,000 pcs.)

8.8

■Illustration Of Receptacle Set Installed

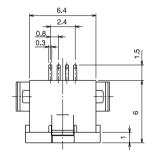


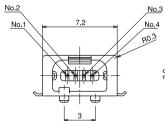
(Note.) For MQ172, mounting to circuit boards is SMT type.

For the purpose of more adequate fixing against external force, it is desirable to affix the entire set after setting as shown in the figure above.

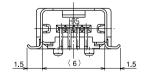
●4-Position type





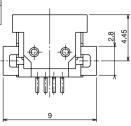


1 .	
39	
<u> </u>	
1 90	
0	φ 0.9 3.6
	3.6
	6/



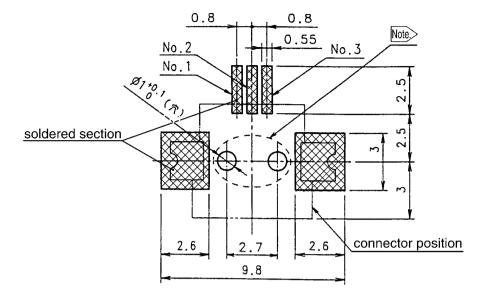
Parts No.	HRS No.	RoHS
MQ172X-4PA-(**)	CL206-2000-6(**)	YES

** (55): tray-based packing (66): embossed tape packing (1 reel = 1,000 pcs.)

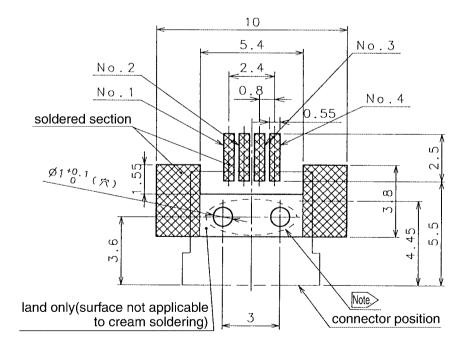


●Recommended Land Pattern Dimensions Diagram

●3-Position type



●4-Position type



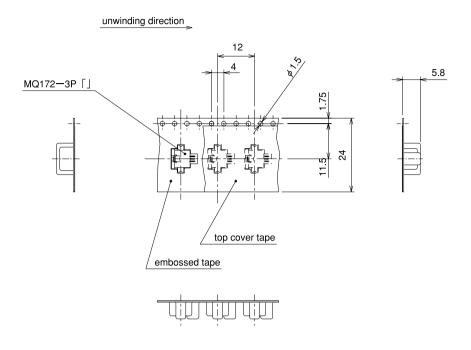
Note.) Mounting of this product to circuit boards is the SMT type.

To provide more adequate fixing, use of adhesive for board-installed area is recommended.



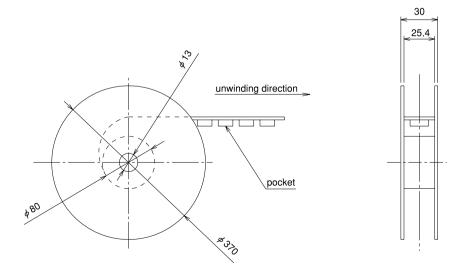
● Embossed Tape Carrier Dimensions Diagam(JIS-C-0806 dependent)

●Carrier Dimensions Diagram



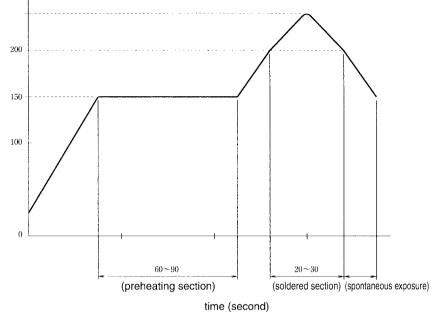
(Note.) The figure above provides the case of a 3 contact type, dimensions shown in such figure are the same as those of a 4 contact type.

● Reel Status Diagram



board surface temperature(°C)

●Recommended Temperature Profile



(soldering requirements)

●Board

Dimensions: 50X33X0.8(mm)

Material: glass epoxy

Cream soldering

Composition: Sn 96.5 / Ag 3.0 / Cu 0.5 Metal mask thickness: 0.15mm

●Reflow method

IR reflow

 Measurement spot of setting temperature Housing (mold) surface