# imall

Chipsmall Limited consists of a professional team with an average of over 10 year of expertise in the distribution of electronic components. Based in Hongkong, we have already established firm and mutual-benefit business relationships with customers from, Europe, America and south Asia, supplying obsolete and hard-to-find components to meet their specific needs.

With the principle of "Quality Parts, Customers Priority, Honest Operation, and Considerate Service", our business mainly focus on the distribution of electronic components. Line cards we deal with include Microchip, ALPS, ROHM, Xilinx, Pulse, ON, Everlight and Freescale. Main products comprise IC, Modules, Potentiometer, IC Socket, Relay, Connector. Our parts cover such applications as commercial, industrial, and automotives areas.

We are looking forward to setting up business relationship with you and hope to provide you with the best service and solution. Let us make a better world for our industry!



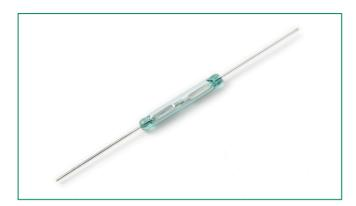
# Contact us

Tel: +86-755-8981 8866 Fax: +86-755-8427 6832 Email & Skype: info@chipsmall.com Web: www.chipsmall.com Address: A1208, Overseas Decoration Building, #122 Zhenhua RD., Futian, Shenzhen, China



# MRPR-20 20.3mm Miniature High Voltage and High Power Reed Switch





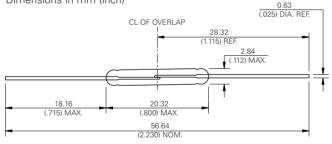
## **Agency Approvals**

Agency	Agency File Number	Ampere-Turns Range
c <b>PN</b> <sup>®</sup> us	E47258	17-43 AT

Note: Contact Littelfuse for specific agency approval ratings.

# **Dimensions**

Dimensions in mm (inch)



## **Electrical Ratings**

# Description

The MRPR-20 Reed Switch is a miniature, normally open switch with a 20.32mm long x 2.84mm diameter ( $0.800'' \times 0.112''$ ) glass envelope, capable of high voltage and power switching of 265Vac at 50VA. The MRPR-20 has high insulation resistance of  $10^{10}$  ohms minimum and contact resistance less than 100 milli-ohms.

#### **Features**

- Miniature normally open switch
- Capable of switching 265Vac or 1.5A at up to 50W/VA
- Minimum breakdown voltage 750Vdc

#### **Benefits**

 Hermetically sealed switch contacts are not affected by and have no effect on their external environment

# Applications

- Reed relays (suitable for switching
- global mains voltage)
- Limit switching

#### **Switch Type**

Contact Form	A (SPST-NO)
Materials	Body: Glass Leads: Tin-plated Ni-Fe wire

Note: SPST-NO = Single-pole, single-throw, normally open

Ŭ			
Contact Rating <sup>1</sup>		W/VA - max.	50
Voltage <sup>3</sup>	Switching <sup>2</sup> Breakdown <sup>4</sup>	Vdc - max. Vac - max. Vdc - min.	250 265 750
Current <sup>3</sup>	Switching <sup>2</sup> Carry	Adc - max. Aac - max. Adc - max.	1.5 1.1 3.0
Resistance	Contact, Initial Insulation	$\Omega$ - max. $\Omega$ - min.	0.100 10 <sup>10</sup>
Capacitance	Contact	pF - typ.	0.2
Temperature	Operating Storage <sup>5</sup>	°C ℃	-20 to +125 -65 to +125

Notes:

1. Contact rating - Product of the switching voltage and current should never exceed the wattage rating. Contact Littlefuse for additional load/life information.

2. When switching inductive and/or capacitive loads, the effects of transient voltages and/or currents should be considered. Refer to Application Notes AN108A and AN107 for details.

3. Electrical Load Life Expectancy - Contact Littelfuse with voltage, current values along with type of load.

4. Breakdown Voltage - per MIL-STD-202, Method 301.

5. Storage Temperature - Long time exposure at elevated temperature may degrade solderability of the leads.

• Available sensitivity range 17-43 AT

· Zero operating power required

· High voltage and power switching

for contact

Telecom line switching

with a miniature switch

Heavy Load Switching



# MRPR-20 20.3mm Miniature High Voltage and High Power Reed Switch

# **Product Characteristics**

Operating Characteristics					
Operate Time 1		0.75ms - max.			
Release Time <sup>1</sup>		0.3ms - max.			
Shock <sup>2</sup>	11ms 1/2 sine wave	100G - max.			
Vibration <sup>2</sup>	50-2000 Hertz	30G - max.			
Resonant Frequency		2.1kHz - typ.			
Magnetic Characteristics					
Pull-In Range <sup>3</sup>	Ampere Turns	17-43			
Rating Sensitivity <sup>4</sup>	Ampere Turns	22			
Test Coil		L4989			

Notes:

1. Operate (including bounce)/Release Time - per EIA/NARM RS-421-A, diode suppressed coil (Coil II).

2. Shock and Vibration - per EIA/NARM RS-421-A and MIL-STD-202.

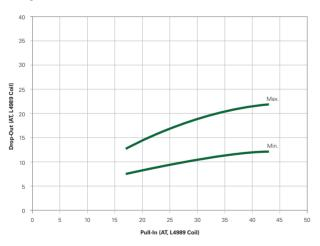
3. Pull-In Range - Contact Littelfuse for narrower AT ranges available.

4. Rating Sensitivity - The value at which contact ratings and operating characteristics are determined. Derating may be required below this value.

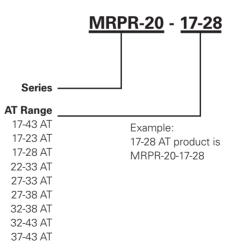
5. Custom modifications of forming and/or cutting of reed switches are available. Please contact Littelfuse.

## **Drop-Out vs. Pull-In Chart**

#### **Part Numbering System**



Note: Chart represents the range of Drop-Out, min to max for a given Pull-In value.



Note: These AT values are the before-modification values of the bare reed switch.

## Packaging

Packaging Option	Packaging Specification	Quantity	Quantity & Packaging Code	Taping Width
Bulk	Bulk	1000	N/A	N/A