

Chipsmall Limited consists of a professional team with an average of over 10 year of expertise in the distribution of electronic components. Based in Hongkong, we have already established firm and mutual-benefit business relationships with customers from, Europe, America and south Asia, supplying obsolete and hard-to-find components to meet their specific needs.

With the principle of "Quality Parts, Customers Priority, Honest Operation, and Considerate Service", our business mainly focus on the distribution of electronic components. Line cards we deal with include Microchip, ALPS, ROHM, Xilinx, Pulse, ON, Everlight and Freescale. Main products comprise IC, Modules, Potentiometer, IC Socket, Relay, Connector. Our parts cover such applications as commercial, industrial, and automotives areas.

We are looking forward to setting up business relationship with you and hope to provide you with the best service and solution. Let us make a better world for our industry!



# Contact us

Tel: +86-755-8981 8866 Fax: +86-755-8427 6832

Email & Skype: info@chipsmall.com Web: www.chipsmall.com

Address: A1208, Overseas Decoration Building, #122 Zhenhua RD., Futian, Shenzhen, China







# Interface RF Connector with Switch, built-in interlock, DC to 3GHz

#### MS-151NB Series



#### Overview

Designed for end user applications requiring redirection of transmission from internal built-in antenna to the external antenna. Small size, lightweight and high reliability makes it ideal for use in 2.4 GHz band wireless LAN applications.

#### Features

### 1. Confirmation of complete connection

Built-in interlock feature confirms fully mated condition

with a "click" sensation.

#### 2. Non-directional connection

The connector can be mated in any position on a 360° axis and can rotate within the same when in use, allowing routing of the connected cable in any direction.

#### 3. High durability

Guaranteed 5000 insertion/removal cycles.

#### 4. Space-saving

The external dimensions of the board-mounted receptacle (5.0 mm high, 6.5 mm wide, 7.0 mm deep) makes it ideal for use in small devices.

# **5. Board placement with automatic equipment**Packaged on tape-and-reel. Also available with a vacuum pick-up cap over each switch.


#### 6. RoHS compliant


All components and materials comply with the requirements of the EU Directive 2002/95/EC.

#### Applications

GPS terminals, wireless LAN modules, notebook computers, PDA, and other high frequency equipment.

(Page 7 lists applications and antenna circuit switching examples.)











# **■**Product Specifications

Frequency range	DC to 3GHz			
Operating temperature range	-40°C to +85°C			
Power rating	4W			
		N.C	N.O	
	DC to 1 GHz	1.2	max.	
V.S.W.R.	1 GHz to 2 GHz	1.4 max.		
	2 GHz to 3 GHz	1.7	max.	
Insertion loss	DC to 1 GHz	0.2dB max.	0.3dB max.	
	1 GHz to 2 GHz	0.4dB max.	0.5dB max.	
	2 GHz to 3 GHz	0.6dB max.	1.0dB max.	
Isolation loss	DC to 1 GHz		20dB min.	
	1 GHz to 2 GHz		18dB min.	
	2 GHz to 3 GHz		12dB min.	

Item	Specification	Conditions
1. Contact resistance	50 m ohms max.	100 mA
2. Insulation resistance	1000 M ohms min.	100 V DC
3. Withstanding voltage	No flashover or insulation breakdown	100 V AC / 1 minute
4. Vibration	No electrical discontinuity of 10 μs or more	Frequency: 10 to 500 Hz, single amplitude of 0.75 mm, acceleration of 98 m/s2 for 2 hours in each of the 3 directions
5. Shock	No electrical discontinuity of 10 μs of more	Acceleration of 490 m/s², 11 ms duration, sine half-wave waveform, 3 cycles in each of the 3 axis
6. Temperature cycle	Contact resistance: 100 m ohms max. Insulation resistance: 10 M ohms min.	Temperature: $-55^{\circ}\text{C} \rightarrow +15^{\circ}\text{C}$ to $+35^{\circ}\text{C} \rightarrow +85^{\circ}\text{C} \rightarrow +15^{\circ}\text{C}$ to $+35^{\circ}\text{C}$ Time: $30 \rightarrow 5$ max. $\rightarrow 30 \rightarrow 5$ max. (Minutes) 100  cycles
7. Humidity (Steady state)	insulation resistance. To W offins filli.	96 hours at temperature of 40°C and humidity of 90%
8. Salt spray	Contact resistance: 100 m ohms max. No corrosions	5% salt water solution, 48 hours (at 35°C)
9. Insertion/Withdrawal forces	Insertion force: 1~10N Withdrawal force: 3~15N	With corresponding connector
10. Durability (insertion/ withdrawal)	Contact resistance: 100 m ohms max.	5000 cycles

### **■**Materials

#### Receptacle MS-151

Part	Material	Finish
Insulator	Polyamide (UL94V0)	
Lock mating section	Stainless steel	Nickel plating (Termination area: tin-lead plated)
Outer conductor shell	Phosphor bronze	Nickel plating (Termination area: tin-lead plated)
Contact A	Phosphor bronze	Gold plating
Contact C	Beryllium copper	Gold plating

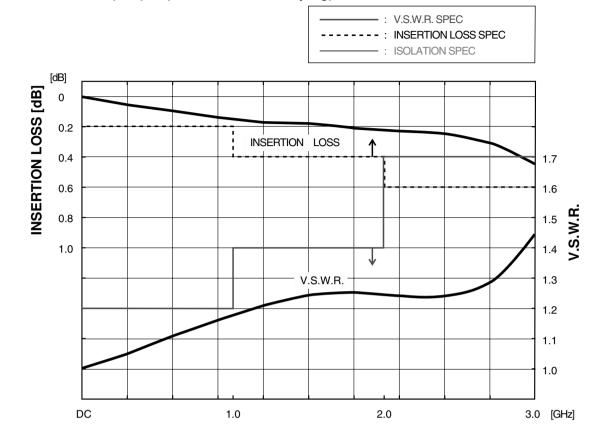
#### Plug MS-151-C(LP)

Part	Material	Finish
Cover A	PC	
Cover B	PC	
Ring	Stainless steel	Nickel plating
Outer conductor shell	Phosphor bronze	Nickel plating
Inner contact	Phosphor bronze	Gold plating
Insulator	Polyamide (UL 94-HB)	
Ferrule	Stainless steel	
Crimp metal fitting	Brass	Nickel plating
Bushing	Polyester	

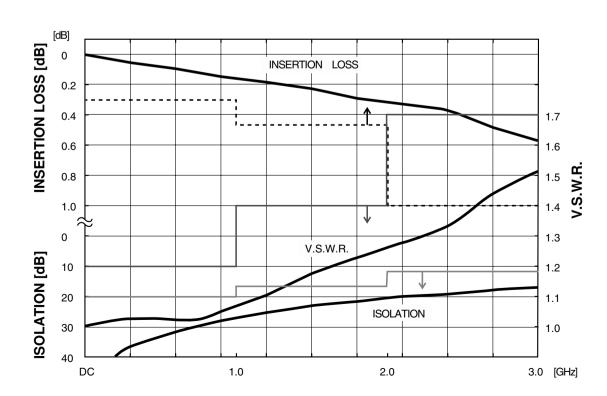
<sub>126</sub> **HS** 

## **●**Typical data

#### ●NORMALLY CLOSED(N.O) ~ (Not mated with the plug)




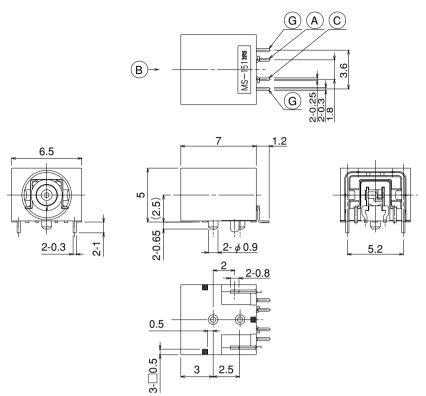
#### ●OPEN(N.O) ~ (Mated with the plug)





# **■**Receptacle



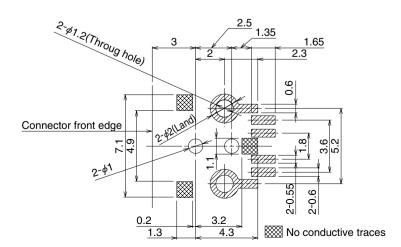


Part Number	HRS No.	Packaging	RoHS
MS-151NB	358-0215-9	1,000 pieces per reel	YES
MS-151NB(01)	358-0215-9-01	100 pieces	TES

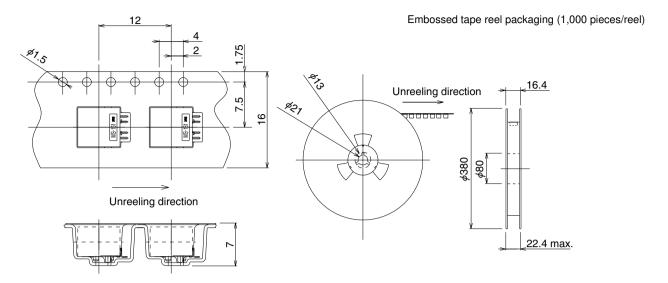
# **◆ Circuit diagram**



# **●**PCB mounting pattern

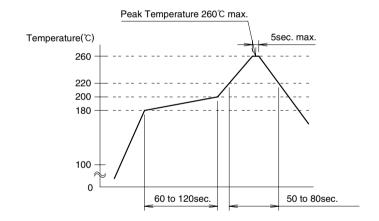


# **▶** Packaging Specifications



### **●**Recommended Temperature Profile

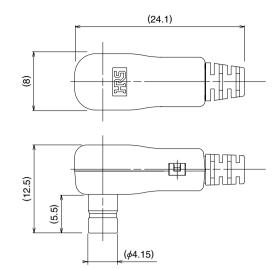
#### Using Lead-free solder paste



Maximum temperature	: 260℃
Peak temperature	: 240℃ to 255℃
Peak temperature duration	: 5 sec. Max.
200℃ min.	: 50 to 80 sec.
150℃ to 160℃	: 60 to 120sec.

# **■Plug**





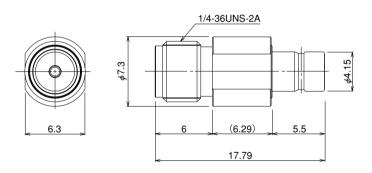
Part Number	HRS No.	Packaging	Applicable cable	RoHS
MS-151-C(LP)	358-0160-9	1	1.5DS-QEHV(TA)	YES

Termination fixture: MS-151/CF-MD, MS-151/SO-MD, MS-151/BE-MP and MS-151/CK-MP Please contact your Hirose Electric representative for information.

### **■SMA Conversion adaptors**

### ●For Receptacle: MS-151

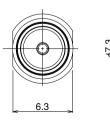


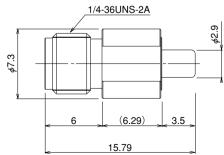


Part Number	HRS No.	Packaging	RoHS
MS151P-HRMJ	355-0089-7	1	YES

#### ●For Plug: MS-151-C(LP)







Part Number	HRS No.	Packaging	RoHS
MS151J-HRMJ	355-0088-4	1	YES