

Chipsmall Limited consists of a professional team with an average of over 10 year of expertise in the distribution of electronic components. Based in Hongkong, we have already established firm and mutual-benefit business relationships with customers from, Europe, America and south Asia, supplying obsolete and hard-to-find components to meet their specific needs.

With the principle of "Quality Parts, Customers Priority, Honest Operation, and Considerate Service", our business mainly focus on the distribution of electronic components. Line cards we deal with include Microchip, ALPS, ROHM, Xilinx, Pulse, ON, Everlight and Freescale. Main products comprise IC, Modules, Potentiometer, IC Socket, Relay, Connector. Our parts cover such applications as commercial, industrial, and automotives areas.

We are looking forward to setting up business relationship with you and hope to provide you with the best service and solution. Let us make a better world for our industry!



Contact us

Tel: +86-755-8981 8866 Fax: +86-755-8427 6832

Email & Skype: info@chipsmall.com Web: www.chipsmall.com

Address: A1208, Overseas Decoration Building, #122 Zhenhua RD., Futian, Shenzhen, China

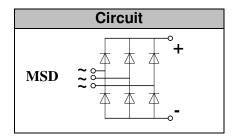












Glass Passivated Three Phase Rectifier Bridge

VRRM 800 to 1800V ID 100 Amp

Applications

- Three phase rectifiers for power suppliesRectifiers for DC motor field supplies
- · Battery charger rectifiers
- · Input rectifiers for variable frequency drives

Features

- Three phase bridge rectifierBlocking voltage: 800 to 1800V
- · Heat transfer through aluminum oxide DCB ceramic isolated metal baseplate
- · Glass passivated chip

Module Type

TYPE	VRRM	Vrsm
MSD100 - 08	800V	900V
MSD100 - 12	1200V	1300V
MSD100 - 16	1600V	1700V
MSD100 - 18	1800V	1900V

Maximum Ratings

Symbol	Conditions	Values	Units
ID	Tc=100°C	100	A
IFSM	t=10mS Tvj =45°C	920	A
i ² t	t=10mS Tvj =45°C	4200	A ² s
Visol	a.c.50Hz;r.m.s.;1min	3000	V
Tvj		-40 to 150	°C
Tstg		-40 to 125	°C
Mt	To terminals(M6)	5±15%	Nm
Ms	To heatsink(M6)	5±15%	Nm
Weight	Module	230	g

Thermal Characteristics

Symbol	Conditions	Values	Units
Rth(j-c)	Per diode	0.9	°C/W
Rth(c-s)	Module	0.03	°C/W

Electrical Characteristics

Symbol	Conditions	Values	Units
VFM	T=25°C IFM =300A	1.9	V
IRD	Tvj =25°C VRD=VRRM	≤ 0.3	mA
	Tvj =150°C VRD=VRRM	≤ 5	mA



Performance Curves

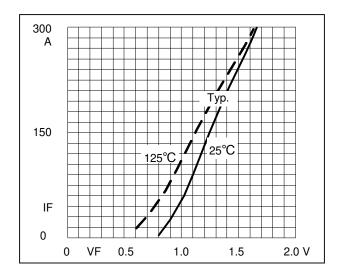


Fig1. Forward Characteristics

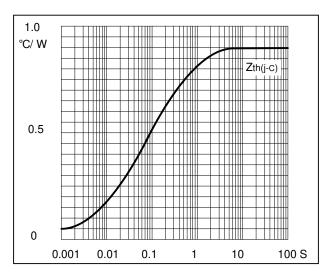


Fig3. Transient thermal impedance

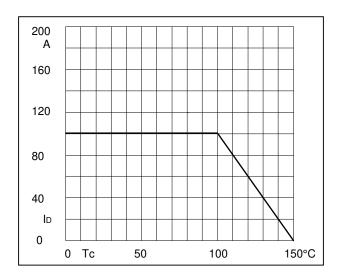


Fig5.Forward Current Derating Curve

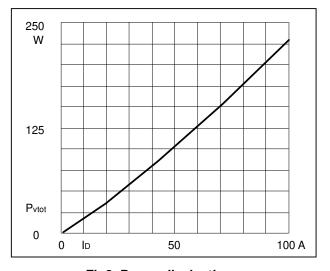


Fig2. Power dissipation

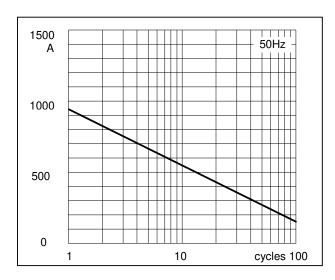


Fig4. Max Non-Repetitive Forward Surge Current



Package Outline Information

