

Chipsmall Limited consists of a professional team with an average of over 10 year of expertise in the distribution of electronic components. Based in Hongkong, we have already established firm and mutual-benefit business relationships with customers from, Europe, America and south Asia, supplying obsolete and hard-to-find components to meet their specific needs.

With the principle of "Quality Parts, Customers Priority, Honest Operation, and Considerate Service", our business mainly focus on the distribution of electronic components. Line cards we deal with include Microchip, ALPS, ROHM, Xilinx, Pulse, ON, Everlight and Freescale. Main products comprise IC, Modules, Potentiometer, IC Socket, Relay, Connector. Our parts cover such applications as commercial, industrial, and automotives areas.

We are looking forward to setting up business relationship with you and hope to provide you with the best service and solution. Let us make a better world for our industry!



Contact us

Tel: +86-755-8981 8866 Fax: +86-755-8427 6832

Email & Skype: info@chipsmall.com Web: www.chipsmall.com

Address: A1208, Overseas Decoration Building, #122 Zhenhua RD., Futian, Shenzhen, China

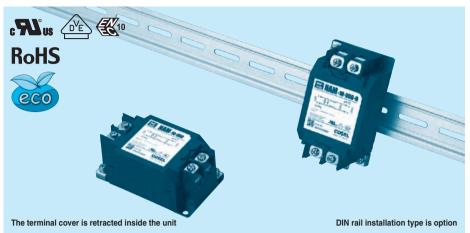






NAM -10 -000





- ①Model Name ②Rated Current ③Line to ground capacitor code:See table 1.1.

table1.1 Line to ground capacitor code

Code	Leakage Current (Input 125/250V 60Hz)	Line to ground capacitor (nominal value)		
000	5 μ A/ 10 μ A max	Not Provided		
101	12.5 μ A/ 25 μ A max	100pF		
221	25 μ A/ 50 μ A max	220pF		
331	37.5 μ A/ 75 μ A max	330pF		
471	50 μ A/100 μ A max	470pF		

- When the line to ground capacitor code is different, the attenuation characteristic is different.
- ④Options D:DIN rail installation type
 - $\boldsymbol{\ast}$ The dimensions change when the option is set. Refer to External view.

Features of NAM series

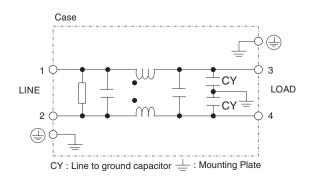
Low leakage current type

- · Single Phase 250 VAC
- · Push down type terminal block

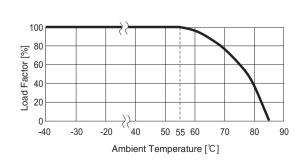
Specifications

No.	Items	NAM-04-000	NAM-06-000	NAM-10-000	NAM-16-000	NAM-20-000	NAM-30-000	
1	Rated Voltage[V]	AC 1 φ 250 / DC250						
2	Rated Current[A]	4	6	10	16	20	30	
3	3 Test Voltage (Terminal-Mounting Plate) 2,500 VAC (Cutoff Current = 20mA), 1min				room temperatur	e and humidity		
4	Isolation Resistance (Terminal-Mounting Plate)	500 VDC 100M Ω min at room temperature and humidity						
5	Leakage current 125/250V 60Hz	5μA/10μA max						
6	Voltage drop 1.0V max							
7	Safety agency approval temperatures	-25 to +85℃ (Refer to Derating Curve)						
8	Operating temperature	-40 to +85℃ (Refer to Derating Curve)						
9	Operating humidity	20 to 95%RH (Non condensing)						
10	Storage temperature/humidity	-40 to +85℃/20 to 95%RH (Non condensing)						
11	Vibration	10 to 55Hz, 19.6m/s² (2G), 3min. Period, 1hour each X, Y and Z axis						
12	Impact	196.1m/s² (20G), 11ms Once each X, Y and Z axis						
13	Safety agency approvals	UL1283, CSA C22.2 No.8 (C-UL), DIN EN60939 VDE0565 Teil3-1, ENEC (At only AC input)						
14	Case size (without projection) /Weight	53 X 41 X 92 mm [2.09 X 1.61 X 3.62 inches] (W X H X D) /300g max (Option : -D refer to external view)						

Circuit Diagram



Derating Curve

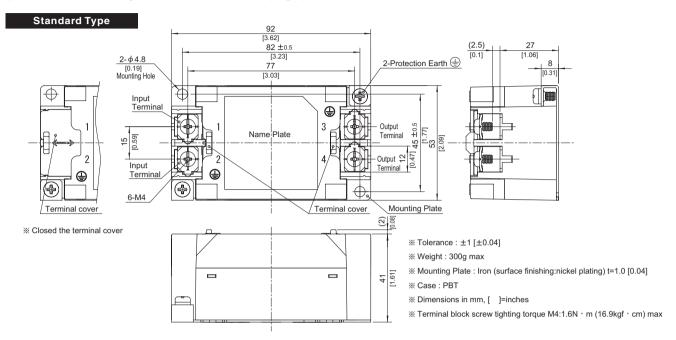


NAH,NAC,NAM,NAP series

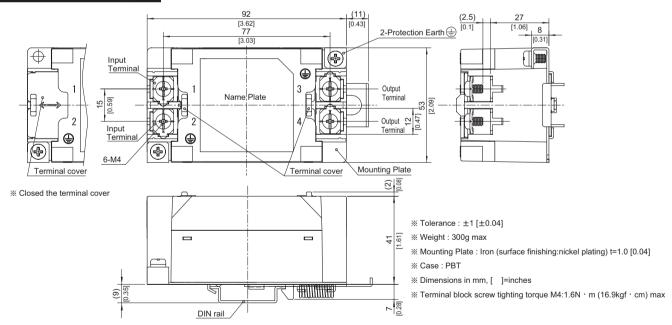
External view

As this product is adopted push-down type terminal block, this appearance is as follows.

- 1)The terminal cover is retracted inside the unit.
- 2)The screws for connecting the terminals are held in the up right position.



DIN rail installation Type



■Note when installing the EMI/EMC Filter on a DIN rail.

When the EMI/EMC Filter is grounded through the DIN rail, the proper noise attenuation may not be achieved.

Be sure to connect the protection earth (PE) of the EMI/EMC Filter body to the earth.

It can connect the ground to either one only.

