imall

Chipsmall Limited consists of a professional team with an average of over 10 year of expertise in the distribution of electronic components. Based in Hongkong, we have already established firm and mutual-benefit business relationships with customers from, Europe, America and south Asia, supplying obsolete and hard-to-find components to meet their specific needs.

With the principle of "Quality Parts, Customers Priority, Honest Operation, and Considerate Service", our business mainly focus on the distribution of electronic components. Line cards we deal with include Microchip, ALPS, ROHM, Xilinx, Pulse, ON, Everlight and Freescale. Main products comprise IC, Modules, Potentiometer, IC Socket, Relay, Connector. Our parts cover such applications as commercial, industrial, and automotives areas.

We are looking forward to setting up business relationship with you and hope to provide you with the best service and solution. Let us make a better world for our industry!



Contact us

Tel: +86-755-8981 8866 Fax: +86-755-8427 6832 Email & Skype: info@chipsmall.com Web: www.chipsmall.com Address: A1208, Overseas Decoration Building, #122 Zhenhua RD., Futian, Shenzhen, China



CEL NEC'S NPN SILICON TRANSISTOR NE685M33

FEATURES

LOW NOISE: NF = 1.5 dB TYP. @ Vce = 3 V, Ic = 3 mA, f = 2 GHz

- INSERTION POWER GAIN: $|S_{21e}|^2 = 11 \text{ dB TYP. } @ \text{ V}_{CE} = 3 \text{ V}, \text{ Ic} = 10 \text{ mA}, \text{ f} = 2 \text{ GHz}$
- · 3-PIN SUPER LEAD-LESS MINIMOLD (M33) PACKAGE

ORDERING INFORMATION

PART NUMBER	QUANTITY	SUPPLYING FORM
NE685M33-A	50 pcs (Non reel)	8 mm wide embossed taping
NE685M33-T3-A	10 kpcs/reel	Pin 2 (Base) face the perforation side of the tape

Remark To order evaluation samples, contact your nearby sales office.

The unit sample quantity is 50 pcs.

ABSOLUTE MAXIMUM RATINGS (TA=+25°C)

PARAMETER	SYMBOL	RATINGS	UNIT
Collector to Base Voltage	Vсво	9.0	V
Collector to Emitter Voltage	VCEO	6.0	V
Emitter to Base Voltage	Vebo	2.0	V
Collector Current	lc	30	mA
Total Power Dissipation	Ptot Note	130	mW
Junction Temperature	Tj	150	°C
Storage Temperature	Tstg	–65 to +150	°C

Note Mounted on 1.08 $\text{cm}^2 \times 1.0 \text{ mm}$ (t) glass epoxy PCB

Caution Observe precautions when handling because these devices are sensitive to electrostatic discharge.

California Eastern Laboratories

ELECTRICAL CHARACTERISTICS (TA=+25°C)

PARAMETER	SYMBOL	TEST CONDITIONS	MIN.	TYP.	MAX.	UNIT
DC Characteristics						
Collector Cut-off Current	Ісво	Vсв = 5 V, I∈ = 0 mA	-	_	100	nA
Emitter Cut-off Current	Іево	Vев = 1 V, Ic = 0 mA	-	_	100	nA
DC Current Gain	hFE Note 1	Vce = 3 V, Ic = 10 mA	75	110	150	-
RF Characteristics						
Gain Bandwidth Product	f⊤	Vce = 3 V, lc = 10 mA, f = 2 GHz	10	12	-	GHz
Insertion Power Gain	IS21el ²	Vce = 3 V, Ic = 10 mA, f = 2 GHz	7	11	_	dB
Noise Figure	NF	$V_{CE} = 3 V$, $I_C = 3 mA$, $f = 2 GHz$, $Z_S = Z_{opt}$	-	1.5	2.5	dB
Reverse Transfer Capacitance	Cre Note 2	Vсв = 3 V, Iс = 0 mA, f = 1 MHz	-	0.4	0.7	pF

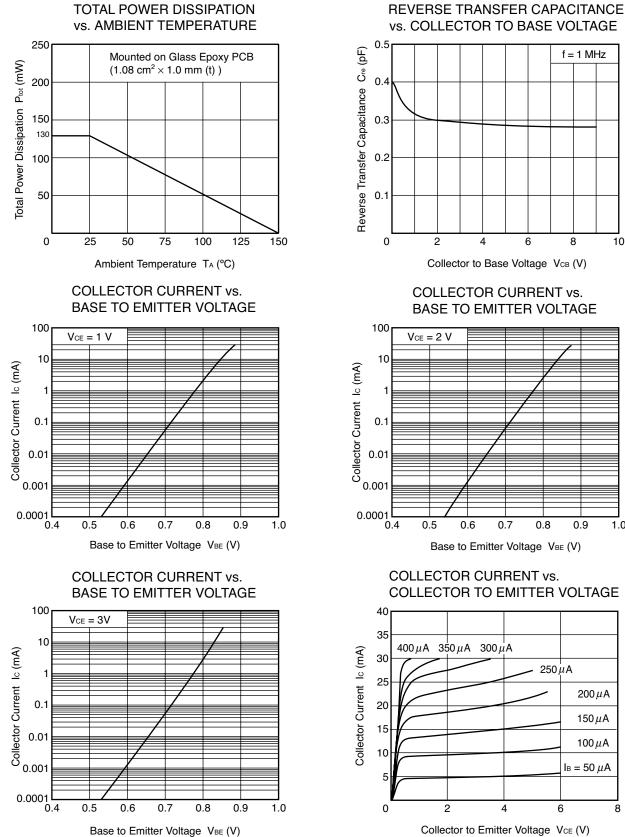
Notes 1. Pulse measurement: PW \leq 350 μ s, Duty Cycle \leq 2%

2. Collector to base capacitance when the emitter grounded

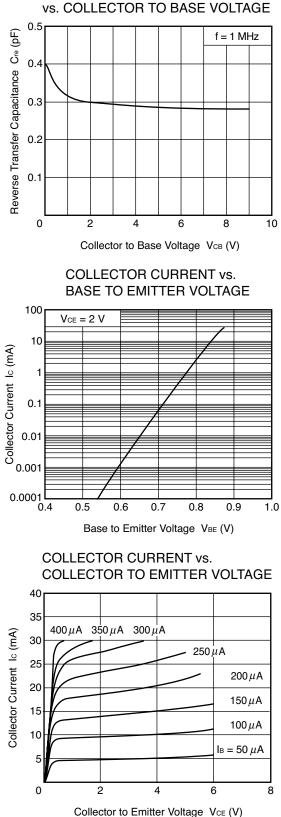
hFE CLASSIFICATION

RANK	FB		
Marking	Y2		
hfe Value	75 to 150		

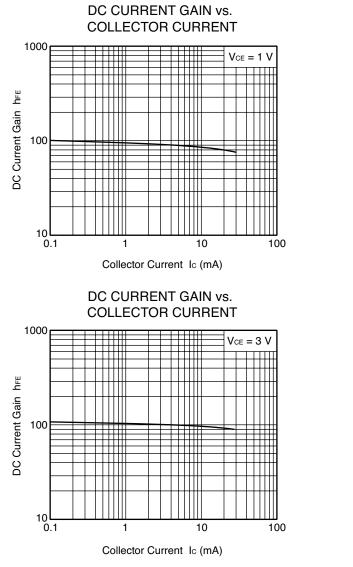




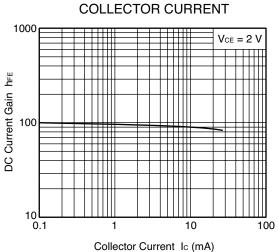
Remark The graphs indicate nominal characteristics.



TYPICAL CHARACTERISTICS (TA = +25°C, unless otherwise specified)



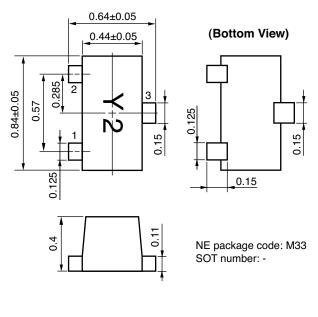
Remark The graphs indicate nominal characteristics.



DC CURRENT GAIN vs.

PACKAGE DIMENSIONS

3-PIN SUPER LEAD-LESS MINIMOLD (M33) (UNIT: mm)



PIN CONNECTIONS

- 1. Emitter
- 2. Base
- 3. Collector

Life Support Applications

These NEC products are not intended for use in life support devices, appliances, or systems where the malfunction of these products can reasonably be expected to result in personal injury. The customers of CEL using or selling these products for use in such applications do so at their own risk and agree to fully indemnify CEL for all damages resulting from such improper use or sale.

California Eastern Laboratories, Your source for NEC RF, Microwave, Optoelectronic, and Fiber Optic Semiconductor Devices. 4590 Patrick Henry Drive • Santa Clara, CA 95054-1817 • (408) 988-3500 • FAX (408) 988-0279 • www.cel.com DATA SUBJECT TO CHANGE WITHOUT NOTICE

06/22/2004



Subject: Compliance with EU Directives

CEL certifies, to its knowledge, that semiconductor and laser products detailed below are compliant with the requirements of European Union (EU) Directive 2002/95/EC Restriction on Use of Hazardous Substances in electrical and electronic equipment (RoHS) and the requirements of EU Directive 2003/11/EC Restriction on Penta and Octa BDE.

CEL Pb-free products have the same base part number with a suffix added. The suffix –A indicates that the device is Pb-free. The –AZ suffix is used to designate devices containing Pb which are exempted from the requirement of RoHS directive (*). In all cases the devices have Pb-free terminals. All devices with these suffixes meet the requirements of the RoHS directive.

This status is based on CEL's understanding of the EU Directives and knowledge of the materials that go into its products as of the date of disclosure of this information.

Restricted Substance per RoHS	Concentration Limit per RoHS (values are not yet fixed)	Concentration contained in CEL devices		
Lead (Pb)	< 1000 PPM	-A Not Detected	-AZ (*)	
Mercury	< 1000 PPM	Not Detected		
Cadmium	< 100 PPM	Not Detected		
Hexavalent Chromium	< 1000 PPM	Not Detected		
РВВ	< 1000 PPM	Not Detected		
PBDE	< 1000 PPM	Not Detected		

If you should have any additional questions regarding our devices and compliance to environmental standards, please do not hesitate to contact your local representative.

In no event shall CEL's liability arising out of such information exceed the total purchase price of the CEL part(s) at issue sold by CEL to customer on an annual basis.

See CEL Terms and Conditions for additional clarification of warranties and liability.

Important Information and Disclaimer: Information provided by CEL on its website or in other communications concerting the substance content of its products represents knowledge and belief as of the date that it is provided. CEL bases its knowledge and belief on information provided by third parties and makes no representation or warranty as to the accuracy of such information. Efforts are underway to better integrate information from third parties. CEL has taken and continues to take reasonable steps to provide representative and accurate information but may not have conducted destructive testing or chemical analysis on incoming materials and chemicals. CEL and CEL suppliers consider certain information to be proprietary, and thus CAS numbers and other limited information may not be available for release.