

Chipsmall Limited consists of a professional team with an average of over 10 year of expertise in the distribution of electronic components. Based in Hongkong, we have already established firm and mutual-benefit business relationships with customers from, Europe, America and south Asia, supplying obsolete and hard-to-find components to meet their specific needs.

With the principle of "Quality Parts, Customers Priority, Honest Operation, and Considerate Service", our business mainly focus on the distribution of electronic components. Line cards we deal with include Microchip, ALPS, ROHM, Xilinx, Pulse, ON, Everlight and Freescale. Main products comprise IC, Modules, Potentiometer, IC Socket, Relay, Connector. Our parts cover such applications as commercial, industrial, and automotives areas.

We are looking forward to setting up business relationship with you and hope to provide you with the best service and solution. Let us make a better world for our industry!



# Contact us

Tel: +86-755-8981 8866 Fax: +86-755-8427 6832

Email & Skype: info@chipsmall.com Web: www.chipsmall.com

Address: A1208, Overseas Decoration Building, #122 Zhenhua RD., Futian, Shenzhen, China









**date** 06/26/2018

page 1 of 7

SERIES: NEMA23-AMT112S | DESCRIPTION: STEPPER SERVO MOTOR

#### **FEATURES**

- CUI AMT112S encoder + LIN Engineering stepper motor
- stepper motor with encoder for closed-loop mode when paired with a controller
- small, compact NEMA 23 frame size
- up to 270 oz-in (1.90 N-m) holding torque
- patented capacitive encoder ASIC technology
- incremental resolutions up to 4096 PPR
- resolutions programmable with AMT Viewpoint™ PC software
- digitally set zero position







MODEL	step angle	current/ phase	resistance/ phase	inductance /phase	max holding torque	max optimal speed	body length
	(°)	(A)	$ ext{typ} \ (\Omega \pm 10\%)$	<b>typ</b> (mH±20%)	(oz-in)	(RPS)	max (inch)
NEMA23-17-15SD-AMT112S	1.8	2.10	1.2	2.18	85.0	13	1.74
NEMA23-17-15PD-AMT112S	1.8	4.20	0.3	0.39	85.0	24	1.74
NEMA23-17-01SD-AMT112S	1.8	1.40	2.8	4.1	85.0	6	1.74
NEMA23-17-01PD-AMT112S	1.8	2.80	0.7	1.15	85.0	11	1.74
NEMA23-22-02SD-AMT112S	1.8	2.10	1.8	4.8	170.0	3	2.22
NEMA23-22-02PD-AMT112S	1.8	4.20	0.5	1.2	170.0	9	2.22
NEMA23-31-01SD-AMT112S	1.8	1.40	4.5	12.76	270.0	2	3.1
NEMA23-31-01PD-AMT112S	1.8	2.80	1.1	3.82	270.0	5	3.1

## **AMT112S ENCODER ELECTRICAL**

parameter	conditions/description	min	typ	max	units
power supply	VDD	4.5	5	5.5	V
start up time			200		ms
current consumption	with unloaded output		16		mA
output high level		VDD-0.1			V
output low level				0.1	V
output current (per channel)				15	mA
rise/fall time			8		ns

### **INCREMENTAL CHARACTERISTICS**

parameter	conditions/description	min	typ	max	units
channels	CMOS Voltage: A, B, Z				
waveform	CMOS voltage square wave				
phase difference	A leads B for CCW rotation (viewed from front)				
quadrature resolutions <sup>1</sup>	48, 96, 100, 125, 192, 200, 250, 256, 360, 384, 400, 50 512, 768, 800, 1000, 1024, 1600, 2000, 2048, 2500, 409				PPR
index <sup>2</sup>	one pulse per 360 degree rotation				
accuracy			0.2		degrees
quadrature duty cycle			50		%

- Resolution programmed with AMT Viewpoint™ PC software. Default resolution set to 400 PPR.
  Zero position alignment set with AMT One Touch Zero™ module, AMT Viewpoint™ PC software, or serial commands

### **MECHANICAL**

parameter	conditions/description	min	typ	max	units
weight			15.7		g
rotational speed (at each resolution)	48, 96, 100, 125, 192, 200, 250, 256, 384, 400, 500, 512, 800, 1000, 1024, 2048			8000	RPM
	360, 768, 1600, 2000, 4096			4000	RPM
	2500			2500	RPM

### **ENCODER WAVEFORMS**

Figure 1

Quadrature signals with index showing counter-clockwise rotation S S S S

The following parameters are defined by the resolution selected for each encoder, where R = resolution.

Parameter	Description	Expression	Units
Т	period	360/R	mechanical degrees
Р	pulse width	T/2	mechanical degrees
I	index width	P/2	mechanical degrees
S	A/B state width	P/2	mechanical degrees

## **STEPPER MOTOR SPECIFICATIONS**

parameter	conditions/description min	typ	max	units
motor frame size	NEMA Size 23			
step angle		1.8		0
rated current/phase	see page 1 for details			
rated voltage		24-80		Vdc
resistance/phase	see page 1 for details			
inductance/phase	see page 1 for details			
connection type	bipolar			
rotor inertia	NEMA23-22-02SD-AMT112S, NEMA23-22-02PD-AMT112S NEMA23-31-01SD-AMT112S NEMA23-31-01PD-AMT112S all other models	1.5 2.60 3.60 0.70		oz-in² oz-in² oz-in² oz-in²
max holding torque	see page 1 for details			
bearing type	ABEC3			
front shaft OD		6.35		mm
front shaft length		0.81		inch
max optimal speed	see page 1 for details			
max axial load			15	lb
radial play	at 1 lb load		0.001	inch
end play	at 2 lbs load		0.003	inch
shaft run out		0.002		inch TIR
dielectric strength		500		V
EMI/EMC	EN 55014-1:2007			

## **SWITCHING SEQUENCE**

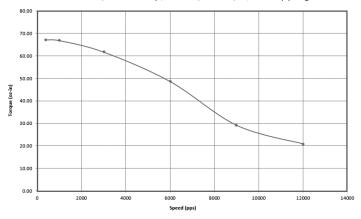
SWITCHING SEQUENCE						
CCW	STEP	Α	Α	В	В	
	1	+	-	+	-	
	2	+	-	-	+	
	3	-	+	-	+	
	4	-	+	+	-	
*	1	+	-	+	-	
N	Motor Rotation Viewed from Front Shaft End					

## **ENVIRONMENTAL**

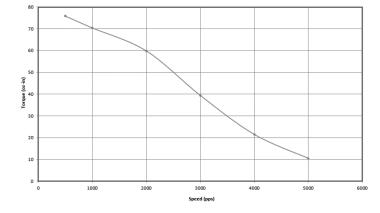
parameter	conditions/description	min	typ	max	units
operating temperature		-20		50	°C
storage temperature		-20		100	°C
humidity	non-condensing			85	%
vibration	10~500 Hz, 5 minute sweep, 2 hours on each XYZ			5	G
shock	3 pulses, 6 ms, 3 on each XYZ			200	G
RoHS	yes				

## **TORQUE CURVES**

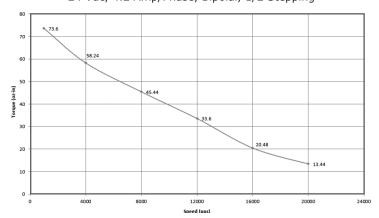
CUI P/N NEMA23-17-15SD-AMT112S Lin Engineering P/N WO-5718X-15S (1.8 Step Motor) 24 Vdc, 2.10 Amp/Phase, R356, 1/2 Stepping



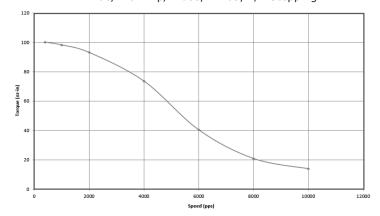
CUI P/N NEMA23-17-01SD-AMT112S Lin Engineering P/N WO-5718X-01S (1.8 Step Motor) 24 Vdc, 1.4 Amp/Phase, Bipolar, 1/2 Stepping



#### CUI P/N NEMA23-17-15PD-AMT112S Lin Engineering P/N WO-5718X-15P (1.8 Step Motor) 24 Vdc, 4.2 Amp/Phase, Bipolar, 1/2 Stepping

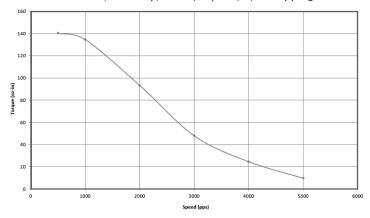


CUI P/N NEMA23-17-01PD-AMT112S Lin Engineering P/N WO-5718X-01P (1.8 Step Motor) 24 Vdc, 2.8 Amp/Phase, IB463, 1/2 Stepping

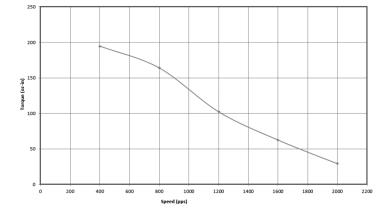


## **TORQUE CURVES (CONTINUED)**

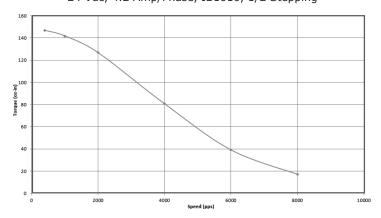
CUI P/N NEMA23-22-02SD-AMT112S Lin Engineering P/N WO-5718M-02S (1.8 Step Motor) 24 Vdc, 2.1 Amp/Phase, Bipolar, 1/2 Stepping



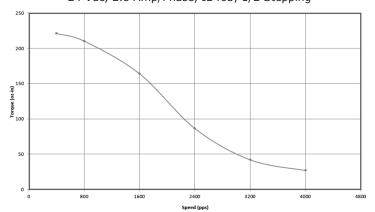
NEMA23-31-01SD-AMT112S Lin Engineering P/N WO-5718L-01S (1.8 Step Motor) 24 Vdc, 1.4 Amp/Phase, Bipolar, 1/2 Stepping



CUI P/N NEMA23-22-02PD-AMT112S Lin Engineering P/N WO-5718M-02P (1.8 Step Motor) 24 Vdc, 4.2 Amp/Phase, IB1010, 1/2 Stepping

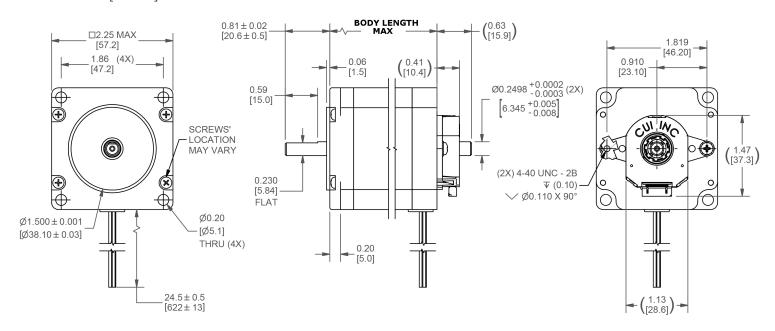


CUI P/N NEMA23-31-01PD-AMT112S Lin Engineering P/N WO-5718L-01P (1.8 Step Motor) 24 Vdc, 2.8 Amp/Phase, IB463, 1/2 Stepping




#### **MECHANICAL DRAWING**

units: inch [mm] tolerance: X.XX ±0.01 [±0.25] X.XXX ±0.005 [±0.13] X.XXXX ±0.0005 [±0.013]



MOTOR WIRE CONNECTIONS				
Color Function				
red	Α			
blue	Ā			
green	В			
black B				
22 AWG, PVC				

MODEL NO.	BODY LENGTH (inch)	WEIGHT (lb)
NEMA23-17-15SD-AMT112S	1.74	1.05
NEMA23-17-15PD-AMT112S	1.74	1.05
NEMA23-17-01SD-AMT112S	1.74	1.05
NEMA23-17-01PD-AMT112S	1.74	1.05
NEMA23-22-02SD-AMT112S	2.22	1.50
NEMA23-22-02PD-AMT112S	2.22	1.50
NEMA23-31-01SD-AMT112S	3.10	2.35
NEMA23-31-01PD-AMT112S	3.10	2.35



- FNGOD	ED COMMECTIONS
ENCOD	ER CONNECTIONS
#	Function
1	TX_ENC+
2	RX_ENC+
3	N/A
4	GND
5	N/A
6	+5 V
7	N/A
8	B+
9	N/A
10	A+
11	N/A
12	Z+
13	N/A
14	MCLRB
15	N/A
16	N/A
17	N/A

#### **REVISION HISTORY**

rev.	description	date
1.0	initial release	06/26/2018

The revision history provided is for informational purposes only and is believed to be accurate.



**Headquarters** 20050 SW 112th Ave. Tualatin, OR 97062 **800.275.4899** 

Fax 503.612.2383 **cui**.com techsupport@cui.com

CUI offers a one (1) year limited warranty. Complete warranty information is listed on our website.

CUI reserves the right to make changes to the product at any time without notice. Information provided by CUI is believed to be accurate and reliable. However, no responsibility is assumed by CUI for its use, nor for any infringements of patents or other rights of third parties which may result from its use.